2017 OREGON STATE BASEBALL TABLE OF CONTENTS

Table Of Contents

Oregon State Baseball 2017 Super Regional Guide

- Page Topic
 - 2 Oregon State Information
 - 2 Oregon State NCAA Super Regional Notes
 - 3 Oregon State Roster

<u>The Team</u>

- Page Topic
 - 4 Head Coach Pat Casey
 - 6 Associate Head Coach Pat Bailey
 - 7 Assistant Coach Andy Jenkins
 - 8 Assistant Coach Nate Yeskie
 - 9 Coaching Staff
 - 10 Player Bios
 - 25 Career Statistics

2017 Season

- Page Topic
 - 28 Overall Statistics
 - 29 Pac-12 Only Statistics
 - 30 Non-Conference Statistics
 - 31 Game-By-Game Results
- 32 At A Glance/Home Run Breakdown/Beavers In The Rankings
- 33 2017 Honors
- 34 Offensive Breakdown
- 35 Pitching Breakdown
- 36 Pitchers Appearances
- 38 Lineup By Order
- 39 Lineup By Position
- 40 Superlatives/The Last Time
- 41 Home Statistics
- 42 Road Statistics
- 43 Neutral-Site Statistics
- 44 February Statistics
- 45 March Statistics
- 46 April Statistics
- 47 May Statistics
- 48 June/Postseason Statistics
- 49 Box Scores

Oregon State Postseason History

- Page Topic
 - 63 2013 Trip To Omaha
 - 65 2007 Trip To Omaha
 - 67 2006 Trip To Omaha
 - 69 2005 Trip To Omaha
 - 71 1952 Trip To Omaha
 - 72 Postseason Review
 - 73 All-Time OSU Postseason Results
 - 75 Postseason Honors
 - 76 Oregon State Postseason Superlatives

Covering The Beavers

The Oregon State Athletics Communications office appreciates your interest in the 2017 Oregon State baseball team. Please contact Assistant Director for Athletic Communications Hank Hager for any media needs concerning the Oregon State baseball team. He can be reached by email at hank.hager@oregonstate.edu or by calling the Oregon State at (541) 737-7472.

The following is a set of guidelines for covering the club during the postseason.

Postseason Guide

Please note that this postseason guide is being furnished for members of the media to provide information regarding the Oregon State baseball team and the postseason. Copies of the guide will be made available on osubeavers.com in addition to printed copies at the game site.

Game Notes

A set of Oregon State game notes will be made available to members of the media prior to each game. To be included on the Oregon State baseball e-mail list in order to receive the notes prior to the game, please contact Hank Hager. Notes will also be posted on the home of Oregon State Athletics, osubeavers.com.

Interviews

All coach and student-athlete interviews must be arranged through Hank Hager. On gamedays, head coach Pat Casey, his assistants and members of the team will be available shortly after the game's conclusion per the host site's regulations. Please note that during the postseason, interviews at the field prior to the game will not be permitted, with exception. Note that interview requests are not guaranteed due to player and team schedules. Please request any non post-game interviews at least 24 hours in advance.

DO NOT contact any players without the consent of Hank Hager. Player numbers will not be furnished to members of the media or general public.

Internet

The online home of Oregon State Athletics, osubeavers.com, is the place to go for all Oregon State baseball information, including a team roster and bios, schedule, live stats links, updated game notes and statistics.

Athletic Communications Information

	(541) 737-3072
Fax	
Web site	www.osubeavers.com
Mailing Address	209 Gill Coliseum
	Corvallis, OR 97331
Hager Cell	(541) 230-0611
Hager Office	(541) 737-7472
E-Mailha	ink.hager@oregonstate.edu

NCAA Super Regional Guide Credits

The 2017 Oregon State University NCAA Super Regional Guide was designed, written, and produced by Hank Hager of the Oregon State Athletic Communications Office. Photo credits include Karl Maasdam, Scobel Wiggins, Dave Nishitani, Rich Heins and MLB and MiLB clubs.

Oregon State Facts

orogon otatora	
Location	Corvallis, Oregon
Enrollment	30,354
Founded	1868
President	Dr. Edward Ray
VP/Athletic Director	Scott Barnes
Colors	Orange and Black
Nickname	Beavers
Affiliation	NCAA Division I
Conference	Pac-12
University website	www.oregonstate.edu
Athletics website	www.osubeavers.com

Baseball

Head coach	Pat Casey	(23rd year)
Record at OSU	841-444-5	5 (23 years)
OSU winning p	ercentage	.654
Career record	1,012-558-6	6 (30 years)
Career winning	percentage	.644
Associate HC	Pat Bailey	' (10th year)
Assistant Coaches	Andy Jenkin	s (6th year)
	Nate Yeski	e (9th year)
Director of operati	ons Ro	n Northcutt
Northcutt offic	e phone(541) 737-0598
Athletic Trainer	Jerem	y Ainsworth
Strength & Conditio	n Coach Chr	is Anderson

2017 Season

2017 overall record	52-4
Home record	29-1
Road record	15-2
Neutral record	8-1
2017 Pac-12 record	27-3 (1st place)

2017 Season

Lettermen returni	ng/lost	18/16	
Position player	S	10/8	
Pitchers		8/8	
Starters returning	/lost	6/3	
All-conference ret	urning/lost	3/1	
All-Americans retu	ırning/lost	1/0	
First varsity seaso	1907		
All-time record 2,273-1,451-16 (.610			

Goss Stadium At Coleman Field

Ballpark Goss Stadium at Coleman Field				
Opened (capacity)	1907 (3,248)			
Left field	330 ft. (14-ft. fence)			
Left-centerfield	365 ft. (8-ft. fence)			
Center field	400 ft. (8-ft. fence)			
Right-centerfield	365 ft. (8-ft. fence)			
Right field	330 ft. (8-ft. fence)			
Press box phone	(541) 737-7475			

Radio

Radio	Beaver Sports Network
Online radio	Tuneln
	OSUBeavers.com
Primary Play-By-Pla	ay Mike Parker

<u>Beavers In The Postseason</u>

Oregon State has advanced to its sixth-ever NCAA Super Regional and will meet Vanderbilt, which won the Clemson Regional as the No. 2 seed. The Beavers are hosting their fifth Super Regional, and have won their previous four. All-time, Oregon State is 4-1 in NCAA Super Regionals.

Postseason History

Oregon State is in the midst of its 17th visit to the postseason since the program's first season in 1907. The Beavers carry a 54-33 (.621) postseason record into the Corvallis Super Regional, with the current head coach, Pat Casey, claiming 49 of those victories. Oregon State is 8-4 all-time in NCAA Super Regional games - all 12 have been played under Casey. OSU won Super Regional series against USC in 2005, Stanford in 2006, Michigan in 2007 and Kansas State in 2013. The lone Supers loss came in 2011 at Vanderbilt.

2011 Rematch

The Beavers and Commodores will be meeting in an NCAA Super Regional for the second time in six seasons. Vanderbilt advanced to the 2011 College World Series by winning both games between the two in Nashville that year. Vanderbilt owns the all-time series between the teams, 3-0, after also winning in Tempe, Ariz., in 2008.

Pac-12 Champions

Oregon State won the 2017 Pac-12 Championship, and in a big way. The Beavers set a conference record with 27 victories in league play, surpassing 1981 Arizona State's record of 26. Oregon State won all 10 of its conference series, sweeping seven. Entering 2018, the Beavers will have won 12 consecutive Pac-12 series dating back to 2016.

<u>At Home</u>

Oregon State dominated at home this season, ending the regular season as just one of two teams nationally with only one loss. Now at 29-1, the Beavers' lone loss was a 7-5 extra-innings decision to USC. Oregon State is batting .301 at Goss this season, while holding opponents to a .187 clip. The OSU staff has an earned run average of 1.85.

In Front Of Beaver Nation

Speaking of being dominant at home, the Beavers posted that 29-1 mark in front of a record season at Goss Stadium. Oregon State has totaled 93,619 in attendance, a new mark for a single season. The Beavers are averaging 3,228 fans per home date - 29 total, with a one-ticket doubleheader totaling 30 games. OSU enters the super regional having sold out 17 consecutive games.

That Staff

The Oregon State pitching staff has posted record numbers this season. The Beavers lead the nation with a miniscule 1.78 earned run average and 14 shutouts. Oregon State has held opponents two runs or less in 37 of the team's 56 games (66 percent). Naturally, OSU is 37-0 when that happens.

<u>Casey To 1,000</u>

Oregon State's Pat Casey became the 16th active Division-I head coach to reach 1,000 wins at four-year programs. He and the Beavers defeated Oregon, 5-4, on May 12 to not only send Casey to the historic win, but also to the team's third Pac-12 title in the last five seasons.

<u>Streaks</u>

The Beavers carry a 19-game win streak into the opening game of the Corvallis Super Regional. It is the longest active streak in the country, and tied for third overall. Oregon State, of course, holds the longest streak of the season, at 23 games, which was one shy of tying the Pac-12 Conference's record.

And Academics, Too

Oregon State had a school-record 16 players named to the Pac-12 All-Academic Team, including Jack Anderson, Max Engelbrekt and Jake Thompson, who were named First Team. Thompson went on to become the school's sixth Academic All-American when he was named a First Teamer on June 2.

All-Americans

As of this release, OSU has already seen three players named All-American: Luke Heimlich and Jake Thompson (First Team) by Collegiate Baseball, joined by Nick Madrigal (Third).

2017 Oregon State Roster

Coaches And Support Staff

5	Pat Casey	Head Coach (23rd year)
27	Pat Bailey	Associate Head Coach (10th year)
8	Andy Jenkins	Assistant Coach (6th year)
21	Nate Yeskie	Assistant Coach (9th year)
43	Kavin Keyes	Undergraduate Assistant Coach (1st year)
36	Ryan Ortiz	Undergraduate Assistant Coach (1st year)
45	Andy Peterson	Undergraduate Assistant Coach (2nd year)
	Ron Northcutt	Director of Operations
	Tyler Graham	Director of Player Development
	Jake Rodriguez	Assistant Coordinator of Camps

Chris Anderson	Strength & Conditioning Coach
Jeremy Ainsworth	Athletic Trainer
Morgan Pearson	Administrative Assistant
Max Anderson	Student Manager
Robbie Backus	Student Manager
Eric Benedetti	Student Manager
Jared Carr	Student Manager
Randy Le	Student Manager
Eric McLaughlin	Student Manager
Zach Padilla	Student Manager
Mitch Rose	Student Manager

No.	Pitchers	Pos.	B/T	Yr.	Ht.	Wt.	Birthdate	Hometown (Previous School)
31	Britton, Jordan	LHP	L/L	So.	6'3"	204	10/8/96	Caldwell, Idaho (Caldwell)
18	Church, Scotland	RHP	R/R	Sr.	5'9"	190	3/14/95	Lubbock, Texas (Lubbock Cooper/Weatherford CC)
19	Donovan, Dakota	RHP	R/R	Fr.	6'6"	219	6/25/97	Washington, Utah (Pine View)
37	Eisert, Brandon	LHP	L/L	Fr.	6'0"	180	1/18/98	Beaverton, Ore. (Aloha)
34	Engelbrekt, Max	LHP	L/L	RSr.	6'3"	204	9/30/93	Seattle, Wash. (Bishop Blanchet)
26	Fehmel, Bryce	RHP	R/R	So.	6'1"	195	12/16/96	Agoura Hills, Calif. (Agoura Hills)
22	Gambrell, Grant	RHP	L/R	Fr.	6'4"	220	11/21/97	Clovis, Calif. (Buchanan)
15	Heimlich, Luke	LHP	L/L	Jr.	6'1"	197	2/3/96	Puyallup, Wash. (Puyallup)
23	Hickey, Mitch	RHP	R/R	Jr.	6'0"	184	11/11/95	Morgan Hill, Calif. (Live Oak)
20	Martinek, Christian	LHP	L/L	RSo.	6'4"	234	11/4/95	Beaverton, Ore. (Jesuit)
38	Mulholland, Jake	LHP	L/L	Fr.	6'2"	190	3/4/97	Snohomish, Wash. (Snohomish)
40	Paul, Tommy	RHP	R/R	So.	6'6"	206	6/10/97	Sherwood, Ore. (Sherwood)
25	Rasmussen, Drew	RHP	R/R	RSo.	6'2"	225	7/27/95	Spokane, Wash. (Mt. Spokane)
44	Thompson, Jake	RHP	R/R	RJr.	6'2"	201	9/22/94	Florence, Ore. (Siuslaw)
12	Tweedt, Sam	RHP	R/R	RSo.	6'3"	216	10/23/95	Salem, Ore. (South Salem)
32	Verburg, Mitchell	RHP	R/R	Fr.	6'2"	186	1/28/98	Lake Oswego, Ore. (Lake Oswego)
No.	Catchers	Pos.	B/T	Yr.	Ht.	Wt.	Birthdate	Hometown (Previous School)
35	Rutschman, Adley	C/IF	S/R	Fr.	6'2"	208	2/6/98	Sherwood, Ore. (Sherwood)
16	Taylor, Zak	C/IF	R/R	So.	6'2"	204	9/6/96	Sherwood, Ore. (Sherwood)
28	Zalesky, Zack	C/IF	L/R	Fr.	5'9"	189	5/8/98	Corvallis, Ore. (Corvallis)
No.	Infielders	Pos.	B/T	Yr.	Ht.	Wt.	Birthdate	Hometown (Previous School)
30	Armstrong, Andy	IF	R/R	Fr.	5'9"	168	5/9/97	Salem, Ore. (West Salem)
17	Atwood, Andy	IF/OF	R/R	So.	6'1"	170	11/15/96	Everett, Wash. (O'Dea)
1	Donahue, Christian	IF/OF	L/R	Jr.	5'7"	167	5/4/95	Mililani, Hawai'i (Iolani School)
2	Grenier, Cadyn	IF	R/R	So.	5'10"	185	10/31/96	Henderson, Nev. (Bishop Gorman)
10	Gretler, Michael	IF/C	R/R	Jr.	6'2"	175	1/1/96	Bonney Lake, Wash. (Bonney Lake)

10	016161, 101611461	11/0	11/11	01.	02	1/0	1/1/00	
24	Harrison, KJ	IF/C	R/R	Jr.	6'0"	209	8/11/96	Kailua, Hawai'i (Punahou)
З	Madrigal, Nick	IF	R/R	So.	5'7"	161	3/5/97	Elk Grove, Calif. (Elk Grove)
7	Malone, Tyler	IF	L/R	Fr.	5'10"	183	11/4/97	Roseville, Calif. (Woodcreek)
13	Mendazona, George	IF	L/R	Fr.	5'11"	176	8/31/97	Redmond, Ore. (Ridgeview)
No.	Outfielders	Pos.	B/T	Yr.	Ht.	Wt.	Birthdate	Hometown (Previous School)
29	Anderson, Jack	OF	L/R	RJr.	6'2"	208	6/8/94	Lake Oswego, Ore. (Lake Oswego)
9	Cary, Elliott	OF	L/L	RSo.	6'2"	188	10/1/95	Niceville, Fla. (Niceville/Clackamas)
6	Casev. Joe	OF	L/L	Fr.	6'0"	167	12/3/97	Corvallis, Ore. (Crescent Valley)
		U .	_/ _		00	107		
33	Jones, Preston	OF	R/R	Fr.	5'11"	185	9/23/97	Vancouver, Wash. (Mountain View)
33 4	37		,				, ,	, , , , , , , , , , , , , , , , , , , ,
	Jones, Preston	OF	R/R	Fr.	5'11"	185	9/23/97	Vancouver, Wash. (Mountain View)
4	Jones, Preston Kwan, Steven	OF OF	R/R L/L	Fr. So.	5'11" 5'8"	185 169	9/23/97 9/5/97	Vancouver, Wash. (Mountain View) Fremont, Calif. (Washington)

Pronunciation Guide

Brandon Eisert	IE-sert
Max Engelbrekt	Engle-brek
Bryce Fehmel	Fem-UL
Cadyn Grenier	Gren-yur
Luke Heimlich	HIME-lik
Adley Rutschman	Rutch-man
Mitchell Verburg	VER-berg
Nate Yeskie	Yes-KEY

2006 & 2007 NATIONAL CHAMPIONS • 2013, 2014, 2017 PAC-12 CHAMPIONS • 2005, 2006 PAC-10 CHAMPIONS 5 College World Series Appearances: 1952, 2005, 2006, 2007, 2013 | 6 NCAA Super Regional Appearances: 2005, 2006, 2007, 2011 2013, 2017 17 NCAA Regional Appearances: 1952, 1962, 1963, 1983, 1985, 1986, 2005, 2006, 2007, 2009, 2010, 2011, 2012, 2013, 2014, 2015, 2017

HEAD COACH PAT CASEY



PAT CASEY

Head Coach • 23rd Year 841-444-5 (Oregon State) 1,012-558-6 (30 overall) #5

George Fox, '90

Pat Casey, considered one of the top coaches in the country, is in his 23rd season at the helm of the Oregon State program in 2017.

One of the most influential sports figures in the state of Oregon and the Pacific Northwest, Casey has made Oregon State a national power.

• Oregon State set a Pac-12 record for the most wins ever in conference play, going 27-3. That surpassed the 1981 record previously held by Arizona State at 26 wins.

• Casey's squad was ranked as the consensus No. 1 team in the nation for 10 consecutive weeks to end the regular season. Oregon State began the year ranked in the top 10 and rose to No. 1 by at least one publication for 12 straight rankings. OSU is the only team to ever be ranked for 10 straight weeks or more in the 58-year history of the Collegiate Baseball rankings.

• He was named the 2017 Pac-12 Coach of the Year.

• The Beavers set a school record with 49 wins during the regular season in 2017. They later tied the school-record - matching the 2013 club - with 52 wins overall entering the NCAA Super Regional.

• Casey became the 16th active coach with 1,000 or more wins at four-year schools when he reached the milestone May 12 at Oregon. Not only did he reach the milestone that night, but the Beavers won their fifth conference crown since 2005.

• He has guided Oregon State to its sixth Super Regional all-time, with each coming since 2005.

• Casey is 841-444-5 in his 23 seasons at Oregon State, recording a .654 winning percentage.

• All-time, as a collegiate head coach, Casey's teams have gone 1,012-558-6 (.644). He went 171-114-1 (.600) in seven seasons at Division III George Fox.

• Casey's 841 wins at Oregon State ranks seventh all-time in Pac-12 Conference history.

• Since coming to Oregon State prior to the 1995 season, Casey's teams have advanced to the NCAA postseason 12 times, including a school-record seven straight appearances from 2009-2015.

• The Beavers became just the fifth program in NCAA history to win back-to-back NCAA titles when Oregon State defeated North Carolina in 2006 and 2007.

• In winning the 2006 title, Oregon State became the first "Northern" school to win an NCAA Championship in decades.

• Casey has been honored nationally multiple times, being named the National Coach of the Year in 2006 and 2007 and the Co-Coach of the Year in 2005.

• He was selected as the Pac-10's Coach of the Year in 2005, 2006 and 2011 and the Pac-12 Coach of the Year in 2013 and 2017.

• Prior to the 2010 season, Casey was named the top collegiate coach of the previous decade by Baseball America. The voting was done by fellow collegiate coaches. Oregon State was named the No. 2 program of the decade, just behind Texas.

• Also in 2010, he and his wife, Susan, were recipients of the Nell and John Wooden Coaching Achievement Award. The honor goes to a head coach and his spouse for their dedication to success on the

field and in making an impact on the lives of their players.

• Oregon State players have been named an All-American a total of 24 times during his tenure, including a school-record four in 2006. Michael Conforto became the first Oregon State player to be named an All-American three times when earned the honor in 2012, 2013 and 2014.

• Three other players, Dallas Buck, Jonah Nickerson and Andrew Moore, have been named an All-American in two different seasons.

• Nineteen players who competed under Casey have made an appearance at the Major League level, including a school-record nine during the 2016 season. In 2016, the Beavers had nearly 30 former players compete at the professional level.

• Two former Beavers - Jacoby Ellsbury in 2007 and 2011 and Andrew Susac in 2014 - have won World Series titles. A third former Beaver, Michael Conforto, played in the 2015 series and became one of the youngest players to ever homer in the World Series. A little more than one year prior, Conforto had finished his Oregon State career as one of the top offensive players in school history.

• Oregon State players have been selected by MLB clubs in the draft a total of 105 times. Forty-two of those 105 selections have come in the top nine rounds (40 percent).

• Oregon State players have been named the Pac-10/12's Most Valuable Player six times, the Defensive Player of the Year four times, the Freshman of the Year three times and the Pitcher of the Year twice.

• Casey has guided Oregon State to the College World Series four times - 2005, 2006, 2007 and 2013. His clubs have gone 13-8 (.619).

 \bullet In the postseason, Oregon State is 49-21 (.700) under Casey. His 49 wins represent better than 90 percent of the Beavers' 54 all-time.

• In 2013, the Beavers set a school-record with 52 victories. Oregon State won its first of two consecutive Pac-12 titles, setting a conference record with 24 victories.

• Oregon State followed the 2013 season with a nearly as impressive 2014 campaign. The 2014 club won 45 games, and claimed the Pac-12 with a 23-7 record. The 47 conference victories in back-to-back seasons are easily a Pac-12 record.

• Since 2005, the first of a school-record 13 consecutive winning seasons, the Beavers have totaled 546 wins, the best mark in the conference. Oregon State has averaged 42 wins per season over that stretch, one of just two teams in the league to lay claim to that fact.

• In conference play, since 2005, the Beavers have won 254 games, or more than 19 per season. That easily leads the conference over that stretch.

• Casey has a winning record against all but two Pac-12 opponents.

• He is the winningest coach in Oregon State Athleics history. Casey surpassed Jack Riley on May 25, 2012 to earn that distinction.

• Oregon State has thrown four no-hitters since the 2007 season, while the rest of the league has totaled just two over that stretch. Drew Rasmussen became the first pitcher in conference history to throw a perfect game in a league game on March 21, 2015 versus Washington State. He was the first pitcher from the conference to throw a perfect game against any opponent in more tha 40 years.

• Four years prior, Josh Osich no hit UCLA (April 30, 2011). He was the first pitcher to no hit a fellow conference school in nearly 20 seasons.

• In 2017, Oregon State saw a school-record 16 players named to the Pac-12 All-Academic Team. Jack Anderson, KJ Harrison and Jake Thompson were named to the CoSIDA Academic All-District 8 First Team. Thompson later went on to become the sixth player in school history to be named an Academic All-American.

Casey has not only developed talent on the field and in the classroom, but he's helped make Goss Stadium at Coleman Field into one of the finest ballparks in the nation. • Prior to the 2017 season, Goss Stadium was named the 10th toughest park to play in for opposing teams. It earned the distinction in a vote by the nation's coaches.

• In 1999, Casey spearheaded the expansion of Goss Stadium from Coleman Field. The stadium saw increased seating, improved locker rooms and a full press box.

• In 2009, Casey again spearheaded a further expansion of Goss Stadium. The stadium saw additional seating added down the first and third base lines, as well as the Omaha Room, the team's classroom and a trophy room, celebrating the program's history.

• In 2015, thanks to a generous donation from Jacoby Ellsbury, the Jacoby Ellsbury Clubhouse was constructed down the third base line. It is considered one of the top clubhouses in the nation.

• The team's players also enjoy the the use of the Bert and Shirly Babb Players Lounge, located next to the Jacoby Ellsbury Clubhouse.

A look at the Beavers' four trips to Omaha under Casey.

• The 2013 Oregon State team set a school record with 52 victories, advancing to the College World Series after defeating Kansas State in the Corvallis Super Regional. The Beavers finished with a 2.28 earned run average that season, the second-lowest mark nationally.

• The 2007 club went 39-4 in non-conference games, including an incredible 11-1 record in the postseason. Oregon State trailed for just one inning in five games in Omaha. The Beavers won their last four games by at least six runs, the first team in CWS history to win four or more by at least six.

• The 2006 Beavers were the first team to ever face six elimination games. And Oregon State became the first team to win the World Series despite losing two games in Omaha - once before taking 2-of-3 from North Carolina to claim the crown. The 2006 club set what was then a school record with 50 victories.

• The 2005 Oregon State team won its first of two Pac-10 titles with a 19-5 record in league play. OSU won 46 games, a school record at the time. Casey won his first career postseason game that year, a 4-3 victory over Ohio State in the Corvallis Regional.

Casey came to OSU after seven seasons at George Fox College, a NAIA school in his hometown of Newberg, Ore. Under Casey, the Bruins went 171-113-1 (.602) overall and were 155-54-1 against NAIA competition; they won three District 2 titles, five Metro Valley Conference titles and two Cascade Conference titles.

During his time at George Fox, Casey was named Coach of the Year three times in District 2, four times in the Metro Valley Conference and twice in the Cascade Conference.

Casey earned his bachelor's degree in Interdisciplinary Studies from George Fox in 1990. He played for the University of Portland from 1978-80 and was a first-team All-NorPac Conference outfielder his final two seasons. He was a second-team All-Region selection in 1980. He also lettered in basketball one season.

After being drafted in the 10th round by the San Diego Padres in 1980, Casey played seven professional seasons. He reached Class AAA with the Calgary Cannons in 1985-86 and the Portland Beavers in 1987.

After concluding his professional playing career, Casey took over George Fox's baseball program; while coaching the baseball team, he also played basketball for the Bruins while completing his degree.

Casey, 56, was born in McMinnville, Ore. He graduated in 1977 from Newberg High, where he starred in football, basketball and baseball.

He and his wife, Susan, have four children - Jonathan (29), Brett (28), Ellie (24) and Joseph (18).

The File On Pat Casey George Fox College

Georg	e Fox College		
YEAR	POSITION	W-L-T	PCT.
1988	Head coach	15-14-0	.517
1989	Head coach	22-14-0	.611
1990	Head coach	24-17-0	.585
1991	Head coach	24-21-0	.530
1992	Head coach	29-18-0	.617
1993	Head coach	26-16-1	.616
1994	Head coach	31-13-0	.721
Totals	7 Seasons	171-113-1	.602
Orego	n State Unive	rsitv	
YEAR	POSITION	W-L-T	PCT.
1995	Head coach	25-24-1	.510
1996	Head coach	32-16-1	.663
1997	Head coach	38-12-1	.755
1998	Head coach	35-14-1	.710
1999	Head coach	19-35-0	.352
2000	Head coach	28-27-0	.509
2001	Head coach	31-24-0	.564
2002	Head coach	31-23-0	.574
2003	Head coach	25-28-0	.472
2004	Head coach	31-22-0	.585
2005	Head coach	46-12-0	.793
	Pac-10 Champions,		
2006	Head coach	50-16-0	.758
	Pac-10 Champions,		
2007	Head coach	49-18-0	.731
	National Champions		
2008	Head Coach	28-24-0	.538
2009	Head Coach	37-19-0	.661
2010	Head Coach	32-23-0	.581
2011	Head Coach	41-19-0	.691
2012	Head Coach	40-20-0	.667
2013	Head Coach	52-13-0	.800
	Pac-12 Champions		
2014	Head Coach	45-14-0	.763
	Pac-12 Champions		
2015	Head Coach	39-18-1	.681
2016 2017	Head Coach	35-19-0	.648
	Head Coach	52-4-0	.929
Totals	23 Seasons	841-444-5	.654 .644
Career	30 Seasons	1012-558-6	.044

2013 Pac-12 Conference Coach of the Year: Voted by Pac-12 coaches

2011 Pacific-10 Conference Coach of the Year: Voted by Pacific-10 coaches

2007 National Coach of the Year: Collegiate Baseball Newspaper, American Baseball Coaches Association

2006 National Coach of the Year: American Baseball Coaches Association, Baseball America

magazine, Collegiate Baseball Newspaper 2005 National Co-Coach of the Year: College Baseball Foundation

2006 West Region Coach of the Year: American

Baseball Coaches Association

2005 West Region Coach of the Year: American Baseball Coaches Association

2006 Pacific-10 Conference Coach of the Year: Voted by Pacific-10 coaches

2005 Pacific-10 Conference Coach of the Year: Voted by Pacific-10 coaches

1997 Pacific-10 Conference Northern Division Coach of the Year: Voted by Pacific-10 coaches

2005 Slats Gill Sportsperson of the Year: State of Oregon Sports Awards

Playing Career

Collegiate: University of Portland (1978-80) First-Team All-Nor-Pac (1979, 80)

Second-Team All-Region (1980) **Professional:** Drafted in 10th round of 1980 MLB

Draft by San Diego

Personal

Hometown: McMinnville, Ore. High School: Newberg High

2017 OREGON STATE BASEBALL ASSOCIATE HEAD COACH PAT BAILEY

Twitter.com/BeaverBaseball Instagram.com/BeaverBaseball Facebook.com/OregonStateBaseball



PAT BAILEY

Associate Head Coach • 10th Year Outfielders #27

Idaho, '78

Oregon State associate head coach Pat Bailey is in his 10th season with the program in 2017.

Bailey joined the program as an assistant coach prior to the 2008 season, and has helped guide Oregon State to an NCAA postseason berth in seven of his nine seasons.

• Entering 2017, the Beavers averaged 39 wins per season during his tenure, and surpassed 40 four times, including a school-record 52 in 2013.

• Bailey, who oversees the team's outfielders, has seen six different players named All-Pac-12 First Team, including Michael Conforto, Dylan Davis and Jeff Hendrix, who were all honored at least twice during their careers.

• Conforto became the first Oregon State player to be named Pac-12 Player of the Year in back-to-back seasons, in 2013 and 2014. In 2012, his first season in Corvallis, Conforto was named the Pac-12's Freshman of the Year.

• Conforto was drafted in the first round of the 2014 MLB Draft and advanced to the New York Mets' MLB roster in his first full season in the pros. He also became one of the youngest players to hit a home run in a World Series game.

• Conforto, along with Hendrix, were named All-America during their tenure at Oregon State. Conforto was the first true freshman in Oregon State history to be named an All-American.

• In 2014, Conforto, Davis and Hendrix were all named to the Pac-12 First Team. No other team had its entire outfield named first team in more than a decade.

• Daniel Robertson played in Bailey's outfield as a senior transfer in 2008. He was drafted in the 33rd round of the draft that season and has since seen action at the MLB level with the Texas Rangers, Seattle Mariners and Los Angeles Angels of Anaheim.

Bailey came to Oregon State prior to the 2008 season after spending 12 seasons at George Fox, winning a Division III national title with the Bruins in 2004.

Bailey compiled a 353-158 record - and is the winningest coach in school history and earned National Coach of the Year honors after that 2004 national title. He was an eight-time Northwest Conference Coach of the Year honoree.

During Bailey's tenure, the Bruins won or shared eight Northwest Conference titles. George Fox advanced to the NCAA tournament six times and to the NAIA playoffs twice before moving to the NCAA.

Bailey is the winningest baseball coach in the school's history.

In 2004, Bailey's team became the first George Fox squad in any sport to win an NCAA national championship. The Bruins went 40-10 overall, setting a new single-season record for wins and tying the record for best winning percentage at .800.

After tying for the 2004 NWC title, George Fox earned an at-large bid to the NCAA tournament. The Bruins swept through four games at the NCAA West Regional in Orange, Calif., and then posted a 5-1 record at the Division III World Series in Appleton, Wis., beating Eastern Connecticut State 6-3 in the championship game.

Seven of Bailey's George Fox players signed professional contracts, including five members of the national championship team. His players earned 10 All-America honors and four Academic All-America honors.

Bailey earned his business education degree from the University of Idaho in 1978 and his master of education degree in educational administration from Oregon in 1983. Bailey earned two letters in baseball at Idaho and was the team captain.

Bailey graduated in 1974 from Moscow (Idaho) High School, where he played football, basketball and baseball, being named the baseball team's Most Valuable Player.

Bailey and his wife, Susan, have two children: son Alex, who played baseball for George Fox in 2003, and is married to Lucy; and daughter Ann. His daughter, Ann, is married to Collin Schneider and they have two children, Adlai and Evey. They are the owners of the Tried and True Coffee Shop in Corvallis.



The File On Pat Bailey

Coaching Experience

Oregon State, Assistant/Associate Coach (2007-pres.) George Fox, Head Coach (1995-2007) University of Portland, Assistant Coach (1992) West Linn High School, Head Coach (1985-1991, 93-95) Willamette High School, Head Coach (1978-1984)

College Education

Alma Mater: Idaho, 1978 Degree: Business Education Masters: Oregon, 1983 (Education)

Playing Career

Collegiate: Idaho (1977-78) North Idaho College (1975-76)

Personal

Hometown: Moscow, Idaho High School: Moscow High Wife: Susan Children: Alex, Ann

Outfield Honors Under Bailey

All-Pac-10/12

2008: Daniel Robertson (HM), John Wallace (HM)
2009: Adalberto Santos (HM)
2010: Adalberto Santos, Rob Folsom (HM)
2012: Michael Conforto (Freshman of the Year)
2013: Michael Conforto (Pac-12 POY), Dylan Davis
2014: Michael Conforto (Pac-12 POY), Dylan Davis, Jeff Hendrix
2015: Jeff Hendrix
2016: Christian Donahue
2017: Jack Anderson, Steven Kwan (HM)

All-America

2012: Michael Conforto 2013: Michael Conforto 2014: Michael Conforto 2015: Jeff Hendrix

ASSISTANT COACH ANDY JENKINS



ANDY JENKINS

Assistant Coach • 5th Year Infield/Catchers #8

Oregon State, '12

Former Oregon State infielder Andy Jenkins is in his fifth season on the Oregon State as an assistant coach with the Beavers in 2017.

Jenkins spent two seasons at Oregon State under head coach Pat Casey, helping guide the Beavers to the 2005 College World Series. He played professional baseball for the Florida Marlins and Texas Rangers organizations before returning to Corvallis as an undergraduate assistant coach in 2012.

• Two Oregon State players under Jenkins' tutelage - Logan Ice and Nick Madrigal - earned major Pac-12 Conference honors in 2016. Ice was named the Defensive Player of the Year, while Madrigal was named the Freshman of the Year.

• Madrigal's selection gives the Beavers two consecutive Freshman of the Year honors as he joined KJ Harrison, who won it in 2015.

• Ice was named a finalist for the Johnny Bench Award in 2016. The honor is given annually to the nation's top collegiate catcher.

• Ice was charged with just one passed ball in 2016, and threw out nearly 45 percent of basestealers attempting against him.

• Oregon State's catchers have thrown out at least 50 percent of opposing basestealers in each of Jenkins' four seasons as an assistant coach. The Beavers are the only team in the Pac-12 Conference who have accomplished that feat.

• The Beavers have allowed only 91 stolen bases over that stretch, an average of less than 23 per season. They've thrown out 106 - an average of nearly 27 a season - for a 53.8 percentage.

• Oregon State's fielding percentage has been at .972 or better in each of Jenkins' four seasons. The 2014 Beavers finished with a school-recor mark of .979, committing just 50 errors in 59 games.

• Since 2013, the Beavers have also turned 208 double plays, one of the top totals in the Pac-12.

• In the past three seasons, since 2014, OSU has committed just 10 passed balls. Ice, the team's starter during that stretch, was charged with only four.

• Ice, who was a second-round selection by Cleveland in the 2016 MLB Draft, ended his Oregon State career with a .996 fielding percentage and threw out 49-of-101 (48.5 percent) of opposing basestealers.

Jenkins lettered for the Beavers in 2004 and 2005, helping guide the team to its first visit to the College World Series in more than 50 years his junior season.

Jenkins, a native of Salem, Ore., was also the most prolific Beaver offensively during the team's postseason run. He batted .459 - leading the team by more than 100 points - and tallied two home runs, two doubles and 13 RBI while slugging .784.


His .388 average as a senior in 2005 still stands as the ninth-best figure in team history. He also had 56 runs batted in that season, which led the club and stands as the 10th-best mark in a season in school history.

He ended his two-year Oregon State career having played in 98 games, batting .343 with 12 home runs, 15 doubles, 86 RBI and 41 walks while striking out just 44 in more than 340 at bats. His .343 career average is just shy of being in the top 10 for a career at Oregon State.

After his Oregon State career, Jenkins was selected in the 11th round of the 2005 MLB First-Year Player Draft by Florida. He played six seasons in the Minor Leagues with Florida and Texas, reaching the Triple-A level in 2009 and 2010. His six-year career saw him tally 2,341 plate appearances and he batted .268 with 32 home runs, 116 doubles, eight triples and 277 RBI.

Jenkins came to Oregon State after a two-year career at Mt. Hood Community College where he batted .358 as a sophomore, and as a freshman, was named first-team all-league at catcher.

Jenkins graduated from Oregon State with a degree in psychology in 2012. He is a native of Salem, Ore., and married the former Jessica McGee in January 2013. The couple has a newborn, Blakely Drew Jenkins.



The File On Andy Jenkins

Coaching Experience

Oregon State, Assistant Coach (2013-pres.) Oregon State, Undergrad. Assistant Coach (2012)

College Education

Alma Mater: Oregon State, 2012 Degree: Psychology

Playing Career

Collegiate: Mt. Hood Community College (2002-03) Oregon State (2004-05)

MLB Draft: 11th round of 2005 Draft (Florida Marlins) Professional: Florida Marlins system (2005-09).

Texas Rangers system (2010) Jamestown, New York-Penn League (2005) Greensboro, South Atlantic League (2005-06) Jupiter, Florida State League (2007) Carolina, Southern League (2008) Jacksonville, Southern League (2009) New Orleans, Pacific Coast League (2009) Frisco, Texas League (2010) Oklahoma City, Pacific Coast League (2010)

Personal

Hometown: Salem, Ore. High School: South Salem High Wife: Jessica Daughter: Blakely

Infield Honors Under Jenkins

All-America

2015: KJ Harrison (Freshman) **2017:** Nick Madrigal

All-Pac-12

2014: Logan Ice (HM)
2015: KJ Harrison (Freshman of the Year)
2016: Logan Ice (Defensive Player of the Year), Nick Madrigal (Freshman of the Year), KJ Harrison
2017: Nick Madrigal (Player & Defensive Player of the Year), Cadyn Grenier, KJ Harrison, Michael Gretler (HM), Adley Rutschman (HM)

ASSISTANT COACH NATE YESKIE

Twitter.com/BeaverBaseball Instagram.com/BeaverBaseball Facebook.com/OregonStateBaseball



NATE YESKIE

Assistant Coach • 9th Year Pitchers

#21 UNLV, '03

Nate Yeskie, one of the most respected pitching coaches in the nation, is in his ninth season with the program in 2017.

Yeskie has presided over and guided a pitching staff that has been one of the most dominant in the Pac-12 Conference and nationally since he joined the Oregon State program in 2009.

• The Beavers have finished with two sub-3.00 earned run averages during his tenure, including a school-record 2.28 mark in 2013. OSU followed that up with a 2.29 ERA in 2014.

In seven of his previous eight seasons, the Beavers have finished with sub-4.00 ERAs.
Six pitchers have been named All-Americans during his tenure, including five since the 2013 season. Most recently, in 2016, Bryce Fehmel became the second true freshman pitcher in OSU history to be named an All-American.

• Oregon State pitchers have been named Freshman All-Americans seven times, including Fehmel in 2016.

• The Beavers have tossed 57 shutouts since 2009, an average of more than six per season. It took Oregon State nearly 19 seasons to tally 57 before Yeskie arrived in 2009.

• He was named to the nation's top pitching coach by Collegiate Baseball after the 2013 season. His staff posted a 2.28 ERA and 12 shutouts in helping the Beavers to a school-record 52 wins and a berth in the College World Series.

• Oregon State's pitchers have been drafted a total of 25 times during his tenure, with 14 coming in the top nine rounds.

• Two of those drafted, Matt Boyd and Josh Osich, pitched at the Major League level in 2016. Six others have appeared at the Triple-A level during their professional careers.

• Oregon State has appeared in the postseason in seven of his eight seasons as pitching coach.

• Yeskie mentored Ben Wetzler, who finished with a 0.78 ERA in 2014, the third-lowest mark in the mordern era of the Pac-12. That season, Wetzler and the Beavers threw a school-record 15 shutouts, which also led the nation.

• In 2014, Jace Fry also threw a no-hitter for the Beavers, one of three under Yeskie. Most recently, in 2015, Drew Rasmussen threw the first perfect game in Oregon State's history, defeating Washington State. In 2010, Josh Osich out-dueled fellow future Major Leaguer Trevor Bauer in a no-hitter at UCLA.

• Andrew Moore was a second-round selection by the Seattle Mariners in the 2015 MLB Draft. In 2016, after advancing to Double-A, he was named the Mariners' Minor League Pitcher of the Year.

• Oregon State shut out UCLA to end the 2016 season, the first time in school history the Beavers shut out the same team in three consecutive games.

• Four pitchers have pitched for Team USA during his tenure: Moore, Rasmussen, Boyd and Dan Child.

Yeskie served as the pitching coach at his alma mater, UNLV, from 2005 to 2007. During his tenure with the Runnin' Rebels, Yeskie mentored eight players who earned either an All-Conference or All-Tournament Team selection.

Prior to returning to UNLV as a coach, Yeskie spent five seasons in the Minnesota Twins Minor League system, reaching as high as Double-A New Britain. He finished with a 27-24 record and 4.91 earned run average over the five seasons. Yeskie went 11-7 with Fort Wayne of the Midwest League in 1997, recording 111 strikeouts in 165 1/3 innings of work. In 2000, his last season, the La Crosse, Wis., native went 4-1 in 21 appearances.

During his time in professional baseball, Yeskie worked with MLB veterans Bert Blyleven, Mel Stottlemyre, Jr., and former pitching coach Billy Connors, who once held the position of Director of Player Personnel with the New York Yankees.

Yeskie came to the Twins organization after being drafted in the ninth round of the 1996 Major League Baseball First-Year Player Draft. Minnesota selected the right-hander after he finished his UNLV career with a 22-12 mark, including 16 complete games.

A three-year letterwinner, his 147 strikeouts in 1995 still stand as UNLV's single-season record. The mark was also fifth-best nationally that season, and coupled with his nine complete games – which led the Big West Conference – earned him First-Team All-Big West and First-Team All-Region honors.

Yeskie married the former Brittney Belshe, a former Oregon State volleyball player, in January 2012. The couple resides in Corvallis, and have a daughter, AJ.



The File On Nate Yeskie

Coaching Experience

Oregon State, Assistant Coach (2009-pres.) UNLV, Assistant Coach (2005-2007)

College Education

Alma Mater: UNLV, 2003 Degree: Communications

Playing Career

Collegiate: UNLV (1994-1996) MLB Draft: 6th round of 1993 Draft (L.A. Dodgers) 9th round of 1996 Draft (Minnesota Twins) Professional: Minnesota Twins system (1996-2000) Elizabethtown, Appalachian League (1996) Fort Wayne, Midwest League (1997)

Fort Myers, Florida State League (1998) New Britain, Eastern League (1998-2000)

Grand Canyon Rafters, Arizona Fall League ('99)

Personal

Birthplace: La Crosse, Wis. High School: Carson (Nev.) High Wife: Brittney

Pitching Honors Under Yeskie

All-Pac-10/12

2009: Sam Gaviglio (HM), Kevin Rhoderick (HM), Tyler Waldron (HM)

2010: Matt Boyd (HM), Greg Peavey (HM), Kevin Rhoderick (HM)

2011: Sam Gaviglio, Tony Bryant, Josh Osich (HM) **2012:** Dan Child (HM), Jace Fry (HM),

Ben Wetzler (HM)

2013: Matt Boyd, Andrew Moore (Freshman of the Year), Ben Wetzler, Scott Schultz (HM)

2014: Jace Fry (Pitcher of the Year), Ben Wetzler, Scott Schultz (HM)

2015: Andrew Moore, Drew Rasmussen

2016: Bryce Fehmel (HM)

2017: Luke Heimlich (Pitcher of Year), Jake

Thompson, Brandon Eisert (HM), Jake Mulholland (HM)

All-America

2009: Sam Gaviglio (Freshman)

2010: Matt Boyd (Freshman)

2011: Sam Gaviglio

2012: Jace Fry (Freshman)

2013: Andrew Moore (Freshman & Overall), Matt Boyd

2014: Jace Fry, Ben Wetzler

2015: Andrew Moore, Drew Rasmussen (Fresh-

man), Mitch Hickey (Freshman)

2016: Bryce Fehmel (Freshman & Overall)

2016: Luke Heimlich, Jake Thompson

2017 OREGON STATE BASEBALL COACHING STAFF



TYLER GRAHAM

Director of Plaver Dev.

Tyler Graham, an Oregon State alum and former Maior League outfielder, is in his first year

as director of player development after two seasons as an undergraduate assistant coach.

Graham, a nine-year veteran in professional baseball, made his MLB debut with the Arizona Diamondbacks in 2012. He played in 10 games for the Diamondbacks that season.

Graham finished his professional career with 267 stolen bases and a .272 average with 22 home runs and 218 runs batted in.

He lettered for Oregon State from 2003-06, and helped guide the Beavers to a national championship his senior season. OSU also won back-to-back Pac-10 titles, in 2005 and 2006.

Graham played in 151 games for the Beavers, and batted .317 with 10 doubles, two triples, one home run and 51 RBI. He also swiped 39 bases, which ranks him tied for ninth in Oregon State history.

Graham, a native of Great Falls, Mont., was selected in the 19th round of the 2006 MLB Draft by the San Francisco Giants after his career at OSU, where he was named all-conference honorable mention in 2005.



played four seasons under head coach Pat Casev at Oregon State, is in his

Kavin Keyes,

who

Undergraduate Asst.

KAVIN

KEYES

first season as an undergraduate assistant coach with the Beavers.

A native of Sandy, Utah, Keyes came to Oregon State prior to the 2011 season and played in 216 career games, starting 194. An infielder, he batted .293 during his career, collecting 37 doubles, six triples, four home runs and 23 runs batted in.

In 2013, his junior season, he batted .316 with 12 doubles and helped Oregon State to its fifth ever College World Series. In 2014, his final season in Corvallis, he batted .329 with 23 RBI.

Keyes was named All-Pac-10 First Team in 2011 after batting .302 as a freshman. He was also named a Collegiate Baseball Freshman All-American.

He was selected in the 39th round of the 2014 MLB First-Year Player Draft by the Seattle Mariners.

Keves played at Alta High School in Utah before coming to Oregon State.

ANDY

PETERSON

Undergraduate Asst.

Former Oregon State



RYAN ORTIZ

Undergraduate Asst.

Former Oregon State backstop Ryan Ortiz returns to Corvallis in 2017

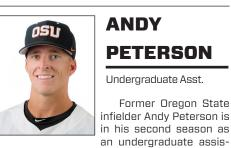
for his first season as an undergraduate assistant coach with the Beavers.

Ortiz comes back to Corvallis after spending seven seasons in the Oakland Athletics and Cleveland Indians organizations, where he played at the Triple-A level in both 2013 and 2014.

Ortiz. a native of San Pedro. Calif., lettered at Oregon State from 2007-09. With the Beavers, he played in 115 games, starting 103, where he batted .348 with 33 doubles, two triples, 10 home runs and 100 runs batted in. He also amassed 68 walks to 65 strikeouts.

He was an all-Pac-10 selection in both 2008 and 2009 before being selected in the sixth round of the 2009 MLB FIrst-Year Player Draft by the Athletics. Ortiz was the first OSU player taken by Oakland in nearly 30 seasons.

Ortiz came to Oregon State from San Diego's St. Augustine High School. In 2009, he was named a second-team Pac-10 All-Academic selection, a year after being named honorable mention.



tant coach.

Peterson was a two-year letterwinner for the Beavers, after which he was selected by the Seattle Mariners in the 2014 MLB First-Year Player Draft.

In two years with the Beavers, he played in and started 119 games, batting .289 with 13 doubles and 42 runs batted in. He was known well for his ability to bunt, tallying 36 singles in that manner while finishing with 37 sacrifice hunts

The second baseman was a Pac-12 Honorable Mention selection as a junior and was named to the 2013 Corvallis Regional All-Tournament Team

Peterson came to Oregon State from Santa Ana Junior College; he batted .426 with 10 doubles and 25 RBI as a junior.

A native of La Palma, Calif., he lettered four years for Kennedy High School where he was named all-league his junior and senior years. He also lettered two years as a quarterback.



RON NORTHCUTT

Director of Operations 12th Year

Ron Northcutt is in his 12th season as Director of Baseball Operations and 16th overall with the Oregon State baseball program. Prior to his tenure as Director of Baseball Operations, Northcutt served as a pitching coach for four seasons

As Director of Operations, Northcutt plays a large role in the team's travel, camp operations and any day-to-day needs of the Oregon State baseball team.

Northcutt came to Oregon State in 1994 and served as the team's pitching coach through the 1998 season. While overseeing the staff, his pitchers led the Pac-10 North Division in earned run average in 1996 and 1997. While with OSU, Northcutt tutored Mark Newell, who was a third-team All-American selection by Baseball America in 1997, as well as Andrew Checketts, who earned NCBWA All-America second team honors in 1998. From 1995, Northcutt's first season with the Beavers, through 1998, the Beavers saw six pitchers earned All-Pac-10 Northern Division honors.

Additionally, eight pitchers were selected by Major League clubs in the First-Year Player Draft during Northcutt's tenure.

Prior to coming to Corvallis, Northcutt served as an assistant coach under Pat Casey at George Fox. He began his coaching career as a freshman coach and varsity assistant at his alma mater, Newberg High, in Newberg, Ore.

After playing at Newberg, Northcutt went on to play for Clackamas Community College, where he earned all-league honors, and the University of Portland. A native of Los Gatos, Calif., Northcutt and his wife, Linnea, have two sons, Ben, 23, and Jack, 20.

Jake Rodriguez

Assistant Coordinator of Baseball Camps



PLAYER BIOGRAPHIES



Jack #29 Anderson

R. Junior • 6'2" • 208 • 2L Bats/Throws: L/R Lake Oswego, Ore. Lake Oswego

2017

- All-Pac-12 Conference First Team.
- CoSIDA Academic All-District 8.
- Pac-12 All-Academic First Team.
- Regular season: batted .312 with five doubles, one triple and 27 runs batted in.
- Hit his first career home run and finished 1-for-5 with an RBI and a walk against Yale (6/3).
- Tied a career-best with three RBI on the strength of a 1-for-4 day against Abilene Christian (5/27).
- Drove home the game-winning run via a single in the 11th against Abilene Christian (5/26).
- Drove in a pair with a 2-for-5 night against Abilene Christian (5/25).

• Pushed his hit streak to five games with a 2-for-3 night against Portland, driving home two (5/16).

• Tallied a 2-for-4 night against Oregon, driving in two via a double and adding a walk and a run (5/11).

- Drove home two, via a sac fly and single, in the win over Oregon (5/2).
- Doubled and went 2-for-5 with an RBI against USC (4/29).
- Drove in a run in the 10th and walked twice in the series opener against UCLA (4/21).
- Tripled in the 16th to drive in a run, and scored the game winner in the win over Utah (4/8).
- Drove home two, doubled and finished 3-for-5 against Stanford (4/1).
- Set career highs with three hits and three runs scored in the series finale against Arizona (3/26).
- Singled twice and walked in a 5-0 win over Ball State (3/10).
- Pushed his hit streak to four games with a 2-for-4 effort against UC Davis (3/4).

Personal

- Major is kinesiology.
- Born June 8, 1994.
- Son of Leigh and Trent Anderson.

• Has two sisters, Ashleigh and Mary Jane, and two brothers, Max and Brock.

- Earned Honor Roll eight times at Lake Oswego High School and was a member of the National Honor Society.
- Favorite athlete is Tim Tebow.
- Favorite movie is Anchorman.

· Chose Oregon State "because of the family feel from the coaches, players and whole community."

Anderson's Career Single-Game Highs

Hits: 3, at Stanford, Apr 01, 2017 ; Arizona, Mar 26, 2017 Doubles: 2, at Portland, Mar 22, 2016 ; at Oregon, May 11, 2017 Triples: 1, Utah, Apr 08, 2017 Home runs: 1, at Yale, Jun 03, 2017 Total bases: 4, 4 times RBI: 3, at Washington State, Apr 14, 2016 ; Abilene Christian, May 27, 2017 Runs scored: 3, Arizona, Mar 26, 2017 Walks: 3, at Oregon, May 13, 2017 Struck out: 2, 5 times Sac flies: 1, Washington, Apr 01, 2016 ; Oregon, May 02, 2017 Sac bunts: 2, Arizona State, Mar 18, 2016 At bats: 5, 11 times Stolen bases: 1, 4 times



Andy **#30** Armstrong IF Freshman • 5'9" • 168 • HS Bats/Throws: R/R Salem, Ore. West Salem

2017

NF

- Regular season: batted .286 with one double and four RBI.
- Started at second in Keizer, close to his hometown of Salem, and set a season-high with two hits, driving in one and doubling (5/16).
- Drove in two in a pinch-hit AB, also earning his first career hit, in the second game of the doubleheader versus UC Davis (3/4).

Personal

- Majoring in human development and family sciences.
- Born May 19, 1997 in Coos Bay, Ore.
- Son of Susan and Richard Armstrong.
- Has one sister, Ayle.
- Father, Rich, played baseball at Oregon from 1961-65. Mother, Susan, played volleyball and track at Pacific University from 1979-83.
- Enjoys hiking, kayaking and anything outdoors in his spare time.
- Was on National Honor Society in high school and also served as senior vice president.
- Wants to go into the education field after his playing career is over. "I want to be a teacher and a high school coach. Giving back and having an impact on younger generations is important to me."

• Chose Oregon State because "it is close to home, with a great campus and coaching staff, with a tradition of excellence and success."

Armstrong's Career Single-Game Highs

Hits: 2, vs Portland, May 16, 2017 ; Abilene Christian, May 27, 2017 Doubles: 1, vs Portland, May 16, 2017 Total bases: 3. vs Portland. May 16, 2017 RBI: 2, UC Davis, Mar 04, 2017 Runs scored: 2, Washington State, May 21, 2017 Walks: 2, Washington State, May 21, 2017 ; Abilene Christian, May 25, 2017 Hit by pitch: 1. at Stanford, Apr 01, 2017 Struck out: 1, vs Portland, May 16, 2017; Abilene Christian, May 25, 2017 Sac bunts: 1, Abilene Christian, May 27, 2017 At bats: 4, vs Portland, May 16, 2017 Field chances: 4, Washington State, May 20, 2017 ; Abilene Christian, May 28, 2017 Putouts: 3, Abilene Christian, May 28, 2017 Assists: 3, Washington State, May 20, 2017

PLAYER BIOGRAPHIES



Andy #17 Atwood IF/OF Sophomore • 6'1" • 170 • 1L

Bats/Throws: R/R Everett, Wash. O'Dea

2017

• Pac-12 All-Academic Second Team.

• Regular season: batted .239 with three doubles, one home run and 12 RBI.

• Hit his first career home run and drove in two in the finale against Abilene Christian (5/28).

• Drove in a run via a single in the eighth against Utah to tie the score at four (4/7).

• Tied a career high with a pair of RBI on the strength of a 1-for-3 day in the finale against Arizona (3/26).

• Drove in a first-inning run and tallied a two-hit effort in the opener at Arizona State (3/16).

• Recorded his first two-hit game of the season, going 2-for-2 with a double and an RBI against Ohio State (2/26).

Personal

• Major is undecided.

- Born November 15, 1996.
- Son of Kathy and Jim Atwood.
- On National Honor Society in high school.
- Enjoys kayaking and golf in his spare time.
- Favorite athlete is Derek Jeter. Favorite movie is The Iron Giant.

• Chose Oregon State because "it was the best fit academically and athletically for me."

Atwood's Career Single-Game Highs

Hits: 2, vs Ohio State, Feb 26, 2017 ; at Arizona State, Mar 16, 2017 ;

San Diego State, Mar 28, 2016 Doubles: 1. 5 times

Home runs: 1, Abilene Christian, May 28, 2017

Total bases: 4, Abilene Christian, May 28, 2017

May 28, 2017 ; Abilene Christian, May 28, 2017 ; Abilene Christian, May 28, 2017

Runs scored: 2, Abilene Christian, May 26, 2017

Walks: 1, 12 times

Struck out: 2, at Saint Mary's, Mar 28, 2017 ; Abilene Christian, May 25, 2017

Sac flies: 1, at Oregon, Apr 27, 2016 ; Arizona, Mar 24, 2017 Sac bunts: 1, at UCLA, Apr 23, 2017

At bats: 4. 5 times

ALDALS: 4, 5 LIMES

Stolen bases: 1, at Arizona State, Mar 16, 2017 ; Arizona, Mar 26, 2017 ; California, May 07, 2017

- Field chances: 3, 5 times
- Putouts: 3, 4 times
- Assists: 1, 5 times



Jordan #31 Britton LHP

Sophomore • 6'3" • 204 • 1L Bats/Throws: L/L Caldwell, Idaho Caldwell

2017

• Regular season: went 2-0 with a 2.45 ERA in nine games, three of which were starts, over 22 innings.

- Set career highs in innings (six), strikeouts (seven) and pitches (85) against Abilene Christian for his second win of the season (5/28).
- Struck out four and limited Portland to five hits and a run in 4 2/3 innings in a start (5/16).

- Started his first game of the season and limited Oregon to two hits and a walk in 5 2/3 innings for the win (5/2).

• Tossed two scoreless innings to finish the game in the win over Nebraska (2/23).

Personal

- Majoring in business.
- Born October 8, 1996.
- Son of Rickey and Sue Britton.
- Enjoys hunting and hiking in his spare time.
- Was on Honor Roll in high school
- Favorite athlete is Felix Hernandez.
- Favorite TV show is Breaking Bad.

• Chose Oregon State because "I loved the campus, loved the field and loved the environment. Also, the whole team is a brotherhood."

Britton's Career Single-Game Highs

Innings pitched: 6.0, Abilene Christian, May 28, 2017 Walks allowed: 5, vs Portland, May 10, 2016 Strikeouts: 7, Abilene Christian, May 28, 2017 Batters faced: 24, Abilene Christian, May 28, 2017 Field chances: 2, 4 times Putouts: 1, at California, Mar 24, 2016 ; at California, Mar 25, 2016 Assists: 2, Seattle, May 03, 2016 Runners CS: 1, 4 times



MLB First-Year Player Draft

• Selected in the 32nd round of the 2014 MLB First-Year Player Draft by Washington but did not sign.

2017

- Regular season: batted .225 with three doubles, one triple and 11 RBI.
- Tied a career-high with three hits in a 3-for-5 night against Yale (6/3).
- Drove in a pair and went 1-for-2 with two runs and two walks against Abilene Christian.
- Walked with the game-tying run and the bases loaded, in the ninth, against Abilene Christian (5/26).
- Doubled, tripled and drove in three, tying a career high, in the finale

2017 OREGON STATE BASEBALL PLAYER BIOGRAPHIES

against Arizona (3/26).

• Posted a 2-for-5 effort against Arizona State, driving in one, in the series finale (3/18).

• Set a career-high with a 3-for-4 effort against Duke, driving in two runs (2/19).

Personal

Major is sociology.

- Born October 1, 1995.
- Son of Katherine and Chuck Cary.
- Has two siblings, Fletcher and Regan.

• Father, Chuck Cary, played eight seasons in the Majors, going 14-26 with a 4.17 ERA for the Detroit Tigers, Atlanta Braves and New York Yankees.

• Enjoys hanging out, watching sports and performing community service in his spare time.

• Chose Oregon State because of "the best coaches, a great fanbase, great baseball atmosphere and they'll make me a better person and player."

Cary's Career Single-Game Highs

Hits: 3. vs Duke. Feb 19. 2017 : at Yale. Jun 03. 2017 Doubles: 1, 5 times Triples: 1, Arizona, Mar 26, 2017 Home runs: 1, at UCLA, Apr 04, 2015 Total bases: 5, Arizona, Mar 26, 2017 RBI: 3, Arizona, Mar 26, 2017 ; at Stanford, May 16, 2015 Runs scored: 3, Oregon, May 05, 2015 Walks: 2, at Stanford, May 15, 2015 Hit by pitch: 1, at Washington, Apr 30, 2015 ; vs Nebraska, Feb 23, 2017 ; vs Portland, May 13, 2015 Struck out: 3, Yale, Jun 04, 2017 Sac flies: 1. at Stanford. Mar 31. 2017 Sac bunts: 1, Utah, Apr 08, 2017 ; at Stanford, Mar 31, 2017 ; Utah, May 10, 2015 At bats: 5, 5 times Stolen bases: 1, vs Portland, May 13, 2015 Caught stealing: 1, vs Northwestern, Feb 13, 2015 ; Grambling State, Feb 27.2015 Field chances: 8, Arizona, Mar 25, 2017

Putouts: 8, Arizona, Mar 25, 2017



Joe #6 Casey OF

Freshman • 6'O" • 167 • HS Bats/Throws: L/L Corvallis, Ore. Crescent Valley


2017

• Has not played.

Personal

- Major is undecided.
- Born Dec. 3, 1997.
- Son of Susan and Pat Casey.
- Father, Pat, is the head coach at Oregon State.
- Has two brothers, Jon and Brett, and one sister, Ellie.
- Aspires to be a teacher and a coach after his playing career.
- Favorite TV show is Boy Meets World.

 Chose Oregon State "to play baseball and go to school in my hometown."



Scotland #18 Church RHP

Senior • 5'9" • 190 • 2L Bats/Throws: R/R Lubbock, Texas Lubbock Cooper/Weatherford C.

2017

• Has not played.

Personal

- Majoring in human development and family science.
- Born March 14, 1995.
- Son of Robin and Dave Church.
- Has two brothers, Brittan and London.
- Enjoys hunting, fishing and any other outdoor activity in his spare time.
- Favorite professional athlete is Nolan Ryan.
- Chose Oregon State because of "the coaching staff."

Church's Career Single-Game Highs

Hits: 2, USC, Apr 24, 2015 ; vs Kansas, Feb 22, 2015 Doubles: 1, vs Oklahoma State, Feb 19, 2015 ; vs Kansas, Feb 22, 2015 Total bases: 3, vs Kansas, Feb 22, 2015 RBI: 2, vs Kansas, Feb 22, 2015 Runs scored: 2, vs Kansas, Feb 22, 2015 ; San Jose State, Mar 24, 2015 Walks: 1, San Jose State, Mar 24, 2015 Struck out: 1, 5 times Sac flies: 1, vs Kansas State, Feb 20, 2015 At bats: 4, 4 times Stolen bases: 2, San Jose State, Mar 24, 2015 Innings pitched: 6.1, at Oregon, Apr 27, 2016 Walks allowed: 3, vs Utah Valley, Feb 20, 2016 Strikeouts: 6, at Oregon, Apr 27, 2016 Batters faced: 23, at Oregon, Apr 27, 2016 Field chances: 4, at Oregon, Apr 27, 2016 ; vs Kansas State, Feb 20, 2015 Putouts: 3, at Oregon, Apr 11, 2015 ; USC, Apr 24, 2015 ; vs Oklahoma State, Feb 19, 2015

Assists: 3, at Oregon, Apr 27, 2016



2017

- Pac-12 All-Academic Honorable Mention.
- Regular season: batted .252 with eight doubles, one triple, 18 RBI and nine stolen bases.
- Went 2-for-3 with a run scored, RBI and two walks against USC (4/29).
- Went 2-for-4 with a pair of doubles, adding a run and an RBI. (4/8).
- Doubled twice, drove in two runs and scored three in a win over Arizona State (3/17).
- Posted a 2-for-5 effort in a 5-1 win over Ball State, scoring twice (3/10).
- Drove in two and scored two runs in a 2-for-4 afternoon in the second game of the doubleheader against UC Davis (3/4).
- Tripled home a run in the first in the win over Indiana (2/20).
- Doubled home the game-winner in the sixth in the season opener against Indiana (2/17).

PLAYER BIOGRAPHIES

Personal

• Majoring in business.

- Born May 4, 1995.
- Son of Raena and Timothy Donahue.
- Has one sister, Tiare, and one brother, Jordan.
- Father, Tim, played for three seasons in the Minor Leagues, from 1990-92, with the Cleveland Indians organization.
- Enjoys bodysurfing and hanging out with friends in his spare time.
- Favorite professional athlete is Kolten Wong.

• Chose Oregon State because "it was the best fit for me overall. The coaches are awesome and I would get the bext experience here."

Donahue's Career Single-Game Highs

Hits: 4, at Oregon, Apr 18, 2016 Doubles: 2. 4 times Triples: 1, 7 times Home runs: 1, San Diego State, Mar 29, 2016 Total bases: 6, at Oregon, Apr 18, 2016 ; Arizona State, Mar 20, 2016 RBI: 3, San Diego State, Mar 29, 2016 ; vs Portland, May 13, 2015 ; UCLA, May 29, 2016 Runs scored: 3, 7 times Walks: 2, 6 times Hit by pitch: 1, 6 times Struck out: 3, at UCLA, Apr 03, 2015 ; USC, Apr 24, 2015 Sac flies: 1, 5 times Sac bunts: 1, 17 times At bats: 7, Utah, May 10, 2015 ; vs Portland, May 13, 2015 Stolen bases: 2, at Utah, Apr 21, 2016 ; Portland, Mar 10, 2015 ; Oregon, May 02, 2017 Caught stealing: 1, 10 times Field chances: 10, Fresno State, Mar 08, 2015 Putouts: 5, 4 times Assists: 7, Utah, May 09, 2015 ; vs VCU, May 31, 2015



Dakota #19 Donovan RHP

Freshman • 6'6" • 219 • HS Bats/Throws: R/R

Washington, Utah Pine View

2017

• Has not played.

Personal

- Majoring in business.
- Born July 25, 1997 in St. George, Utah.
- Son of Stephanie and Jerico Donovan.
- Has one sister, Kylie.
- Great grandfather, Jack Warren, played professionally in the Cincinnati Reds organization.

Excelled academically; was a High Honor Roll Student. Also spent free time with Pine View's Peer Tutor program where he a received an award for "exemplary behavior, performance and contributions" to the school.
Chose Oregon State because of "the incredible coaching staff, the camraderie the always has, the unbelieveable community that supports the school, the history and success of the baseball and the educational opportunities available at OSU."



Brandon #37 Eisert LHP

Freshman • 6'0" • 180 • HS Bats/Throws: L/L Beaverton, Ore. Aloha

2017

• Regular season: posted a 4-0 record and 2.38 ERA over 41 2/3 innings and 19 appearances. Tallied four saves.

• Picked up his fifth win of the season after limiting Yale to four hits in 5 2/3 innings, striking out three (6/4).

• Set a season high with five scoreless innings against Abilene Christian, picking up the in to improve to 4-0 (5/26).

- Held Oregon scoreless over 2 1/3 innings of relief in the finale, picking up his fourth save of the season (5/13).
- Worked three scoreless innings of relief against Oregon, striking out four, earning his third save of the season (5/11).
- Retired all 10 batters he faced in 3 1/3 relief innings against Oregon, striking out six, and earned his second save of the season (5/2).
- Earned his first career save after recording a strikeout against UCLA to end the series finale (4/23).
- Worked three innings in relief against Utah, striking out one while allowing one run (4/8).
- Struck out nine, including eight straight at one point, in 3 1/3 innings of relief at Portland, earning his third win of the season (4/4).
- Earned his second win with a season-long three innings of relief against Stanford (4/1).
- Tossed two scoreless innings of relief in the comeback win at Saint Mary's (3/28).
- Picked up his first career win after striking out a career-best five in 2 1/3 innings of relief against Arizona (3/26).
- Worked 2 1/3 scoreless innings of relief against UC Davis (3/4).
- Made his collegiate debut in the win over Duke, striking out three in 1 1/3 innings of work (2/17).

Personal

- Major is undecided.
- Born Jan. 18, 1998 in Portland, Ore.
- Son of Kristin and Bill Eisert.
- Has one sister, Emily.
- Enjoys video games, soccer and basketball in his spare time.
- Was on National Honor Society in high school.

Eisert's Career Single-Game Highs

Innings pitched: 5.0, Abilene Christian, May 26, 2017 Walks allowed: 3, Arizona, Mar 26, 2017 Strikeouts: 9, at Portland, Apr 04, 2017 Batters faced: 19, Abilene Christian, May 26, 2017 Field chances: 3, Oregon, May 02, 2017 Putouts: 1, at Saint Mary's, Mar 28, 2017; Oregon, May 02, 2017; Abilene Christian, May 26, 2017 Assists: 2, Oregon, May 02, 2017

PLAYER BIOGRAPHIES



Max #34 Engelbrekt LHP

Redshirt Senior • 6'3" • 204 • 3L

Bats/Throws: L/L Seattle, Wash.

Bishop Blanchet

2017

• Pac-12 All-Academic First Team.

 \bullet Regular season: posted a 3-0 record and 0.49 ERA in 18 1/3 innings. Saved five games and appeared in 15 overall.

- \bullet Threw a career-long 3 2/3 innings of relief against Oregon, holding the Ducks scoreless to pick up the win (5/12).
- Tossed 1 2/3 scoreless innings of relief against Cal (5/7).

• Picked up his second win of the season after holding Saint Mary's to just one hit in two scoreless innings of relief (3/28).

• Closed out his third game of the season after striking out the side against Nebraska (2/25).

• Worked 1 2/3 scoreless innings against Indiana, picking up his second save of the season (2/20).

• Closed out the season opener against Indiana, striking out both batters he faced, for his first save of 2017 (2/17).

Personal

• Earned his degree in finance and is pursuing a Master of Business Administration.

- Son of Dianne and Mark Engelbrekt.
- Born September 30, 1993.
- Has one sister, Lily.
- Favorite professional athlete is Felix Hernandez.
- Favorite movie is Se7en and favorite TV show is The Wire.
- Chose Oregon State "because of the competitiveness of the program."

Engelbrekt's Career Single-Game Highs

At bats: 1, Abilene Christian, May 27, 2017 Innings pitched: 3.2, at Oregon, May 12, 2017 Walks allowed: 4, Arizona State, Mar 24, 2013 Strikeouts: 4, vs Kansas, Feb 28, 2016 Batters faced: 16, Seattle, May 03, 2016 Field chances: 2, at Arizona, Mar 16, 2013 ; UCLA, May 10, 2014 Putouts: 1, 5 times Assists: 1, 17 times Runners CS: 1, 5 times



Bryce #26 Fehmel RHP

Sophomore • 6'1" • 195 • 1L Bats/Throws: R/R Agoura Hills, Calif. Agoura

2017

- Pac-12 Pitcher of the Week (3/28).
- Pac-12 All-Academic Honorable Mention.
- Regular season: finished with a 4-2 record and 4.21 ERA in 12 games, 11 starts. Worked in 62 innings overall.

• Earned his fourth win of the season after limiting Washington to six hits and a run with five strikeouts in 6 2/3 innings (4/14).

• Allowed four hits and two runs in 6 1/3 innings against Utah, but did

not figure in the decision (4/8).

- Scattered three hits and three runs in eight innings against Arizona, striking out six (3/25).
- Held Arizona State to four hits and a run in eight innings to earn his third win of the season (3/17).
- Held Ball State to one hit and one walk over eight innings, striking out four, for his second win of the season (3/9).

• Struck out three over six innings against Duke, picking up his first win of the season (2/17).

Personal

- Majoring in business.
- Son of Beth and Don Fehmel
- Born December 16, 1996
- Has two brothers, Brody and Connor.
 Enjoys basketball, the beach and driving in his spare time.
- Favorite athlete is Derek Jeter and favorite movies are Lone Survivor and American Sniper.

Chose Oregon State because it's "a national powerhouse and the coaches are very welcoming."

Fehmel's Career Single-Game Highs

Innings pitched: 9.0, UCLA, May 28, 2016 Walks allowed: 5, Utah, Apr 08, 2017 Strikeouts: 6, Arizona, Mar 25, 2017 ; Stanford, May 01, 2016 ; Oregon, May 14, 2016 Batters faced: 33, UCLA, May 28, 2016 Field chances: 5, vs Ohio State, Feb 24, 2017 Assists: 3, vs Ohio State, Feb 24, 2017 Runners CS: 1, 7 times



2017

- Regular season: appeared in 13 games, all in relief, and was 1-0 with a 2.93 ERA and one save in 15 1/3 innings.
- Worked a season-long 5 2/3 innings of relief against UCLA, holding the Bruins to five hits and a run with three strikeouts (4/22).

• Earned his first career win after holding Ball State to a walk in 1 2/3 scoreless innings of relief (3/10).

• Allowed three hits and a run in three innings of relief against Duke, picking up the save in his first career collegiate appearance (2/17).

Personal

- Majoring in business.
- Born Nov. 21, 1997.
- Son of Nichole and James Gambrell.
- Has two brothers, Carter and Madison.
- After his playing career, wants to go into sports marketing.

• "The reason I chose OSU is because of the outstanding coaches and the relationships I built with them throughout the recruiting process. I was also very impressed with the facilities - they are second to none. While attending many games in California it was amazing to see the amount of fans and alumni that follow OSU baseball. The final reason is because of the family atmosphere that the coaches and players show on a daily basis. OSU has tradition, facilities, coaches, promotes family and loyalty, and expects to be Pac-12 and national champions every year. There isn't a better place." Gambrell's Career Single-Game Highs

Innings pitched: 5.2, at UCLA, Apr 22, 2017 Walks allowed: 3, at UCLA, Apr 22, 2017 Strikeouts: 3, at UCLA, Apr 22, 2017 Batters faced: 26, at UCLA, Apr 22, 2017 Field chances: 2, at UCLA, Apr 22, 2017 Putouts: 1, at UCLA, Apr 22, 2017 Assists: 1, at UCLA, Apr 22, 2017



Cadyn Grenier

Sophomore • 5'10" • 185 • 1L Bats/Throws: R/R Henderson, Nev. Bishop Gorman

MLB First-Year Player Draft

• Selected in the 21st round by the St. Louis Cardinals in the 2015 Major League Baseball First-Year Player Draft but did not sign.

2017

• All-Pac-12 Conference First Team.

• Pac-12 Player of the Week (3/21).

• Pac-12 All-Academic Second Team.

• Regular season: batted .273 with four doubles, five triples, five home runs and 30 RBI.

Homered and went 2-for-4 in a midweek matchup with Portland (5/16).
Drove in the game's only run with a single to center in the fourth inning

in the finale at Oregon (5/13). • Tallied a 1-for-2 day against Cal, adding a triple, RBI and a walk (5/7).

Hit a three-run home run and added a walk in the series finale against Utah (4/9).

• Hit a two-run home run in a 1-for-3 effort against Portland (4/4).

• Homered and went 2-for-4 with two runs scored and two RBI in the series finale at Stanford (4/2).

• Tallied a 3-for-5 day against Stanford, scoring two runs and driving in one (4/1).

• Finished the series against Arizona State with a 2-for-4 effort, driving in one (3/18).

• Tied a career-high with three hits, including his first career home run, against Arizona State (3/17).

• Went 2-for-4 in the opener at Arizona State, including a ninth-inning bunt single (3/16).

• Posted a 2-for-4 effort against Ball State, driving in a run and scoring another (3/10).

• Cleared the bases with a sixth-inning triple, the game-winning hit, in the 4-1 win in the series finale against UC Davis (3/5).

• Finished 1-for-3 in a win over UC Davis, driving in two and tripling (3/4).

• Tripled, and went 2-for-4 with a run scored and an RBI against Duke (2/19).

Personal

• Major is psychology.

• Born October 31, 1996.

• Son of Julie Souza-Grenier and Mark Grenier.

• Has one brother, Justen.

• Member of the National Honor Society and the AB Honor Roll each year of high school.

• Enjoys cooking, kayaking and hiking in his spare time.

• Favorite pro athlete is Troy Tulowitzki. Favorite movie is Ace Ventura: When Nature Calls.

• Chose Oregon State because of "baseball, great coaches and a totally different place than Las Vegas. OSU has great community support."

2017 OREGON STATE BASEBALL PLAYER BIOGRAPHIES

Grenier's Career Single-Game Highs

Hits: 3. 5 times Doubles: 1, 11 times Triples: 1, 8 times Home runs: 1, 5 times Total bases: 6, at Arizona State, Mar 17, 2017 RBI: 4, vs Kansas State, Feb 26, 2016 Runs scored: 3, vs Central Arkansas, Apr 09, 2016 Walks: 3, at Utah, Apr 22, 2016 ; vs Ball State, Feb 19, 2016 Hit by pitch: 1, 11 times Struck out: 3, at UCLA, Apr 21, 2017 ; Arizona State, Mar 18, 2016 Sac flies: 1, 4 times Sac bunts: 2. at UCLA. Apr 21. 2017 At bats: 5, 14 times Stolen bases: 1, 7 times Caught stealing: 1, 8 times Field chances: 11, Utah, Apr 08, 2017 Putouts: 4, 11 times Assists: 8, Utah, Apr 08, 2017



viicnaei	<i>"</i> IU
Gretler	IF/C
Junior • 6'2" • 175 • 2L	
Bats/Throws: R/R	
Bonney Lake, Wash.	
Bonney Lake	

#10

MLB First-Year Player Draft

• Selected in the 39th round of the 2014 MLB First-Year Player Draft by Boston but did not sign.

2017

IF

- All-Pac-12 Conference Honorable Mention.
- Pac-12 All-Academic Second Team.
- Corvallis Regional All-Tournament Team.
- Regular season: batted .304 with 10 doubles, four triples, two home runs and 27 RBI.

• Hit a three-run home run in the third and tallied a 2-for-5 night against Yale (6/4).

• Homered in the Corvallis Regional opener against Holy Cross (6/2).

• Set a career-high with three RBI and went 3-for-4 in the finale against Washington State (5/21).

• Doubled, tripled and scored a run with an RBI in a 2-for-4 effort against Portland (5/16).

• Homered in the fourth, and finished 2-for-4 with two runs and two RBI in the series opener at Oregon (5/11).

• Tied a career-high with three hits in the series opener against California (5/5).

- Homered and finished 2-for-4 against USC (4/29).
- Drove home the game-winning run with a single up the middle in the ninth inning in the series finale at UCLA (4/23).

 \bullet Drove in the game-winning run in the 10th and went 2-for-5 in the series opener at UCLA (4/21).

- \bullet Drove in a run and finished 2-for-5 with a run scored against Washington (4/14).
- Doubled twice, drove in two runs and went 3-for-5 in the win over Stanford (4/1).
- Tripled for the second consecutive game, and went 2-for-4 with two RBI in the series finale against Ball State (3/11).

 \bullet Pushed his hit streak to five games in 2-for-4 effort against UC Davis, driving in two (3/4).

• Posted his second straight 2-for-4 game in the win over Ohio State, adding a double with an RBI and a run scored (2/26).

• Drove home a run with a seventh-inning double, finishing 1-for-3, against Ohio State (2/24).

PLAYER BIOGRAPHIES

Personal

- Majoring in finance.
- Born January 1, 1996.
- Son of Nancy and Jim Gretler.
- Has one brother, Mathew.
- Was on National Honor Society during his high school tenure.
- Favorite professional athletes are Derek Jeter and Russell Wilson.
- Chose Oregon State because of "the coaching staff."

Gretler's Career Single-Game Highs

Hits: 3, 4 times Doubles: 2, at Stanford, Apr 01, 2017 Triples: 1, 4 times Home runs: 1, 5 times Total bases: 5, 6 times RBI: 3, Yale, Jun 04, 2017 ; Washington State, May 21, 2017 Runs scored: 2, 4 times Walks: 2.5 times Hit by pitch: 1, at San Diego, Mar 05, 2016 ; UC Davis, Mar 05, 2017 ; Oregon, May 15, 2016 Struck out: 3, at Oregon, Apr 11, 2015 ; at Washington, Apr 30, 2015 ; vs Portland, May 13, 2015 Sac flies: 1, 4 times Sac bunts: 1, 13 times At bats: 6, Utah, Apr 08, 2017 ; vs Portland, May 13, 2015 Stolen bases: 2, vs Kansas State, Feb 26, 2016 Caught stealing: 1, Utah, May 10, 2015 ; Abilene Christian, May 25, 2017

Field chances: 13, Abilene Christian, May 25, 2017 Futouts: 13, Abilene Christian, May 25, 2017 ; UCLA, May 27, 2016 Putouts: 13, Abilene Christian, May 25, 2017

Assists: 5, Grambling State, Feb 28, 2015 ; Utah, May 10, 2015 ; Abilene Christian, May 26, 2017



MLB First-Year Player Draft

• Selected in the 25th round of the 2014 MLB First-Year Player Draft by Cleveland but did not sign.

2017

- All-Pac-12 Conference First Team.
- Pac-12 Player of the Week (3/28).
- CoSIDA Academic All-District 8.
- Pac-12 All-Academic Honorable Mention.
- Corvallis Regional All-Tournament Team.

• Regular season: batted .317 with 12 doubles, five home runs and 29 RBI, adding seven stolen bases.

• Hit his team-leading sixth home run of the season in the third inning against Yale, and finished 2-for-3 with three RBI (6/3).

• Hit a two-run home run in the first against California (5/6).

 \bullet Homered in the first, doubled and finished 2-for-4 with three runs batted in against USC (4/30).

• Went 2-for-4 in the opener at Washington, driving in a run in the ninth (4/13).

 \bullet Homered and went 1-for-2 with an RBI and two walks in the series finale against Utah (4/9).

 \bullet Set a career-high with four hits, and drove in four, in the win over Stanford (4/1).

• Posted a 3-for-5 effort against Arizona in the series finale, driving in one, scoring two runs and doubling (3/26).

• Drove in the game-winning run in the ninth in the series opener against

Twitter.com/BeaverBaseball Instagram.com/BeaverBaseball Facebook.com/OregonStateBaseball

Arizona (3/24).

- Doubled twice and tallied three hits for the second consecutive game in the series finale against Arizona State (3/18).
- Went 3-for-6, tying a career-high for hits, and drove in a run against Arizona State (3/17).
- Hit a fifth-inning solo home run in the series finale against Ball State (3/11).

• Homered in the first and finished 2-for-4 in a 5-2 win over Nebraska (2/25).

• Went 3-for-4, driving in three, with a double, two runs scored and a walk in the win over Nebraska (2/23).

• Doubled, drove in two and went 2-for-4 against Duke (2/19).

Personal

- Majoring in business.
- Born August 11, 1996 in Honolulu.
- Son of Kaleka and Kenny Harrison.
- Has four siblings: Kaleo, Kalae, Kaikea and Kahaku.

• Father, Kenny, played collegiate baseball at Hawai'i and later professionally in the Pittsburgh Pirates system. He was a 1993 All-American at Hawai'i. He also competed in Japan.

• Mother, Kaleka, played college soccer at Colorado.

• Enjoys going to the beach, bodyboarding and bodysurfing in his spare time.

• Chose Oregon State because "I loved everything about it. It's an amazing baseball program, with amazing coaches and facilities. It felt like the right fit. It's a great college town and beautiful school. I felt very comfortable being here."

Harrison's Career Single-Game Highs

Hits: 4, at Stanford, Apr 01, 2017 Doubles: 2, 4 times Triples: 2, Central Arkansas, Apr 08, 2016 Home runs: 2, vs Portland, May 13, 2015 Total bases: 9, vs Portland, May 13, 2015 RBI: 5, vs Kansas, Feb 22, 2015 Runs scored: 4, Grambling State, Feb 28, 2015 Walks: 3, at Oregon, Apr 18, 2016 Hit by pitch: 2, Grambling State, Feb 28, 2015 Struck out: 3, 6 times Sac flies: 1, 16 times At bats: 6, 5 times Stolen bases: 2, at Arizona State, Mar 17, 2017 Caught stealing: 1, vs Indiana, Feb 20, 2017 ; Arizona State, Mar 20, 2016 ; at Oregon, May 12, 2017 Field chances: 17, Ball State, Mar 11, 2017 ; Utah, May 10, 2015 Putouts: 16, Ball State, Mar 11, 2017 Assists: 3, Washington, Apr 01, 2016 ; Utah, May 10, 2015 Runners CS: 1, UC Davis, Mar 04, 2017 ; Portland, Mar 10, 2015



2017

- Pac-12 Pitcher of the Week (2/21).
- Pac-12 Pitcher of the Week (4/24).
- Pac-12 Pitcher of the Week (5/8).
- Collegiate Baseball All-America First Team.
- All-Pac-12 Conference First Team.
- Pac-12 All-Academic Honorable Mention.
- Golden Spikes Award Semifinalist.

• College Baseball Hall of Fame National Collegiate Pitcher of the Year Finalist.

• Dick Howser Trophy Semifinalist.

• Corvallis Regional All-Tournament Team.

 \bullet Regular season: Made 15 starts, going 10-1 with a national low 0.81 ERA in 111 1/3 innings. Struck out 120 and held opponents to a .177 batting average.

• Won his 11th game of the season with seven shutout innings against Yale, striking out eight (6/3).

 \bullet Closed out the regular season with eight shutout innings against Abilene Christian for his 10th win of the year (5/25).

• Scattered seven hits and a run with seven strikeouts in six innings at Oregon, picking up his eighth win (5/11).

• Set a career-best with 12 strikeouts over eight shutout innings against California, earning his seventh win of the season (5/5).

• One-hit USC over eight innings, allowing one run with seven strikeouts, to earn his sixth win (4/28).

• Held UCLA to two hits and three walks, with 10 strikeouts, in 7 1/3 innings, but did not get the win (4/21).

• Threw his second career complete game, holding Stanford to four hits and a run, for the win in the season opener (3/31).

• Earned his fourth win of the season after holding Arizona State to two hits and two walks in the Pac-12 opener. Struck out eight (3/16).

 \bullet Struck out 11 and held Ball State to just two hits in eight innings for his third win of the season (3/10).

• Allowed just three hits over eight innings, and struck out 10 UC Davis batters, to earn the win, improving to 2-0 (3/4).

• Scattered seven hits over seven innings, striking out four, to earn the win against Nebraska (2/23).

• Struck out a career-high 11 over 5 2/3 innings, and allowed just four hits, but did not figure in the decision in the 2017 opener against Indiana (2/17).

Personal

- Majoring in speech communication.
- Born February 3, 1996.
- Son of Meri Lee and Mark Heimlich.
- Favorite professional athlete is Clayton Kershaw.
- Favorite movie is The Dark Knight.
- Chose Oregon State because of "the coaches."

Heimlich's Career Single-Game Highs

Innings pitched: 9.0, at Stanford, Mar 31, 2017 ; Washington State, May 19, 2017 ; UCLA, May 29, 2016 Walks allowed: 5, at USC, May 21, 2016 Strikeouts: 12, California, May 05, 2017 Batters faced: 36, Washington State, May 19, 2017 Field chances: 4, at Utah, Apr 22, 2016 ; Washington State, Mar 22,

2015 Putouts: 2, vs Nebraska, Feb 23, 2017 Assists: 4, Washington State, Mar 22, 2015

Runners CS: 2, vs Oklahoma, Feb 21, 2015 ; vs Utah, Feb 22, 2016



Mitch #23 Hickey RHP

Junior • 6'O" • 184 • 2L Bats/Throws: R/R Morgan Hill, Calif. Live Oak

2017

• Regular season: appeared in seven games, all in relief, posting a 4.91 ERA in 3 2/3 innings.

• Tossed a scoreless inning of relief against Washington, striking out two (4/14).

• Earned his first save of the season with 2/3 of an inning in the ninth in the series finale against Utah (4/9).

Personal

- Majoring in marketing.
- Born November 11, 1995 in San Jose, Calif.
- Son of Valerie and Michael Hickey.
- Has two sisters, Jamie and Erica, and one brother, Trevor.
- Member of Honor Roll each of his year's at Live Oak.
- Favorite TV show is The Office and favorite professional athlete is Nolan Ryan.

• Chose Oregon State because it was "the best option for success on and off the field. The coaching staff is the best."

Hickey's Career Single-Game Highs

Innings pitched: 2.1, vs New Mexico, Feb 16, 2015

Walks allowed: 3, Grambling State, Feb 27, 2015 ; Utah, May 10, 2015 Strikeouts: 3, at Washington, Apr 30, 2015 ; vs Oklahoma State, Feb 19, 2015

Batters faced: 10, San Diego State, Mar 28, 2016

Field chances: 2, Ball State, Mar 11, 2017

Putouts: 1, Grambling State, Feb 27, 2015 ; at Arizona State, Mar 13, 2015

Assists: 1, 7 times

Runners CS: 1, vs Northwestern, Feb 13, 2015 ; vs New Mexico, Feb 16, 2015 ; Oregon, May 19, 2015



2017

• Regular season: batted .278 with two doubles, one triple and three RBI.

- Tallied his first career multi-hit (two) and multi-RBI (three) games against Abilene Christian in a 2-for-3 effort (5/25).
- Recorded his first career hit, going 1-for-3 against Washington State (5/20).
- Scored the game-winning run from second on a wild pitch against Arizona (3/25).

Personal

- Majoring in business.
- Born Sept. 23, 1997.
- Son of Julia and Pat Jones.
- Has two sisters, Jenna and Jasmine, and one brother, PJ.
- PJ played collegiately at Washington State and who is currently in the Seattle Mariners organization.
- Enjoys listening to music, hiking and ping pong in his spare time.
- Favorite TV show is Criminal Minds and favorite move is the The Lion King.
- Chose Oregon State because of "the beautiful campus, it feels like home and because of the tremendous baseball program."

PLAYER BIOGRAPHIES

Jones' Career Single-Game Highs

Hits: 2, Abilene Christian, May 25, 2017 Doubles: 1, Holy Cross, Jun 02, 2017 ; Abilene Christian, May 25, 2017 ; Abilene Christian, May 28, 2017 Triples: 1, Abilene Christian, May 25, 2017 Total bases: 5, Abilene Christian, May 25, 2017 RBI: 3, Abilene Christian, May 25, 2017 Runs scored: 3, Abilene Christian, May 27, 2017 Walks: 2, Abilene Christian, May 27, 2017 Struck out: 1, Utah, Apr 08, 2017 ; Ball State, Mar 11, 2017 At bats: 3, 4 times Stolen bases: 1, Arizona, Mar 25, 2017 ; Abilene Christian, May 26, 2017

Stolen bases: 1, Arizona, Mar 25, 2017 ; Abilene Christian, May 26, 2017 Field chances: 5, Utah, Apr 08, 2017 ; Abilene Christian, May 28, 2017 Putouts: 5, Utah, Apr 08, 2017 ; Abilene Christian, May 28, 2017



Steven#4KwanOFSophomore • 5'8" • 169 • 1LBats/Throws: L/L

Fremont, Calif. Washington

2017


- All-Pac-12 Conference Honorable Mention.
- Pac-12 All-Academic Honorable Mention.
- Corvallis Regional Most Outstanding Player.
- Corvallis Regional All-Tournament Team.
- Regular season: batted .307 with five doubles, one triple, one home run and 13 RBI with six stolen bases.
- Tied a career-high with four hits, going 4-for-5, with a run and an RBI against Yale (6/3).
- Doubled, tripled, scored two runs and walked once in a 2-for-4 night against Portland (5/16).
- Tallied a 1-for-4 night against Oregon, driving in three and adding a double (5/12).
- Hit his first career home run, a grand slam, in the sixth inning against California (5/6).
- Drove in two runs with a seventh-inning single and went 3-for-4 in the series finale at Washington (4/15).
- Drove in the game-winning run with a single in the ninth in the series opener against Utah (4/7).
- \bullet Tied a career-best with four hits and was also intentionally walked, in the win over Stanford (4/1).
- Tallied a 2-for-4 day at Saint Mary's, scoring a run (3/28).
- Posted a 2-for-4 effort in the series-opening win over Ball State (3/9).
- Opened the season with a 2-for-4 effort against Indiana (2/17).

Personal

- Majoring in business.
- Born September 5, 1997 in Los Gatos, Calif.
- Son of Jane and Raymond Kwan.
- Has one brother, Ryan, and one sister, Christine.
- Enjoys dodgeball, wiffle ball and snowboarding in his spare time.
- Favorite athlete is Buster Posey.
- Favorite move is Benchwarmers.
- Chose Oregon State because it's a "prestigious program with a beautiful campus."

Kwan's Career Single-Game Highs

Hits: 4, at Stanford, Apr 01, 2017; at Yale, Jun 03, 2017; vs Portland, May 10, 2016 Doubles: 1, 7 times Triples: 1, Oregon, May 13, 2016 ; vs Portland, May 16, 2017 ; UCLA, May 27, 2016 Home runs: 1, California, May 06, 2017 Total bases: 5, vs Portland, May 10, 2016 ; vs Portland, May 16, 2017 RBI: 4, California, May 06, 2017 Runs scored: 2, 6 times Walks: 3, USC, Apr 30, 2017 Hit by pitch: 1, 4 times Struck out: 2, vs Ball State, Feb 19, 2016 ; UC Davis, Mar 04, 2017 Sac bunts: 2, UC Davis, Mar 04, 2017 At bats: 5, 6 times Stolen bases: 2, at UCLA, Apr 23, 2017 Caught stealing: 1, Arizona State, Mar 19, 2016 ; Oregon, May 14, 2016 ; Washington State, May 20, 2017 Field chances: 6, Arizona State, Mar 19, 2016 Putouts: 6, Arizona State, Mar 19, 2016 Assists: 1, UC Davis, Mar 05, 2017 ; at USC, May 20, 2016



Trevor	#11
Larnach	OF
Sophomore • 6'4" • 213 • 1L Bats/Throws: L/R Pleasant Hill, Calif. College Park	

MLB First-Year Player Draft

• Selected in the 40th round by the San Diego Padres in the 2015 Major League Baseball First-Year Player Draft but did not sign.

2017

- All-Pac-12 Conference Honorable Mention.
- Pac-12 All-Academic Honorable Mention.
- Corvallis Regional All-Tournament Team.
- \bullet Regular season: batted .294 with 14 doubles, three home runs and 36 RBI.
- Posted a 2-for-4 night against Yale, doubling with two runs, a walk and an RBI (6/3).
- Hit a three-run home run in the sixth and went 2-for-4 with a walk against Abilene Christian (5/26).

• Tallied a 2-for-3 day against Washington State in the series finale, adding an RBI and a walk (5/21).

• Hit his second home run of the season, in the fifth, and finished 2-for-4 against Portland (5/16).

• Extended his hit streak to 10 games with 2-for-5 effort against Arizona in the series finale, scoring a run and driving in two (3/26).

 \bullet Drove in three and went 1-for-2 with a walk against Arizona State (3/17).

• Set a career-high with three hits, including a double, and walked twice in the series finale versus Ball State (3/11).

- Drove in three and went 1-for-3 in a 5-1 win over Ball State (3/10).
- Walked twice and doubled in the series-opening win over Ball State (3/9).

• Hit his first career home run and went 2-for-3 with two runs scored in the win over Indiana (2/20).

Personal

- Majoring in business.
- Born February 26, 1997 in Walnut Creek, Calif.
- Son of Jeannine and Adam Larnach.
- Has three brothers, Brett, Ryan and Adam, and one sister, Victoria.
- Enjoys basketball and any other physical activities in his spare time.

Twitter.com/BeaverBaseball Instagram.com/BeaverBaseball Facebook.com/OregonStateBaseball

2017 OREGON STATE BASEBALL PLAYER BIOGRAPHIES

• Favorite pro athlete is Barry Bonds.

• Favorite TV channel is the MLB Network.

• Chose Oregon State because it "has a beautiful campus with a great baseball program. They have great coaches and a great community and OSU has an awesome gameday atmosphere."

Larnach's Career Single-Game Highs

Hits: 3, Ball State, Mar 11, 2017 Doubles: 1, 17 times Home runs: 1, vs Indiana, Feb 20, 2017 ; vs Portland, May 16, 2017 ; Abilene Christian, May 26, 2017 Total bases: 5, vs Indiana, Feb 20, 2017 ; vs Portland, May 16, 2017 ; Abilene Christian, May 26, 2017 RBI: 3, Ball State, Mar 10, 2017 ; at Arizona State, Mar 17, 2017 ; Abilene Christian, May 26, 2017 Runs scored: 2, 6 times Walks: 2, 6 times Hit by pitch: 1, 6 times Struck out: 3, at Stanford, Apr 01, 2017 ; at Arizona State, Mar 18, 2017 Sac flies: 1, 5 times Sac bunts: 1, at Oregon, May 12, 2017 At bats: 6, at Stanford, Apr 01, 2017 Stolen bases: 1, at Arizona State, Mar 16, 2017 Caught stealing: 1, Abilene Christian, May 28, 2017 Field chances: 5, at USC, May 20, 2016 Putouts: 5, at USC, May 20, 2016



Nick #3 Madrigal IF

Sophomore • 5'7" • 161 • 1L Bats/Throws: R/R Elk Grove, Calif. Elk Grove

MLB First-Year Player Draft

• Selected in the 17th round by the Cleveland Indians in the 2015 Major League Baseball First-Year Player Draft but did not sign.

2017

- Pac-12 Player Of The Year.
- Pac-12 Defensive Player Of The Year.
- All-Pac-12 Conference First Team.
- Pac-12 All-Defensive Team.
- Pac-12 Player Of The Week (April 3).
- Pac-12 All-Academic Honorable Mention.
- Golden Spikes Award Semifinalist.

• Regular season: batted .377 with 18 doubles, two triples, four home runs and 31 RBI. Also stole 15 bases in 17 attempts.

• Went 4-for-4 - all hits were bunt singles - and scored a run with a walk against Yale (6/4).

• Doubled, homered, drove in a career-high five runs, finishing 2-for-5 in the series finale against Washington State (5/21).

• Tied a career-best with four hits, adding three runs and two RBI with a double, against California (5/6).

• Tallied a 3-for-5 effort in the series opener against Cal (5/5).

• Doubled, went 2-for-4, walked and scored three runs in the series finale against USC (4/30).

• Doubled, tripled, went 3-for-5 and scored both of OSU's runs in the opener at Washington (4/13).

• Scored a run, doubled and drove in a run in a 3-for-4 day in the series finale against Utah (4/9).

Doubled, tripled and scored a run in a 2-for-7 effort against Utah (4/8).
Drove in three and finished 3-for-7 with to runs scored against Stanford (4/1).

• Drove in the game-winning runs via a single in the ninth and finished

- 2-for-5 in the comeback over Saint Mary's (3/28).
- Pushed his hit streak to 13 games by going 2-for-5 with a run, two doubles and an RBI in the series finale against Arizona (3/26).
- Set a career high with four runs and finished 3-for-4 with two walks and a double against Arizona State (3/17).
- Extended his hit streak to six games with a 2-for-5 night in a 5-1 win over Ball State (3/10).
- Hit a solo home run to open the first, and went 2-for-5 with two runs scored and two RBI in a 5-0 win over Ball State (3/10).
- Homered, walked twice and went 1-for-3 with two runs scored against UC Davis (3/4).
- Tallied a 3-for-4 day against Nebraska, scoring three runs, doubled and walked (2/23).
- Went 2-for-4 and scored a run in the win over Indiana (2/20).

• Hit a three-run home run in the second and finished 3-for-4 with a run scored against Duke (2/17).

Personal

- Majoring in sociology.
- Born March 5, 1997 in Sacramento, Calif.
 Son of Angie Day and Mike Madrigal.
- Has three brothers, Ty, Zack and Brooks, and one sister, Emma.
- Enjoys fishing and playing ping pong in his spare time.
- Favorite athlete is Jose Altuve. Favorite movie is Lone Survivor.
- Chose Oregon State because a "baseball atmosphere that is unbe-
- lieveable. Oregon State has the best fans and coaches in the nation."

Madrigal's Career Single-Game Highs

Hits: 4. 4 times Doubles: 2, Arizona, Mar 26, 2017 Triples: 1, 7 times Home runs: 1, 5 times Total bases: 6, 5 times RBI: 5, Washington State, May 21, 2017 Runs scored: 4, at Arizona State, Mar 17, 2017 Walks: 3, Washington State, May 19, 2017 Hit by pitch: 1, 7 times Struck out: 1, 26 times Sac flies: 1, 5 times Sac bunts: 1, 18 times At bats: 7, at Stanford, Apr 01, 2017 ; Utah, Apr 08, 2017 Stolen bases: 2, at Utah, Apr 22, 2016 Caught stealing: 1, 4 times Field chances: 12, Utah, Apr 08, 2017 Putouts: 8, Utah, Apr 08, 2017 Assists: 9, vs Duke, Feb 19, 2017 ; at Arizona, May 07, 2016



Tyler#7MaloneIFFreshman • 5'10" • 183 • HSBats/Throws: L/RRoseville, Calif.Woodcreek

2017

- Regular season: batted .273 with five RBI.
- \bullet Came off the bench and finished with a 2-for-2 day against California, driving in two (5/7).
- Drove home the game-tying run in the eighth inning via a sacrifice fly in the series finale at UCLA (4/23).
- Posted his first career two-hit game in the comeback win over Saint Mary's (3/28).
- Drove in the game-winning run, in the third inning, in the finale versus Arizona State via a groundout (3/18).
- \bullet Tallied his first career hit in the finale versus Ball State (3/11).

PLAYER BIOGRAPHIES

Personal

- Major is undecided.
- Born Nov. 4, 1997.
- Son of Angela and Todd Malone.
- Has one brother, Zack.
- Father, Todd, played in the New York Yankees organization.
- On National Honor Society in high school and earned the Student-Athlete Award from the U.S. Army.
- Aspires to be a high school teacher after his playing career because he'd also like to coach.
- Favorite professional athlete is Robinson Cano.
- Chose Oregon State because of "the coaching staff, the college town feel, the baseball reputation along with the fan support and the fact OSU is in the Pac-12."

Malone's Career Single-Game Highs

Hits: 2, at Saint Mary's, Mar 28, 2017 ; California, May 07, 2017 Total bases: 2, at Saint Mary's, Mar 28, 2017 ; California, May 07, 2017 RBI: 2, California, May 07, 2017 Runs scored: 2, Abilene Christian, May 27, 2017 Walks: 1, 10 times Hit by pitch: 1, at Stanford, Apr 01, 2017 Struck out: 1, 5 times Sac flies: 1, at UCLA, Apr 23, 2017 At bats: 3, 4 times Stolen bases: 1, Abilene Christian, May 27, 2017 Caught stealing: 1, at Stanford, Apr 01, 2017 Field chances: 10, Abilene Christian, May 26, 2017 Putouts: 10, Abilene Christian, May 26, 2017 Assists: 2, Abilene Christian, May 27, 2017



Christian #20 Martinek LHP

R. Sophomore • 6'4" • 234 • 1L Bats/Throws: L/L Beaverton, Ore. Jesuit

2017 • Has not played.

Personal

- Majoring in digital communication arts.
- Born October 4, 1995.
- Son of Brenda and Brian Martinek.
- Has two sisters, Erin and Danielle, and one brother, Taylor.
- Enjoys playing with his dog and driving his car in his spare time.
- Chose Oregon State because "Oregon State has been there for me. When I met the coaches and walked around the campus, I fell in love with Oregon State. It's a very family-oriented program with a great atmosphere. That's the type of program I wanted to be in and that's what I found at Oregon State."

Martinek's Career Single-Game Highs

Innings pitched: 1.0, at Oregon, Apr 27, 2016; at California, Mar 24, 2016 Walks allowed: 1, at Oregon, Apr 18, 2016 Strikeouts: 1, at Oregon, Apr 27, 2016 ; at USC, May 21, 2016 Batters faced: 5, at Oregon, Apr 27, 2016



George #13 Mendazona IF Freshman • 5'11" • 176 • HS

Bats/Throws: L/R Madras, Ore. Ridgeview

2017

• Has appeared in 13 games, three starts, with 10 at bats, one run and one RBI.

Personal

- Maior is undecided.
- Born Aug. 31, 1997 in Corvallis, Ore.
- Son of Jeanne and Mike Mendazona.
- Has one sister, Rachel.
- Grandfather Jim Jarvis played basketball, baseball and golf at Oregon State. Grandfather Henry Mendazona played baseball at Oregon State
- Enjoys golf, fly fishing and FIFA in his spare time.
- Aspires to go into sports broadcasting after his playing career.
- Favorite professional athlete is Chase Utley.
- Chose Oregon State because "my family went here, it has a great baseball program and I have great friends that go to OSU."

Mendazona's Career Single-Game Highs

RBI: 1, USC, Apr 30, 2017 Runs scored: 1, UC Davis, Mar 04, 2017 Walks: 1, UC Davis, Mar 04, 2017 Hit by pitch: 1, USC, Apr 30, 2017 Struck out: 1, at Arizona State, Mar 17, 2017 ; California, May 05, 2017 ; Washington State, May 21, 2017 At bats: 2, vs Indiana, Feb 20, 2017 ; Washington State, May 21, 2017 Field chances: 1, 6 times Putouts: 1, vs Indiana, Feb 20, 2017 Assists: 1, 5 times



2017

- All-Pac-12 Conference Honorable Mention
- Pac-12 Pitcher of the Week (4/10)

• Regular season: made 24 apperances, all in relief, and posted a 6-1 record with a 1.39 ERA in 45 1/3 innings. Held opponents to a .186 average and saved six games.

- Earned his sixth win with 2 2/3 scoreless innings of relief against Portland (5/16).
- Worked a career-long 6 2/3 innings, allowing two hits and a run, to earn the win in extra innings against Utah (4/8).
- Struck out a season-best five in 21/3 innings of relief against Portland for his third save of the season (4/4).
- Picked up his second save after a perfect ninth against Saint Mary's, striking out two (3/28).

 \bullet Earned the save with three scoreless innings against Ball State, striking out two (3/10).

• Picked up his first career win after throwing four scoreless innings in relief against UC Davis, facing one over the minimum (3/5).

• Worked three scoreless innings against Nebraska, striking out three while allowing two hits (2/25).

• Tossed two scoreless innings against Indiana, scattering two hits while striking out one (2/20).

• Made his collegiate debut in the opener against Indiana, striking out three in 2 1/3 innings of relief (2/17).

Personal

• Major is undecided.

- Born March 4, 1997 in Corona, Calif.
- Son of Jennifer and Michael Mulholland.
- Has two sisters, Devin and Cori.
- Enjoys ping pong, biking and fishing in his spare time.
- Favorite TV show is The Office.

• Wants to go into sports marketing or become a lawyer after his playing career.

• Chose Oregon State because "I felt that Oregon State would give me the best possible opportunity to better myself as a student as well as a baseball player. And to achieve the goal of winning the College World Series."

Mulholland's Career Single-Game Highs

Innings pitched: 6.2, Utah, Apr 08, 2017 Walks allowed: 3, Utah, Apr 08, 2017 Strikeouts: 5, at Portland, Apr 04, 2017 Batters faced: 24, Utah, Apr 08, 2017 Field chances: 1, 9 times Putouts: 1, USC, Apr 29, 2017 ; Washington State, May 21, 2017 Assists: 1, 7 times



Tommy #40 Paul BHP

Sophomore • 6'6" • 206 • 1L

Bats/Throws: R/R Sherwood, Ore. Sherwood

2017

• Appeared in two games, both in relief, and went 0-0 with a 4.50 ERA in two innings.

Personal

- Majoring in business.
- Born June 10, 1997.
- Son of Marianne and Eric Paul.
- Has one brother, Charlle, and one sister, Katie.
- Member of National Honor Society and the Honor Roll in high school.
- Enjoys fly fishing in his spare time.
- Favorite pro athlete is Felix Hernandez and favorite movie is Black Hawk Down.

• Chose Oregon State because "it has always been a dream of mine to play D-1 baseball at Oregon State."

Paul's Career Single-Game Highs

Innings pitched: 3.0, vs Portland, May 10, 2016 Walks allowed: 3, Central Arkansas, Apr 10, 2016; vs Utah Valley, Feb 20, 2016

Strikeouts: 4, vs Utah Valley, Feb 20, 2016

Batters faced: 11, vs Utah Valley, Feb 20, 2016 ; vs Portland, May 10, 2016 Field chances: 2, vs Ohio State, Feb 24, 2017 Putouts: 1, Stanford, Apr 30, 2016 ; vs Ohio State, Feb 24, 2017 Assists: 1, vs Ohio State, Feb 24, 2017 ; vs Portland, May 10, 2016 Runners CS: 1, vs William & Mary, Mar 05, 2016 ; San Diego State, Mar 29, 2016



MLB First-Year Player Draft

• Selected in the 39th round of the 2014 MLB First-Year Player Draft by Arizona but did not sign.

2017

- Pac-12 All-Academic Honorable Mention.
- Regular season: made five appearances, including three starts, and went 3-0 with a 0.51 ERA in 17 2/3 innings. Earned one save and held opponents to a .175 average.
- Closed out the regular season with six scoreless innings against Abilene Christian, striking out five, for his third win of the year (5/27).
- Earned his second win of the season after limiting Washington State to three hits and a walk in 5 2/3 scoreless innings (5/21).
- Started, and held Oregon to a hit and an unearned run, with five strikeouts, in three innings (5/12).
- Made his season debut in the series opener versus USC, facing two batters to earn his first career save (4/28).

Personal

- Majoring in finance.
- Born July 27, 1995 in Puyallup, Wash.
- Son of Kim and Mark Rasmussen.
- Has one sister, Kendle.
- Enjoys fishing and hanging out in his spare time.
- Was on the Honor Roll at Mt. Spokane all four years.
- Chose Oregon State because it's "a great program, a great campus and a great environment to achieve both on and off the field goals."

Rasmussen's Career Single-Game Highs

Innings pitched: 9.0, Washington State, Mar 21, 2015 ; California, May 23, 2015

Walks allowed: 4, 4 times Strikeouts: 12, San Francisco, Mar 11, 2016 Batters faced: 33, USC, Apr 25, 2015 Field chances: 3, 5 times Putouts: 2, Arizona State, Mar 18, 2016 ; Abilene Christian, May 27, 2017 Assists: 3, Fresno State, Mar 07, 2015 ; vs VCU, May 31, 2015 Runners CS: 1, 6 times

PLAYER BIOGRAPHIES



Adley #35 Rutschman C/IF

Freshman • 6'2" • 208 • HS Bats/Throws: S/R Sherwood, Ore. Sherwood

MLB First-Year Player Draft

 \bullet Selected in the 40th round of the 2016 MLB First-Year Player Draft by Seattle but did not sign.

2017

- All-Pac-12 Conference Honorable Mention.
- Corvallis Regional All-Tournament Team.

• Regular season: batted .240 with six doubles, one triple, two home runs and 29 RBI.

• Tallied a 2-for-4 night against Holy Cross, adding a double and RBI (6/2).

• Equaled a season-high with three hits, adding a run and RBI, against Washington State (5/20).

• Homered in the fourth, and tied a season-best with three hits, driving in two, in the series opener at Oregon (5/11).

• Drove in two runs via a sac fly and then a single in the series finale against California (5/7).

• Tied a career-best with three RBI in the opener against Cal, going 2-for-4 with a double (5/5).

• Tallied a 2-for-4 effort against Oregon, driving in one (5/2).

- Drove home two with an eighth-inning single in the series finale against USC (4/30).

• Tallied his second career three-hit game, doubling and driving in a run against Washington (4/14).

• Hit a sac fly in the 16th inning to drive in the game-winning run against Utah (4/8).

• Drove a pinch-hit single into left in the sixth inning at Portland, driving in two, including the game-winning run (4/4).

• Hit his first career home run and drove in a season-best three runs in the series finale at Stanford (4/2).

• Tallied a 2-for-5 effort against Stanford, scoring two runs (4/1).

• Hit his first career triple, driving in a run, in the series finale versus Ball State (3/11).

• Doubled twice, scored two runs, drove in one run and went 3-for-5 in the second game of a DH against UC Davis (3/4).

• Posted his first career multi-hit game, against Nebraska, going 2-for-4 with a run in the win (2/23).

• Recorded his first career hit, RBI and two runs scored in the win over Duke (2/19).

Personal

Major is undecided.

- Born Feb. 6, 1998 in Portland, Ore.
- Son of Carol and Randy Rutschman.
- Has one sister, Josie.

• Father, Randy, played collegiately at Linfield. Grandfather, Ad, was head football coach at Linfield until 1991.

• Enjoys golf and fishing in his spare time.

• Member of the National Honor Society in high school.

• Chose Oregon State because of "great coaching, the town and the school."

Rutschman's Career Single-Game Highs

Hits: 3. 4 times Doubles: 2, UC Davis, Mar 04, 2017 Triples: 1, Ball State, Mar 11, 2017 Home runs: 1, at Stanford, Apr 02, 2017 ; at Oregon, May 11, 2017 Total bases: 6, at Oregon, May 11, 2017 RBI: 3, at Stanford, Apr 02, 2017 ; California, May 05, 2017 Runs scored: 2, 7 times Walks: 2, 4 times Hit by pitch: 1, vs Ohio State, Feb 26, 2017; Yale, Jun 04, 2017; Washington State, May 21, 2017 Struck out: 2, 6 times Sac flies: 1. 6 times Sac bunts: 1, at Stanford, Apr 02, 2017 ; at Washington, Apr 13, 2017 At bats: 5, 6 times Stolen bases: 1, 5 times Field chances: 17, vs Indiana, Feb 17, 2017 Putouts: 16, vs Indiana, Feb 17, 2017 Assists: 4, Ball State, Mar 11, 2017 Runners CS: 2, California, May 06, 2017



Zak #16 Taylor C/IF

Sophomore • 6'2" • 204 • 1L Bats/Throws: R/R Sherwood, Ore. Sherwood

2017

- Regular season: batted .232 with two doubles and six RBI.
- Drove home two on a double in the sixth against Arizona (3/25).
- Walked once and finished 1-for-3 in the finale versus Arizona State (3/18).

Personal

- Majoring in psychology.
- Born September 6, 1996 in Tualatin, Ore.
- Son of Holly and Mo Taylor.
- Was on National Honor Society and the Honor Roll in high school.
- Enjoys golf in his spare time.
- Favorite pro athlete is Miguel Cabrera.
- Favorite move is Bull Durham.

• Chose Oregon State because it's "an outstanding baseball program, to get a great education and it is close to home."

Taylor's Career Single-Game Highs

Hits: 2, Arizona, Mar 25, 2017 Doubles: 1, vs Duke, Feb 17, 2017 ; Arizona, Mar 25, 2017 Total bases: 3, Arizona, Mar 25, 2017 RBI: 2, at Stanford, Apr 01, 2017 ; Arizona, Mar 25, 2017 Runs scored: 2, at Stanford, Apr 02, 2017 ; Arizona, Mar 26, 2017 Walks: 1, 4 times Hit by pitch: 1, vs Duke, Feb 17, 2017 ; vs Kansas State, Feb 26, 2016 Struck out: 2, Utah, Apr 07, 2017 ; at UCLA, Apr 22, 2017 ; at Oregon, May 13, 2017 Sac flies: 1, vs Duke, Feb 19, 2017 ; vs Kansas, Feb 27, 2016 Sac bunts: 1, at Stanford, Apr 02, 2017 At bats: 4, 6 times Field chances: 14, at Stanford, Mar 31, 2017 Putouts: 13, at Stanford, Mar 31, 2017 Assists: 2, Utah, Apr 07, 2017

2017 OREGON STATE BASEBALL PLAYER BIOGRAPHIES



Jake #44 Thompson RHP

R. Junior • 6'2" • 201 • 3L Bats/Throws: R/R Florence, Ore.

Siuslaw

MLB First-Year Player Draft

• Selected in the 34th round of the 2013 MLB First-Year Player Draft by the Chicago Cubs but did not sign.

2017

- All-Pac-12 Conference First Team.
- NCBWA National Pitcher of the Month for April (5/8).
- Pac-12 Pitcher of the Week (3/21).
- Pac-12 Pitcher of the Week (5/22).
- Collegiate Baseball All-America First Team.
- Pac-12 Conference First Team.
- CoSIDA Academic All-America First Team.
- Pac-12 All-Academic First Team.
- Dick Howser Trophy Semifinalist.
- College Baseball Hall of Fame National Collegiate Pitcher of the Year Semifinalist.

• CoSIDA Academic All-District 8.

• Gregg Olson Award Semifinalist.

• Regular season: made 16 appearances, including 15 starts, and was 12-0 with a 1.31 ERA in 103 innings. Struck out 96 and held opponents to a .183 average.

• Struck out 10 in 7 2/3 innings in the Corvallis Regional against Holy Cross, limiting the Crusaders to four hits and a run (6/2).

• Tossed a complete-game shutout versus Washington State, the first of his career, to become the nation's first 12-game winner (5/20).

• Picked up win No. 11 after limiting Oregon to three hits and two walks in 6 2/3 scoreless innings (5/13).

• Earned his 10th win of the season after holding Cal to two runs with six strikeouts in 6 1/3 innings (5/7).

• Struck out a career-high 11 and held USC to five hits and a run over eight innings for his ninth win of the season (4/30).

• Held UCLA to three hits - none through six - with a run and three strikeouts, but did not figure in the decision in the series finale (4/23).

• Tied for the nation's lead with his eighth win after holding Washington to six hits and three walks, with seven strikeouts (4/15).

• Earned his seventh win after allowing Utah just one hit and one run in a career-long 8 1/3 innings, striking out seven (4/9).

• Spun seven scoreless innings at Stanford, striking out six, to earn his sixth win of the season (4/2).

• Held Arizona State to two hits and three walks with 10 strikeouts for his fifth win of the season (3/18).

• Tied a season and career high with eight strikeouts against Ball State, getting the win after allowing one run in 7 1/3 innings (3/11).

• Started against Ohio State and tossed a career-long eight innings, limiting the Buckeys to only a bunt single and solo home run. Earned his third win of 2017 (2/26).

• Set a career-high with eight strikeouts and held Indiana to three hits and a run in 5 1/3 innings for his second win of the season (2/20).

• Faced one batter in the season-opening win over Indiana, getting the win (2/17).

Personal

- Majoring in economics.
- Born September 22, 1994.Son of Pam and Jon Thompson.
- Has one brother. Joe.
- Enjoys fishing, golf, watching movies and playing basketball in his

spare time.

- On National Honor Society in high school.
- On Honor Roll for four years.
- Favorite athlete is Prince Fielder.

• Chose Oregon State because of "the history and the closeness of the baseball team."

Thompson's Career Single-Game Highs

Innings pitched: 9.0, Washington State, May 20, 2017 Walks allowed: 4, at Portland, Apr 01, 2014 ; Arizona, Mar 26, 2017 Strikeouts: 11, USC, Apr 30, 2017 Batters faced: 30, 5 times Field chances: 5, at UC Irvine, Jun 02, 2014 Putouts: 2, vs Kansas State, Feb 26, 2016 Assists: 5, at UC Irvine, Jun 02, 2014 Runners CS: 1, 6 times



2017

• Regular season: pitched in 11 games, six starts, and was 3-0 with a 2.81 ERA in 32 innings.

• Tossed 1 2/3 scoreless innings of relief against Portland, striking out two (5/16).

• Scattered three hits and two runs with five strikeouts in 5 2/3 innings against UC Davis for his third win of the season (3/4).

• Picked up his second win after holding Nebraska to seven hits and two runs with four strikeouts in five innings (2/25).

• Made his first start of the season, picking up the win against Duke, after scattering two hits and a run in six innings (2/17).

Personal

- Major is finance.
- Born October 23, 1995.
- Son of Anne and Darin Tweedt.
- Has one sister, Madelein.

• Enjoys fishing, watching other sports and movies, collecting shoes and editing photography in his spare time.

- Was on Honor Roll all eight semesters of high school.
- Chose Oregon State because the "coaching staff is the best around and the program is top notch with a rich tradition."

Tweedt's Career Single-Game Highs

Innings pitched: 8.0, San Jose State, Mar 24, 2015 Walks allowed: 3, vs Oklahoma, Feb 21, 2015 ; Oregon, May 05, 2015 Strikeouts: 6, at Portland, Mar 04, 2015 ; Portland, Mar 10, 2015 Batters faced: 27, San Jose State, Mar 24, 2015 Field chances: 2, 4 times Putouts: 1, 4 times Assists: 1, 9 times Runners CS: 1, 4 times

2017 OREGON STATE BASEBALL PLAYER BIOGRAPHIES

Twitter.com/BeaverBaseball Instagram.com/BeaverBaseball Facebook.com/OregonStateBaseball



Mitchell #32 Verburg RHP

Freshman • 6'2" • 186 • HS

Bats/Throws: R/R

Lake Oswego, Ore.

Lake Oswego

2017

• Regular season: made 14 appearances, all in relief, and was 1-0 with 0.93 ERA in 9 2/3 innings. Saved two games.

• Picked up his second save after retiring the final two batters of the game in a win over Oregon (5/12).

• Earned his first career win after going a scoreless inning in relief in the series finale at UCLA (4/23).

• Got out of a bases-loaded jam in the ninth and worked 11/3 scoreless innings of relief against Washington (4/13).

• Tossed a perfect ninth, picking up two strikeouts, against Stanford (4/1).

• Faced one batter in the win over Duke, getting the game's last out for his first career save (2/17/17).

Personal

• Major is undecided.

• Born Jan. 28, 1998 in Portland, Ore.

- Son of Shawnna and Rick Verburg.
- Has one brother, Daniel.
- Enjoys fishing, school and billiards in his spare time.

• Aspires to be in the physical therapy business after his baseball career.

• Biggest athletic thrill to date is coming to Oregon State to play baseball.

• Chose Oregon State because of the "fit with the school and the best baseball program in the country."

Verburg's Career Single-Game Highs

Innings pitched: 1.1, at Washington, Apr 13, 2017 Walks allowed: 1, 4 times Strikeouts: 2, at Stanford, Apr 01, 2017 ; at Washington, Apr 13, 2017 ; Ball State, Mar 10, 2017 Batters faced: 7, at Washington, Apr 13, 2017 Field chances: 1, at Washington, Apr 13, 2017 ; USC, Apr 29, 2017 ; Arizona, Mar 26, 2017

Assists: 1, USC, Apr 29, 2017 ; Arizona, Mar 26, 2017



Elliot #14 Willy OF Freshman • 6'3" • 203 • HS Bats/Throws: R/R Bend, Ore. Bend

2017

• Has not played.

Personal

- Majoring in agriculture business management.
- Born June 6, 1997 in Coeur d'Alene, Idaho.
- Son of Theresa and Roy Willy.

- Has one brother, Seth, and one sister, Annika.
- Wants to own a farm or work on one when his playing career is over.
- Favorite professional athlete is Madison Bumgarner.

• Favorite thing about baseball is the battle between the batter and the pitcher.

• Chose Oregon State "for the blue-collar atmosphere and the team unity." Also because of the family atmosphere with both the school and the baseball program."





Freshman • 5'9" • 189 • HS Bats/Throws: L/R Corvallis, Ore. Corvallis

2017

• Has not played.

Personal

- Majoring in business.
- Born May 8, 1998 in Iowa City, Iowa.
- Son of Teri and Jim Zalesky. Father, Jim, is the Oregon State wrestling program's head coach.
- Has one brother, Luke, and two sisters, Nicolette and Jaelyn.
- Aspires to go into business marketing or finance in a sports company after his playing career because "I still want to be around sports."

 Favorite TV show is How I Met Your Mother and favorite movie is The Dark Knight.

- Has been active in the community in the past, volunteering at a soup kitchen.
- Chose Oregon State because of "the great atmosphere, the coaching staff, and the chance to win a national title."

Twitter.com/BeaverBaseball Instagram.com/BeaverBaseball Facebook.com/OregonStateBaseball

2017 OREGON STATE BASEBALL PLAYER BIOGRAPHIES

Anders	on, Jac	k																							
Year 2015 2016 2017 TOTAL	Avg .429 .271 .300 .290	GP 5 49 53 107	GS 0 33 39 72	AB 7 140 150 297	R 2 22 33 57	H 3 38 45 86	2B 0 4 5 9	3B 0 0 1 1	HR 0 0 1 1	RBI 0 22 29 51	TB 3 42 55 100	SLG% .429 .300 .367 .337	BB 2 22 26 50	HBP 0 4 2 6	SO 2 16 21 39	GDP 0 5 5 10	08% .556 .383 .408 .400	SF 0 1 1 2	SH 0 3 6 9	SB 0 1 3 4	ATT 0 3 4 7	PO 0 85 83 168	A 0 2 2 4	0 2	FLD% .000 .978 1.000 .989
Armstr	ong, Ar	ıdy																							
Year 2017 TOTAL	Avg .286 .286	GP 19 19	GS 8 8	AB 21 21	R 6 6	H 6 6	2B 1 1	3B 0 0	HR O O	RBI 4 4	TB 7 7	SLG% .333 .333	BB 5 5	HBP 1 1	SO 2 2	GDP O O	08% .444 .444	SF O O	SH 1 1	SB O O	ATT O O	PO 8 8	A 7 7	E 3 3	FLD% .833 .833
Atwood	l, Andy																								
Year 2016 2017 TOTAL	Avg .211 .239 .233	GP 22 36 58	GS 7 21 28	AB 19 71 90	R 8 11 19	H 4 17 21	2B 2 3 5	3B 0 0 0	HR 0 1 1	RBI 3 12 15	TB 6 23 29	SLG% .316 .324 .322	BB 4 8 12	HBP O O O	SO 5 12 17	GDP O 3 3	08% .333 .313 .317	SF 1 1 2	SH 0 1 1	SB 0 3 3	ATT O 3 3	PO 4 26 30	A 0 5 5		FLD% 1.000 .886 .897
Britton	, Jorda	n																							
Year 2016 2017 TOTAL	ERA 4.75 2.45 3.78	W 0 2 2	L 2 0 2	App 14 9 23	GS 3 3 6	CG O O	SHO 0 0 0	CBO 1 0 1	SV 1 0 1	IP 30.1 22.0 52.1	H 25 17 42	R 18 7 25	ER 16 6 22	BB 15 7 22	SO 21 16 37	2B 3 3 6	3B 0 1 1	HR 1 0 1	BF 130 92 222	B/Avg .236 .207 .223	WP 1 1 2	HBP 3 0 3	BK 2 0 2	SFA O O O	SHA 6 3 9
Cary, E	lliott																								
Year 2015 2017 TOTAL	Avg .258 .236 .247	GP 36 46 82	GS 24 22 46	AB 93 89 182	R 17 13 30	H 24 21 45	2B 1 4 5	3B 1 1 2	HR 1 0 1	RBI 13 11 24	TB 30 27 57	SLG% .323 .303 .313	BB 10 8 18	HBP 2 1 3	SO 29 25 54	GDP O O O	08% .343 .303 .324	SF 0 1 1	SH 1 2 3	SB 1 0 1	ATT 3 0 3	PO 35 73 108	A 2 2 4	E 1 1 2	FLD% .974 .987 .982
Church	, Scotla	and																							
Year 2015 2016 TOTAL	Avg .243 .000 .243	GP 17 0 17	GS 11 0 11	AB 37 0 37	R 5 0 5	H 9 0 9	2B 2 0 2	3B 0 0 0	HR O O O	RBI 4 0 4	TB 11 0 11	SLG% .297 .000 .297	BB 1 0 1	HBP O O O	SO 5 0 5	GDP 1 0 1	08% .256 .000 .256	SF 1 0 1	SH O O O	SB 2 0 2	ATT 2 0 2	PO 18 3 21	A 4 6 10	1	FLD% .957 1.000 .969
Year 2015 2016 TOTAL	ERA 0.00 3.60 2.27	W 1 0 1	L 0 0	App 12 16 28	GS O O O	CG 0 0 0	SHO O O O	CBO 0 0 0	SV 0 1 1	IP 17.2 30.0 47.2	H 10 23 33	R 3 13 16	ER 0 12 12	BB 12 17 29	SO 8 23 31	2B 2 6 8	3B 0 0	HR 0 1	BF 71 133 204	B/Avg .179 .215 .202	WP 2 1 3	HBP 1 7 8	ВК О О О	SFA O 1 1	SHA 2 1 3
Donahı	ue, Chri	stian																							
Year 2015 2016 2017 TOTAL	Avg .287 .339 .248 .297	GP 51 51 42 144	GS 47 47 38 132	AB 174 192 125 491	R 33 32 26 91	H 50 65 31 146	2B 6 11 8 25	3B 1 5 1 7	HR 0 1 0 1	RBI 14 29 18 61	TB 58 89 41 188	SLG% .333 .464 .328 .383	BB 15 15 20 50	HBP 3 3 1 7	SO 38 30 38 106	GDP 3 3 2 8	08% .352 .393 .349 .367	SF 1 3 5	SH 8 5 4 17	SB 9 9 9 27	ATT 15 12 10 37	PO 68 70 61 199	A 133 6 1 140	E 11 4 5 20	FLD% .948 .950 .925 .944
Eisert,	Brando	n																							
Year 2017 TOTAL	ERA 2.18 2.18	W 5 5	L 0 0	App 20 20	GS O O	CG O O	SHO O O	CBO 1 1	SV 4 4	IP 45.1 45.1	H 31 31	R 13 13	ER 11 11	BB 18 18	SO 48 48	2B 10 10	3B 0 0	HR 1 1	BF 188 188	B/Avg .188 .188	WP 7 7	HBP 2 2	ВК О О	SFA O O	SHA 3 3
Engelb	rekt, M	ах																							
Year 2013 2014 2016 2017 TOTAL	ERA 1.30 2.84 2.92 0.48 1.97	W 5 3 3 11	L 1 3 0 5	App 22 17 25 16 80	GS 0 0 0 0	CG 0 0 0 0	SHO 0 0 0 0	CBO 1 1 5 8	SV 5 11 5 22	IP 27.2 12.2 37.0 18.2 96.0	H 21 13 35 8 77	R 5 14 1 25	ER 4 12 1 21	BB 10 4 14 3 31	SO 20 7 39 18 84	2B 5 1 6 1 13	3B 1 0 1 0 2	HR 0 1 1 2	BF 113 57 163 68 401	B/Avg .212 .255 .248 .129 .218	WP 1 4 3 9	HBP 1 5 0 7	BK 0 0 1 1	SFA 0 1 1 1 3	SHA 3 0 2 1 6
Fehme	l, Bryce																								
Year 2016 2017 TOTAL	ERA 2.31 4.21 3.20	W 10 4 14	L 1 2 3	App 26 12 38	GS 6 11 17	CG 1 0 1	SHO 1 0 1	CBO 0 1 1	0	IP 70.0 62.0 132.0	H 58 58 116	R 22 32 54	ER 18 29 47	BB 23 17 40	SO 51 35 86	2B 9 12 21	3B 1 1 2	HR 4 6 10	BF 293 260 553	B/Avg .222 .252 .236	WP 7 4 11	HBP 3 4 7	BK 0 0 0	SFA 2 5 7	SHA 4 4 8
Gambro	ell, Grai	nt																							
Year 2017 TOTAL	ERA 2.93 2.93	W 1 1	L 0 0	Арр 13 13	GS O O	CG O O	SHO O O	CBO 1 1	SV 1 1	IP 15.1 15.1	H 10 10	R 7 7	ER 5 5	BB 13 13	SO 10 10	2B 2 2	3B 0 0	HR 1 1	BF 73 73	B/Avg .196 .196	WP O O	HBP 6 6	BK O O	SFA 2 2	SHA 1 1

2006 & 2007 NATIONAL CHAMPIONS • 2013, 2014, 2017 PAC-12 CHAMPIONS • 2005, 2006 PAC-10 CHAMPIONS

5 College World Series Appearances: 1952, 2005, 2006, 2007, 2013 | **6** NCAA Super Regional Appearances: 2005, 2006, 2007, 2011 2013, 2017 **17** NCAA Regional Appearances: 1952, 1962, 1963, 1983, 1985, 1986, 2005, 2006, 2007, 2009, 2010, 2011, 2012, 2013, 2014, 2015, 2017

PLAYER BIOGRAPHIES

26

Grenier	; Cadyr	ı																							
Year 2016 2017 TOTAL	Avg .240 .276	GP 52 56	GS 49 56 105	AB 167 181 348	R 32 32 64	H 40 50 90	2B 6 5 11	3B 3 5 8	HR 0 5 5	RBI 18 31 49	TB 52 80 132	SLG% .311 .442 .379	BB 22 34 56	HBP 4 7 11	SO 34 42 76	GDP 1 1 2	08% .342 .403 .375	SF 0 4 4	SH 7 7 14	SB 1 6 7	ATT 4 11 15	PO 35 102 137	A 94 158 252	E 9 8 17	FLD% .935 .970 .958
Gretler,			100	040	0-	50		U	U	40	102	.070	00		70	L	.070	-	1-	,	10	107	LUL	17	.000
Year 2015 2016 2017 TOTAL	Avg .171 .339 .304 .271	GP 41 31 56 128	GS 32 21 51 104	AB 105 59 194 358	R 6 8 26 40	H 18 20 59 97	2B 1 3 10 14	3B 0 0 4 4	HR 0 1 4 5	RBI 12 4 32 48	TB 19 26 89 134	SLG% .181 .441 .459 .374	BB 14 3 19 36	HBP 0 2 1 3	SO 21 10 26 57	GDP 1 3 5 9	08% .267 .391 .364 .339	SF 1 0 3 4	SH 7 2 4 13	SB 2 2 1 5	ATT 3 2 2 7	PO 15 50 106 171	A 59 9 69 137	E 8 1 6 15	FLD% .902 .983 .967 .954
Harrisc	n, KJ																								
Year 2015 2016 2017 TOTAL	Avg .309 .265 .328 .301	GP 58 54 48 160	GS 58 54 48 160	AB 220 200 192 612	R 40 48 26 114	H 68 53 63 184	2B 12 14 13 39	3B 3 4 0 7	HR 10 10 6 26	RBI 60 47 32 139	TB 116 105 94 315	SLG% .527 .525 .490 .515	BB 30 29 23 82	HBP 9 11 1 21	SO 53 38 33 124	GDP 4 2 5 11	08% .401 .381 .394 .392	SF 8 4 5 17	SH O O O	SB 1 4 7 12	ATT 1 5 9 15	PO 573 514 329 1416	A 35 25 21 81	E 3 5 1 9	FLD% .995 .991 .997 .994
Heimlic	ch, Luke	9																							
Year 2015 2016 2017 TOTAL	ERA 3.61 3.53 0.76 2.27	W 2 7 11 20	L 5 4 1	App 29 20 16 65	GS 2 11 16 29	CG 0 1 2 3	SHO 0 1 0 1	CBO 1 1 7 9	SV 4 0 4	IP 52.1 86.2 118.1 257.1	H 43 75 70 188	R 28 39 13 80	ER 21 34 10 65	BB 17 25 22 64	SO 35 63 128 226	2B 5 7 10 22	3B 4 5 0 9	0	BF 222 364 448 1034	B/Avg .226 .237 .172 .206	WP 5 10 3 18	HBP 5 8 5 18	BK 1 2 0 3	SFA 3 4 1 8	SHA 7 11 12 30
Hickey,	Mitch																								
Year 2015 2016 2017 TOTAL	ERA 2.28 4.72 4.91 3.22	W 4 1 0 5	L 1 0 1	App 27 11 7 45	GS 0 0 0 0	CG 0 0 0 0	SHO 0 0 0 0	CBO 2 1 2 5	SV 11 0 1 12	IP 27.2 13.1 3.2 44.2	H 19 10 6 35	R 8 4 20	ER 7 7 2 16	BB 17 6 4 27	SO 21 8 3 32	2B 8 3 3 14	3B 0 0 0	HR 1 1 0 2	BF 116 57 22 195	B/Avg .204 .213 .333 .222	WP 4 0 4	HBP 4 1 0 5	BK 0 0 0 0	SFA 2 1 0 3	SHA 0 2 0 2
Jones,	Presto	n																							
Year 2017 TOTAL	Avg .300 .300	GP 28 28	GS 5 5	AB 20 20	R 13 13	H 6 6	2B 3 3	3B 1 1	HR O O	RBI 4 4	TB 11 11	SLG% .550 .550	BB 5 5	HBP O O	SO 2 2	GDP O O	0B% .440 .440	SF O O	SH O O	SB 2 2	ATT 2 2	PO 23 23	A 0 0	E 1 1	FLD% .958 .958
Kwan, S	Steven																								
Year 2016 2017 TOTAL	Avg .215 .341 .300	GP 35 49 84	GS 15 36 51	AB 65 138 203	R 4 24 28	H 14 47 61	2B 2 5 7	3B 2 1 3	HR 0 1 1	RBI 7 15 22	TB 20 57 77	SLG% .308 .413 .379	BB 2 25 27	HBP 2 2 4	SO 5 12 17	GDP 0 2 2	08% .261 .448 .393	SF O O O	SH 8 11 19	SB 0 7 7	ATT 2 8 10	PO 46 86 132	A 1 1 2	1	FLD% .979 1.000 .993
Larnac	h, Trevo	or																							
Year 2016 2017 TOTAL	Avg .157 .301 .269	GP 28 54 82	GS 12 52 64	AB 51 176 227	R 2 29 31	H 8 53 61	2B 1 16 17	3B 0 0 0	HR 0 3 3	RBI 3 39 42	TB 9 78 87	SLG% .176 .443 .383	BB 7 34 41	HBP 1 5 6	SO 15 46 61	GDP 4 12 16	08% .271 .418 .387	SF 0 5 5	SH 0 1 1	SB 0 1 1	ATT 0 2 2	PO 7 27 34	A 0 0	0 0	FLD% 1.000 1.000 1.000
Madrig	al, Nick																								
Year 2016 2017 TOTAL	Avg .333 .380 .358	GP 49 54 103	GS 48 52 100	AB 195 216 411	R 38 49 87	H 65 82 147	2B 11 18 29	3B 5 2 7	HR 1 4 5	RBI 29 34 63	TB 89 116 205	SLG% .456 .537 .499	BB 15 21 36	HBP 1 6 7	SO 14 13 27	GDP 3 7 10	08% .380 .443 .414	SF 2 3 5	SH 11 7 18	SB 8 15 23	ATT 10 17 27	PO 56 72 128	A 144 141 285	E 5 4 9	FLD% .976 .982 .979
Malone	e, Tyler																								
Year 2017 TOTAL	Avg .273 .273	GP 24 24	GS 8 8	AB 33 33	R 6 6	H 9 9	2B 0 0	3B 0 0	HR O O	RBI 5 5	TB 9 9	SLG% .273 .273	BB 11 11	HBP 1 1	SO 5 5	GDP 1 1	08% .457 .457	SF 1 1	SH O O	SB 1 1	ATT 2 2	PO 31 31	A 4 4	0	FLD% 1.000 1.000
Martine	ek, Chri	stian																							
Year 2016 TOTAL	ERA 6.75 6.75	W O O	L 1 1	App 4 4	GS 1 1	CG O O	SHO O O	CBO 0 0	SV O O	IP 2.2 2.2	H 2 2	R 2 2	ER 2 2	BB 1 1	SO 2 2	2B 1 1	3B 0 0	HR O O	BF 13 13	B/Avg .182 .182	WP O O	HBP 1 1	ВК О О	SFA O O	SHA O O

Twitter.com/BeaverBaseball Instagram.com/BeaverBaseball Facebook.com/OregonStateBaseball

Mendazona, George

2017 OREGON STATE BASEBALL

PLAYER BIOGRAPHIES

		00.90																							
Year 2017 TOTAL	Avg .000 .000	GP 14 14	GS 3 3	AB 11 11	R 1 1	H O O	2B 0 0	3B 0 0	HR O O	RBI 1 1	TB O O	SLG% .000 .000	BB 1 1	HBP 1 1	SO 4 4	GDP O O	08% .154 .154	SF O O	SH O O	SB O O	ATT O O	PO 1 1	A 5 5	0	FLD% 1.000 1.000
Mulholla	and, Ja	ike																							
Year 2017 TOTAL	ERA 1.32 1.32	W 6 6	L 1 1	App 26 26	GS O O	CG O O	SHO O O	CBO 5 5	SV 6 6	IP 47.2 47.2	H 33 33	R 8 8	ER 7 7	BB 11 11	SO 40 40	2B 3 3	3B 2 2	HR 2 2	BF 187 187	B/Avg .192 .192	WP 3 3	HBP 1 1	BK O O	SFA O O	SHA 3 3
Paul, To	mmy																								
Year 2016 2017 TOTAL	ERA 3.97 4.50 4.05	W 1 0 1	L 0 0 0	App 8 2 10	GS O O O	CG 0 0 0	SHO O O O	CBO 0 0 0	SV 0 0 0	IP 11.1 2.0 13.1	H 11 2 13	R 7 1 8	ER 5 1 6	BB 8 1 9	SO 9 2 11	2B 3 0 3	3B 1 0 1	HR 1 0 1	BF 51 10 61	B/Avg .256 .333 .265	WP 2 0 2	HBP 0 2 2	ВК О О О	SFA O O O	SHA 0 1 1
Rasmus	ssen, C)rew																							
2016	ERA 2.80 3.41 0.83 2.68	W 7 4 3 14	L 4 1 0 5	App 19 6 6 31	GS 14 6 4 24	CG 2 0 2 2	SHO 2 0 0 2	CBO 1 0 1 2	0 1	IP 106.0 37.0 21.2 164.2	H 86 26 16 128	R 36 16 5 57	ER 33 14 2 49	88 30 10 5 45	SO 82 42 22 146	2B 11 2 6 19	3B 2 1 0 3	HR 2 2 1 5	BF 432 150 86 668	B/Avg .223 .198 .200 .215	WP 6 1 1 8	HBP 5 3 0 8	BK 2 0 2 2	SFA 4 2 0 6	SHA 8 4 0 12
Rutschr	man, A	dley																							
Year 2017 TOTAL	Avg .246 .246	GP 55 55	GS 50 50	AB 187 187	R 34 34	H 46 46	2B 7 7	3B 1 1	HR 2 2	RBI 32 32	TB 61 61	SLG% .326 .326	BB 25 25	HBP 3 3	SO 33 33	GDP 4 4	08% .335 .335	SF 6 6	SH 2 2	SB 5 5	ATT 5 5	PO 389 389	A 52 52	E 5 5	FLD% .989 .989
Taylor, Z	Zak																								
Year 2016 2017 TOTAL	Avg .125 .232 .219	GP 7 32 39	GS 2 15 17	AB 8 56 64	R 1 6 7	H 1 13 14	2B 0 2 2	3B 0 0 0	HR O O O	RBI 3 6 9	TB 1 15 16	SLG% .125 .268 .250	BB 1 3 4	HBP 1 1 2	SO 3 14 17	GDP 0 2 2	08% .273 .279 .278	SF 1 1 2	SH 0 1 1	SB O O O	ATT O O O	PO 0 89 89	A 0 6 6	E O 1 1	FLD% .000 .990 .990
Thomps	son, Ja	ke																							
Year 2014 2015 2016 2017 TOTAL	ERA 4.25 9.95 4.28 1.30 2.90	W 3 3 13 19	L 2 1 3 0 6	App 14 3 14 17 48	GS 6 13 16 38	CG 0 0 1 1	SHO 0 0 1 1	CBO 2 0 2 5 9		IP 36.0 6.1 61.0 110.2 214.0	H 25 12 59 69 165	R 17 8 36 17 78	ER 17 29 16 69	BB 21 4 28 34 87	SO 23 4 53 106 186	2B 6 3 12 17 38	3B 1 0 3 4	HR 1 2 2 5	BF 158 36 270 426 890	B/Avg .203 .387 .252 .180 .214	WP 8 0 5 3 16	HBP 5 1 3 4 13	BK 0 1 1 2	SFA 1 0 1 0 2	SHA 8 0 4 5 17
Tweedt,	, Sam																								
Year 2015 2017 TOTAL	ERA 2.85 2.65 2.77	W 8 3 11	L 1 0 1	App 21 12 33	GS 6 6 12	CG 0 0 0	SHO O O O	CBO 1 1 2	SV 0 0 0	IP 47.1 34.0 81.1	H 35 32 67	R 18 11 29	ER 15 10 25	BB 18 5 23	SO 32 30 62	2B 11 5 16	3B 2 0 2	HR 2 4 6	BF 195 140 335	B/Avg .207 .246 .224	WP 2 1 3	HBP 4 2 6	BK 0 0 0	SFA O 1 1	SHA 4 2 6
Verburg	g, Mitch	ıell																							
Year 2017 TOTAL	ERA 0.93 0.93	W 1 1	L 0 0	App 14 14	GS O O	CG O O	SHO O O	CBO 1 1	SV 2 2	IP 9.2 9.2	H 6 6	R 1 1	ER 1 1	88 4 4	SO 8 8	2B 1 1	3B 0 0	HR O O	BF 41 41	B/Avg .176 .176	WP 1 1	HBP 1 1	BK O O	SFA 1 1	SHA 1 1

2006 & 2007 NATIONAL CHAMPIONS • 2013, 2014, 2017 PAC-12 CHAMPIONS • 2005, 2006 PAC-10 CHAMPIONS 5 College World Series Appearances: 1952, 2005, 2006, 2007, 2013 | 6 NCAA Super Regional Appearances: 2005, 2006, 2007, 2011 2013, 2017 17 NCAA Regional Appearances: 1952, 1962, 1963, 1983, 1985, 1986, 2005, 2006, 2007, 2009, 2010, 2011, 2012, 2013, 2014, 2015, 2017

(All games Sorted by Batting avg)

Record: 52-4 Home: 29-1 Away: 15-2 Neutral: 8-1 Pac-12: 27-3

Player	avg	qp-qs	ab	r	h	2b	Зb	hr	rbi	tb	slg%	bb	hp	so	qdp	ob%	sf	sh	sb-att	po	а	e f	id%
3 Madrigal, Nick		54-52	216	49	82	18	2	4		116	.537	21	6	13	7	.443			15-17	72	141		.982
4 Kwan, Steven	.341	49-36	138	24	47	5	1	1	15	57	.413	25	2	12	2	.448	0	11	7-8	86	1	0 :	1.000
24 Harrison, KJ	.328	48-48	192	26	63	13	0	6	32	94	.490	23	1	33	5	.394	5	0	7-9	329	21	1	.997
10 Gretler, Michael	.304	56-51	194	26	59	10	4	4	32	89	.459	19	1	26	5	.364	3	4	1-2	106	69	6	.967
11 Larnach, Trevor	.301	54-52	176	29	53	16	0	3	39	78	.443	34	5	46	12	.418	5	1	1-2	27	0	0 :	1.000
29 Anderson, Jack	.300	53-39	150	33	45	5	1	1	29	55	.367	26	2	21	5	.408	1	6	3-4	83	2	0 1	1.000
33 Jones, Preston	.300	28-5	20	13	6	3	1	0	4	11	.550	5	0	2	0	.440	0	0	2-2	23	0	1	.958
30 Armstrong, Andy	.286	19-8	21	6	6	1	0	0	4	7	.333	5	1	2	0	.444	0	1	0-0	8	7	3	.833
2 Grenier, Cadyn	.276	56-56	181	32	50	5	5	5	31	80	.442	34	7	42	1	.403	4	7	6-11	102	158	8	.970
7 Malone, Tyler	.273	24-8	33	6	9	0	0	0	5	9	.273	11	1	5	1	.457	1	0	1-2	31	4	0 1	1.000
1 Donahue, Christian	.248	42-38	125	26	31	8	1	0	18	41	.328	20	1	38	2	.349	3	4	9-10	61	1	5	.925
35 Rutschman, Adley	.246	55-50	187	34	46	7	1	2	32	61	.326	25	3	33	4	.335	6	2	5-5	389	52	5	.989
17 Atwood, Andy	.239	36-21	71	11	17	3	0	1	12	23	.324	8	0	12	3	.313	1	1	3-3	26	5	4	.886
9 Cary, Elliott	.236	46-22	89	13	21	4	1	0	11	27	.303	8	1	25	0	.303	1	2	0-0	73	2	1	.987
16 Taylor, Zak	.232	32-15	56	6	13	2	0	0	6	15	.268	3	1	14	2	.279	1	1	0-0	89	6	1	.990
13 Mendazona, George	.000	14-3	11	1	0	0	0	0	1	0	.000	1	1	4	0	.154	0	0	0-0	1	5	0 1	1.000
34 Engelbrekt, Max	.000	1-0	1	0	0	0	0	0	0	0	.000	0	0	0	0	.000	0	0	0-0	0	4	0 :	1.000
Totals	.294	56	1861	335	548	100	17	27	305	763	.410	268	33	328	49	.387	34	47	60-75	1533	541	49	.977
Opponents	.197	56	1820	120	358	73	7	18	106	499	.274	144	27	466	31	.264	11	36	16-28	1440	598	62	.970

LOB - Team (468), Opp (388). DPs turned - Team (33), Opp (55). CI - Team (3), Rutschman 3.

(All games Sorted by Earned run avg)

						1						1									
Player	era	w-I	app gs	cg	sho	sv	ip	h	r	er	bb	so	2b	3b	hr	b/avg	wp	hp	bk s	fa s	sha
34 Engelbrekt, Max	0.48	3-0	16 0	0	0/5	5	18.2	8	1	1	3	18	1	0	1	.129	3	0	1	1	1
15 Heimlich, Luke	0.76	11-1	16 16	2	0/7	0 1	118.1	70	13	10	22	128	10	0	0	.172	3	5	0	1	12
25 Rasmussen, Drew	0.83	3-0	64	0	0/1	1	21.2	16	5	2	5	22	6	0	1	.200	1	0	0	0	0
32 Verburg, Mitchell	0.93	1-0	14 0	0	0/1	2	9.2	6	1	1	4	8	1	0	0	.176	1	1	0	1	1
44 Thompson, Jake	1.30	13-0	17 16	1	1/5	0 1	110.2	69	17	16	34	106	17	3	2	.180	3	4	1	0	5
38 Mulholland, Jake	1.32	6-1	26 0	0	0/5	6	47.2	33	8	7	11	40	3	2	2	.192	3	1	0	0	3
37 Eisert, Brandon	2.18	5-0	20 0	0	0/1	4	45.1	31	13	11	18	48	10	0	1	.188	7	2	0	0	3
31 Britton, Jordan	2.45	2-0	93	0	0/0	0	22.0	17	7	6	7	16	3	1	0	.207	1	0	0	0	3
12 Tweedt, Sam	2.65	3-0	12 6	0	0/1	0	34.0	32	11	10	5	30	5	0	4	.246	1	2	0	1	2
22 Gambrell, Grant	2.93	1-0	13 0	0	0/1	1	15.1	10	7	5	13	10	2	0	1	.196	0	6	0	2	1
26 Fehmel, Bryce	4.21	4-2	12 11	0	0/1	0	62.0	58	32	29	17	35	12	1	6	.252	4	4	0	5	4
40 Paul, Tommy	4.50	0-0	2 0	0	0/0	0	2.0	2	1	1	1	2	0	0	0	.333	0	2	0	0	1
23 Hickey, Mitch	4.91	0-0	70	0	0/2	1	3.2	6	4	2	4	3	3	0	0	.333	0	0	0	0	0
Totals	1.78	52-4	56 56	3	14/13	20	511.0	358	120	101	144	466	73	7	18	.197	27	27	2	11	36
Opponents	5.40	4-52	56 56	1	0/0	1	480.0	548	335	288	268	328	100	17	27	.294	66	33	9	34	47

PB - Team (3), Rutschman 2, Harrison 1, Opp (9). Pickoffs - Team (9), Heimlich 2, Rutschman 2, Verburg 1, Thompson 1, Fehmel 1, Mulholland 1, Britton 1, Opp (6).

(Pac-12 games only Sorted by Batting avg)

Record: 27-3 Home: 14-1 Away: 13-2 Pac-12: 27-3

Player	avg	gp-gs	ab	r	h	2b	3b	hr	rbi	tb	slg%	bb	hp	SO (gdp	ob%	sf	sh	sb-att	po	а	e fld%
3 Madrigal, Nick		30-30	130	30	51	15	2	1	17	73	.562	12	4	10	2	.459	0	3	8-10	47	80	1 .992
4 Kwan, Steven	.338	28-20	74	12	25	4	0	1	13	32	.432	15	2	4	1	.462	0	5	3-4	47	0	0 1.000
24 Harrison, KJ	.333	27-27	111	14	37	8	0	3	21	54	.486	13	1	20	2	.395	4	0	4-5	170	10	0 1.000
10 Gretler, Michael	.309	30-29	110	14	34	6	1	2	15	48	.436	13	0	20	2	.376	2	4	1-1	54	31	3 .966
2 Grenier, Cadyn	.307	30-30	101	15	31	4	1	3	15	46	.455	16	4	29	1	.411	3	6	2-3	56	91	4 .974
29 Anderson, Jack	.284	28-22	88	21	25	5	1	0	15	32	.364	16	2	13	5	.406	0	4	1-1	43	1	0 1.000
11 Larnach, Trevor	.274	28-26	95	11	26	8	0	0	19	34	.358	12	3	30	8	.366	2	1	1-1	16	0	0 1.000
35 Rutschman, Adley	.260	30-28	104	19	27	4	0	2	18	37	.356	13	1	22	3	.336	4	2	2-2	222	32	4 .984
16 Taylor, Zak	.243	16-9	37	5	9	1	0	0	5	10	.270	2	0	8	0	.282	0	1	0-0	63	3	1 .985
7 Malone, Tyler	.235	13-4	17	1	4	0	0	0	4	4	.235	5	1	5	1	.417	1	0	0-1	3	1	0 1.000
9 Cary, Elliott	.234	28-11	47	7	11	2	1	0	5	15	.319	5	0	13	0	.302	1	2	0-0	47	2	1 .980
1 Donahue, Christian	.233	22-19	60	13	14	5	0	0	7	19	.317	13	0	18	1	.365	1	1	5-6	21	0	0 1.000
17 Atwood, Andy	.212	19-10	33	4	7	0	0	0	6	7	.212	5	0	3	3	.308	1	1	3-3	18	1	1 .950
33 Jones, Preston	.111	19-1	9	7	1	0	0	0	0	1	.111	1	0	1	0	.200	0	0	1-1	10	0	0 1.000
30 Armstrong, Andy	.000	7-3	8	2	0	0	0	0	0	0	.000	3	1	0	0	.333	0	0	0-0	2	3	1 .833
13 Mendazona, George	.000	4-1	4	0	0	0	0	0	1	0	.000	0	1	3	0	.200	0	0	0-0	0	1	0 1.000
Totals	.294	30	1028	175	302	62	6	12	161	412	.401	144	20	199	29	.385	19	30	31-38	831	290	19 .983
Opponents	.207	30	982	79	203	43	3	11	70	285	.290	91	16	241	19	.283	8	23	8-14	803	330	34 .971

LOB - Team (263), Opp (212). DPs turned - Team (20), Opp (34). CI - Team (2), Rutschman 2.

(Pac-12 games only Sorted by Earned run avg)

Player	era	w-l	app gs	cg	sho	sv	ip	h	r	er	bb	so	2b	3b	hr l	b/avg	wp	hp	bk si	a s	ha
12 Tweedt, Sam	0.00	0-0	4 0	0	0/0	0	2.1	4	0	0	0	3	0	0	0	.333	0	0	0	0	0
25 Rasmussen, Drew	0.77	2-0	4 2	0	0/0	1	11.2	9	4	1	3	9	2	0	1	.209	1	0	0	0	0
44 Thompson, Jake	0.88	8-0	10 10	1	1/4	0	72.0	42	8	7	21	67	12	1	0	.171	2	4	0	0	4
34 Engelbrekt, Max	0.90	2-0	8 0	0	0/2	1	10.0	6	1	1	1	9	0	0	1	.188	3	0	0	1	1
15 Heimlich, Luke	1.08	6-1	10 10	2	0/2	0	74.2	48	12	9	17	78	8	0	0	.187	3	3	0	1	10
32 Verburg, Mitchell	1.35	1-0	10 0	0	0/0	1	6.2	4	1	1	4	5	1	0	0	.174	1	1	0	0	1
23 Hickey, Mitch	2.70	0-0	6 0	0	0/2	1	3.1	4	1	1	4	3	2	0	0	.286	0	0	0	0	0
38 Mulholland, Jake	3.00	4-1	13 0	0	0/2	2	21.0	19	7	7	6	15	1	2	2	.241	3	1	0	0	1
22 Gambrell, Grant	3.38	0-0	90	0	0/1	0	10.2	7	5	4	9	8	1	0	1	.189	0	3	0	1	1
37 Eisert, Brandon	4.22	2-0	11 0	0	0/1	3	21.1	16	11	10	11	20	6	0	1	.203	3	0	0	0	1
26 Fehmel, Bryce	5.14	2-1	88	0	0/0	0	42.0	41	26	24	14	24	9	0	5	.265	3	4	0	5	3
31 Britton, Jordan	20.25	0-0	2 0	0	0/0	0	1.1	3	3	3	1	0	1	0	0	.500	0	0	0	0	1
Totals	2.21	27-3	30 30	3	7/6	9	277.0	203	79	68	91	241	43	3	11	.207	19	16	0	8	23
Opponents	5.11	3-27	30 30	1	0/0	0	267.2	302	175	152	144	199	62	6	12	.294	32	20	4	19	30

PB - Team (2), Rutschman 2, Opp (3). Pickoffs - Team (5), Heimlich 2, Verburg 1, Mulholland 1, Rutschman 1, Opp (1).

(Non-Pac-12 games only Sorted by Batting avg)

Record: 25-1 Home: 15-0 Away: 2-0 Neutral: 8-1 Pac-12: 0-0

Player	avg	gp-gs	ab	r	h	2b	Зh	hr	rbi	th	slg%	bb	hn	50.0	qdp	ob%	sf	sh	sb-att	po	а	e	fld%
30 Armstrong, Andy	.462	12-5	13	4	6	1	0	0	4	7	.538	2		2	0	.533		1	0-0	6	4		.833
33 Jones, Preston	.455	9-4	11	6	5	3	1	0	4	10	.909	4	0	1	0	.600	0	0	1-1	13	0	1	.929
3 Madrigal, Nick	.360	24-22	86	19	31	3	0	3	17	43	.500	9	2	3	5	.420	3	4	7-7	25	61	3	.966
4 Kwan, Steven	.344	21-16	64	12	22	1	1	0	2	25	.391	10	0	8	1	.432	0	6	4-4	39	1	0	1.000
11 Larnach, Trevor	.333	26-26	81	18	27	8	0	3	20	44	.543	22	2	16	4	.472	3	0	0-1	11	0	0	1.000
29 Anderson, Jack	.323	25-17	62	12	20	0	0	1	14	23	.371	10	0	8	0	.411	1	2	2-3	40	1	0	1.000
24 Harrison, KJ	.321	21-21	81	12	26	5	0	3	11	40	.494	10	0	13	3	.391	1	0	3-4	159	11	1	.994
7 Malone, Tyler	.313	11-4	16	5	5	0	0	0	1	5	.313	6	0	0	0	.500	0	0	1-1	28	3	0	1.000
10 Gretler, Michael	.298	26-22	84	12	25	4	3	2	17	41	.488	6	1	6	3	.348	1	0	0-1	52	38	3	.968
17 Atwood, Andy	.263	17-11	38	7	10	3	0	1	6	16	.421	3	0	9	0	.317	0	0	0-0	8	4	3	.800
1 Donahue, Christian	.262	20-19	65	13	17	3	1	0	11	22	.338	7	1	20	1	.333	2	3	4-4	40	1	5	.891
9 Cary, Elliott	.238	18-11	42	6	10	2	0	0	6	12	.286	3	1	12	0	.304	0	0	0-0	26	0	0	1.000
2 Grenier, Cadyn	.238	26-26	80	17	19	1	4	2	16	34	.425	18	3	13	0	.392	1	1	4-8	46	67	4	.966
35 Rutschman, Adley	.229	25-22	83	15	19	3	1	0	14	24	.289	12	2	11	1	.333	2	0	3-3	167	20	1	.995
16 Taylor, Zak	.211	16-6	19	1	4	1	0	0	1	5	.263	1	1	6	2	.273	1	0	0-0	26	3	0	1.000
13 Mendazona, George	.000	10-2	7	1	0	0	0	0	0	0	.000	1	0	1	0	.125	0	0	0-0	1	4	0	1.000
34 Engelbrekt, Max	.000	1-0	1	0	0	0	0	0	0	0	.000	0	0	0	0	.000	0	0	0-0	0	0	0	.000
Totals	.295	26	833	160	246	38	11	15	144	351	.421	124	13	129	20	.389	15	17	29-37	702	251	30	.969
Opponents	.185	26	838	41	155	30	4	7	36	214	.255	53	11	225	12	.242	3	13	8-14	637	268	28	.970

LOB - Team (205), Opp (176). DPs turned - Team (13), Opp (21). CI - Team (1), Rutschman 1.

(Non-Pac-12 games only Sorted by Earned run avg)

Player	era	w-l	app gs	cq	sho	sv	ip	h	r	er	bb	so	2b	3b	hr	b/avg	wp	hp	bk s	sfa s	sha
38 Mulholland, Jake	0.00	2-0	13 0	0	0/3	4	26.2	14	1	0	5	25	2	0	0	.151	0	0	0	0	2
34 Engelbrekt, Max	0.00	1-0	8 0	0	0/3	4	8.2	2	0	0	2	9	1	0	0	.067	0	0	1	0	0
32 Verburg, Mitchell	0.00	0-0	4 0	0	0/1	1	3.0	2	0	0	0	3	0	0	0	.182	0	0	0	1	0
15 Heimlich, Luke	0.21	5-0	66	0	0/5	0	43.2	22	1	1	5	50	2	0	0	.147	0	2	0	0	2
37 Eisert, Brandon	0.38	3-0	90	0	0/0	1	24.0	15	2	1	7	28	4	0	0	.174	4	2	0	0	2
25 Rasmussen, Drew	0.90	1-0	22	0	0/1	0	10.0	7	1	1	2	13	4	0	0	.189	0	0	0	0	0
31 Britton, Jordan	1.31	2-0	73	0	0/0	0	20.2	14	4	3	6	16	2	1	0	.184	1	0	0	0	2
22 Gambrell, Grant	1.93	1-0	4 0	0	0/0	1	4.2	3	2	1	4	2	1	0	0	.214	0	3	0	1	0
44 Thompson, Jake	2.09	5-0	76	0	0/1	0	38.2	27	9	9	13	39	5	2	2	.196	1	0	1	0	1
26 Fehmel, Bryce	2.25	2-1	4 3	0	0/1	0	20.0	17	6	5	3	11	3	1	1	.227	1	0	0	0	1
12 Tweedt, Sam	2.84	3-0	86	0	0/1	0	31.2	28	11	10	5	27	5	0	4	.237	1	2	0	1	2
40 Paul, Tommy	4.50	0-0	2 0	0	0/0	0	2.0	2	1	1	1	2	0	0	0	.333	0	2	0	0	1
23 Hickey, Mitch	27.00	0-0	1 0	0	0/0	0	0.1	2	3	1	0	0	1	0	0	.500	0	0	0	0	0
Totals	1.27	25-1	26 26	0	7/7	11	234.0	155	41	33	53	225	30	4	7	.185	8	11	2	3	13
Opponents	5.76	1-25	26 26	0	0/0	1	212.1	246	160	136	124	129	38	11	15	.295	34	13	5	15	17

PB - Team (1), Harrison 1, Opp (6). Pickoffs - Team (4), Britton 1, Rutschman 1, Fehmel 1, Thompson 1, Opp (5).

GAME-BY-GAME

Schedule/Game-By-Game Results

Date	Opponent Score	e/Time (PT)	OSU R-H-E	OPP R-H-E	Win/Loss/Save	Rec.	Pac-12	Pos	GB	Time	Att.
2/17	(1) vs. Indiana	W, 1-0	1-4-1	0-5-2	Thompson (1-0)/Stievers (0-1)/Engelbrekt (1)	1-0		105.	00	2:34	1733
2/17	(1) vs. Duke	W, 6-3	6-8-2	3-8-0	Fehmel (1-0)/Stallings (0-1)/Verburg (1)	2-0				2:46	2149
2/19	(1) vs. Duke	W, 11-2	11-14-2	2-5-2	Tweedt (1-0)/Day (0-1)/Gambrell (1)	3-0				2:51	1893
2/20	(1) vs. Indiana	W, 4-1	4-8-1	1-5-2	Thompson (2-0)/Hobbies (0-1)/Engelbrekt (2	2) 4-0				2:40	2216
2/23	(2) vs. Nebraska	W, 10-1	10-12-2	1-8-2	Heimlich (1-0)/Waldron (0-2)	5-0				2:36	2862
,	(2) vs. Ohio State	L, 1-6	1-5-3	6-13-0	Pavlopoulos (1-0)/Fehmel (1-1)/Kinker (2)	5-1				2:39	2071
,	(2) vs. Nebraska	W, 5-2	5-10-0	2-9-1	Tweedt (2-0)/Meyers (0-1)/Engelbrekt (3)	6-1				2:38	2841
	(2) vs. Ohio State	W, 5-1	5-7-1	1-2-1	Thompson (3-0)/Post (0-1)	7-1				2:25	1731
3/4	UC Davis	W, 4-0	4-8-0	0-3-0	Heimlich (2-0)/Garcia (0-1)	8-1				2:09	2622
3/4	UC Davis	W, 14-2 W, 4-1	14-15-0 4-5-0	2-5-3 1-6-0	Tweedt (3-0)/Razo (2-1) Mulholland (1-0)/Mullins (0-1)	9-1 10-1				2:50 2:34	2578 2535
<u>3/5</u> 3/7	UC Davis Portland	Rained Out	4-5-0	1-6-0		10-1				2.34	2000
3/9	Ball State	W, 2-0	2-8-0	0-1-1	Fehmel (2-1)/Korson (0-1)/Engelbrekt (4)	11-1				2:38	2441
3/10	Ball State	W, 5-0	5-11-3	0-2-0	Heimlich (3-0)/Butler (1-2)	12-1				2:12	E 1 11
3/10	Ball State	W, 5-1	5-9-1	1-8-0	Gambrell (1-0)/Marguadt (2-2)/Mulholland (2:44	2949
3/11	Ball State	W, 8-4	8-11-2	4-6-3	Thompson (4-0)/Marnon (2-2)	14-1				2:48	2615
3/16	at Arizona State * %	W, 2-0	2-8-0	0-2-0	Heimlich (4-0)/Lingos (3-1)/Engelbrekt (5)	15-1	1-0	1	+0.5	2:36	6010
3/17	at Arizona State * %	5 W, 10-1	10-16-0	1-4-2	Fehmel (3-1)/Van Scoyoc (0-1)	16-1	2-0	1	+0.5	2:49	2704
3/18	at Arizona State *	W, 4-0	4-14-1	0-3-1	Thompson (5-0)/Erives (0-1)	17-1	3-0	T1	+1.0	2:39	2661
3/24		W, 4-3	4-6-2	3-8-1	Mulholland (2-0)/Megill (0-2)	18-1	4-0	1	+1.0	3:30	2790
	#9 Arizona * %	W, 5-4	5-10-2	4-4-1	Engelbrekt (1-0)/Deason (1-1)	19-1	5-0	1	+1.0	2:58	3190
	#9 Arizona * %	W, 11-7	11-15-0	7-7-1	Eisert (1-0)/Gomez (2-3)	20-1	6-0	1	+2.0	3:36	2981
	at Saint Mary's	W, 4-3	4-9-1	3-11-1	Engelbrekt (2-0)/Milam (1-1)	21-1	7.0	1		2:59	550
3/31	at #11 Stanford *	W, 3-1	3-7-0	1-4-2	Heimlich (5-0)/Bubic (2-4)	22-1	7-0		+2.0	2:43	1653
4/1 4/2	at #11 Stanford * at #11 Stanford *	W, 15-7 W, 7-0	15-25-0 7-8-2	7-11-2 0-9-2	Eisert (2-0)/Thorne (1-1) Thompson (6-0)/Castellanos (4-1)	23-1 24-1	8-0 9-0		+3.0 +3.0	3:34 2:31	1867 1867
4/2	at Portland	W, 7-0 W, 4-3	4-7-0	3-4-0	Eisert (3-0)/Miller (1-5)/Mulholland (3)	25-1	9-0	1	+3.0	3:13	1300
4/7	Utah *	W, 5-4	5-10-2	4-10-4	Mulholland (3-0)/Drachler (0-2)	26-1	10-0	1	+3.5	3:25	2912
4/8	Utah *	W, 5-4 (16)	5-10-1	4-10-0	Mulholland (4-0)/Bauerle (0-1)	27-1	11-0		+3.5	4:59	3284
4/9	Utah *	W, 5-1	5-8-0	1-1-0	Thompson (7-0)/Lapiana (2-4)/Hickey (1)	28-1	12-0		+4.5	2:38	3250
4/11	Gonzaga	Rained Out									
4/13	at Washington * %	L, 2-3	2-11-2	3-8-1	Bremer (4-2)/Heimlich (5-1)	28-2	12-1	1	+3.5	3:28	1136
4/14	at Washington * %	W, 5-2	5-15-0	2-9-1	Fehmel (4-1)/Nierenberg (1-2)/Mulholland (4)	29-2	13-1	1	+4.5	3:28	2478
4/15	at Washington * %	W, 3-0	3-8-0	0-7-0	Thompson (8-0)/DeMers (3-3)/Mulholland (5)		14-1		+5.0		2690
4/21	at UCLA *	W, 4-2 (10)	4-8-1	2-4-1	Mulholland (5-0)/Bird (4-1)	31-2	15-1		+6.0	3:47	1209
	at UCLA * ^	L, 1-7	1-5-0	7-12-1	Ceja (2-3)/Fehmel (4-2)	31-3	15-2		+5.0	3:07	1475
	at UCLA *	W, 2-1	2-5-1	1-6-0	Verburg (1-0)/Bird (4-2)/Eisert (1)	32-3	16-2		+5.0	3:18	1377
	Oregon % USC *	<u>Rained Out</u> W, 3-1	3-9-0	1-1-1	Heimlich (6-1)/Stubbs (0-3)/Rasmussen (1)	22.2	17-2	1	+6.0	2:26	3367
	USC *	L, 5-7 (10)	5-10-1	7-11-1	Manning (2-1)/Mulholland (5-1)	33-3 33-4	17-2		+5.0	2.20 3:49	3420
	USC *	W, 10-1	10-9-0	1-6-0	Thompson (9-0)/Crouse (2-6)	34-4	18-3		+5.5	3:12	3351
5/2	Oregon %	W, 4-1	4-8-0	1-2-0	Britton (1-0)/Nelson (0-1)/Eisert (2)	35-4	10 0		0.0	2:32	3316
5/5	California * %	W, 8-0	8-13-0	0-7-0	Heimlich (7-1)/Horn (4-4)	36-4	19-3	1	+5.5	2:41	3423
5/6	California * %	W, 11-10	11-8-1	10-13-1	Rasmusen (1-0)/Sabouri (1-3)	37-4	20-3	1	+5.5	2:59	3593
5/7	California * %	W, 10-2	10-10-0	2-10-2	Thompson (10-0)/Ladrech (2-2)	38-4	21-3	1	+6.5	3:10	3551
5/11	at Oregon * %	W, 6-1	6-11-0	1-9-2	Heimlich (8-1)/Stringer (2-4)/Eisert (3)	39-4	22-3	1	+7.0	3:21	2209
5/12	at Oregon * %	W, 5-4	5-5-1	4-7-4	Engelbrekt (3-0)/Peterson (10-3)/Verburg (2)	40-4	23-3		+7.5		2834
		W, 1-0	1-9-0	0-3-0	Thompson (11-0)/Mercer (5-6)/Eisert (4)	41-4	24-3	1	+7.5	3:21	3517
<u>5/16</u>	(3) vs. Portland	W, 7-1	7-13-4	1-6-0	Mulholland (6-1)/Budnick (1-9) Heimlich (9-1)/Sunitsch (2-4)	42-4	0E 0	1	17 F		3906
5/19 5/20	Washington St. * % Washington St. * %	W, 4-3 W, 5-0	4-7-1 5-9-0	3-8-0 0-2-2	Heimlich (9-1)/Sunitsch (2-4) Thompson (12-0)/Anderson (5-3)	43-4 44-4	25-3 26-3	1 1	+7.5 +7.5		3583 3654
5/20 5/21	Washington St. * %		14-12-1	3-7-1	Rasmussen (2-0)/Allderson (5-3)	44-4 45-4	26-3 27-3	1		2:31	3629 3629
	Abilene Christian		9-6-0	0-5-2	Heimlich (10-1)/Lambright (0-4)	46-4	<u> </u>	1	· / .U	2:29	3432
	Abilene Christian	W, 5-4 (11)	5-11-0	4-15-1	Eisert (4-0)/Watkins (0-1)	47-4					3605
,	Abilene Christian	W, 11-0 (7)	11-8-1	0-2-2	Rasmussen (3-0)/Ruot (0-5)	48-4					3563
	Abilene Christian	W, 4-2	4-8-2	2-6-1	Britton (2-0)/Skeffington (1-6)/Mulholland (6						3547
6/2	(4) Holy Cross ^	W, 8-2	8-13-2	2-6-1	Thompson (13-0)/King (5-7)	50-4				3:08	3508
6/3	(4) Yale ^	W, 11-0	11-16-1	0-2-1	Heimlich (11-1)/Brodkowitz (6-3)	51-4				2:49	3474
6/4	(4) Yale	W, 8-1	8-12-1	1-10-2	Eisert (5-0)/Espig (1-1)	52-4				3:19	3456
% Gan ^ Gam (1) Sui	12 Conference Game ne airs on Pac-12 Netu re airs on ESPNU rprise, Ariz. rrgice, Ariz.										
	rprise, Ariz. izer. Ore										

(3) Keizer, Ore.

(4) NCAA Corvallis Regional

2006 & 2007 NATIONAL CHAMPIONS • 2013, 2014, 2017 PAC-12 CHAMPIONS • 2005, 2006 PAC-10 CHAMPIONS

5 College World Series Appearances: 1952, 2005, 2006, 2007, 2013 | **6 NCAA Super Regional Appearances:** 2005, 2006, 2007, 2011 2013, 2017 **17 NCAA Regional Appearances:** 1952, 1962, 1963, 1983, 1985, 1986, 2005, 2006, 2007, 2009, 2010, 2011, 2012, 2013, 2014, 2015, 2017

2017 OREGON STATE BASEBALL AT A GLANCE/HOME RUN BREAKDOWN

Twitter.com/BeaverBaseball Instagram.com/BeaverBaseball Facebook.com/OregonStateBaseball

Category	<u>Hom</u> e	Road N	eutral (<u> Dverall</u>	No.	Player		Dat
Record	29-1	15-2	8-1	52-4	1	Madrig	al (1)	2/1
Pac-12 record	14-1	13-2	0-0	27-3	2	Larnacl		2/2
Non-Conf. record	15-0	2-0	8-1	25-1	3	Harriso	. ,	2/2
Versus Top 25	3-0	3-0	0-0	6-0	4	Madrig		3/4
Versus Top 10	3-0	0-0	0-0	3-0	5	Madrig	· · /	ý 3/1
					6	Harriso	()	3/1
February	0-0	0-0	7-1	7-1	7	Grenier	· · /	3/1
March	10-0	5-0	0-0	15-0	8		man (1)	4/2
April	5-1	7-2	0-0	12-3	9	Grenier	· · ·	4/2
May	11-0	3-0	1-0	15-0	10	Grenier	· /	4/4
June	3-0	0-0	0-0	3-0	11	Grenier		4/5
Sunday	8-0	2-0	2-0	12-0	12	Harriso	` '	4/5
Monday	0-0	0-0	1-0	1-0	13	Gretler	. ,	4/2
Tuesday	1-0	2-0	1-0	4-0	14	Harriso	. ,	4/3
Wednesday	0-0	0-0	0-0	0-0	15	Harriso	· · /	5/6
Thursday	2-0	2-1	1-0	5-1	16	Kwan (1	. ,	5/6
Friday	9-0	5-0	2-1	16-1	17		, man (2)	
Saturday	9-1	4-1	1-0	14-2	18	Gretler	· · /	5/1
octoriouy.					19	Grenier	· /	5/1
Black uniforms	10-0	4-1	4-0	18-1	20	Larnacl	. ,	5/1
Cream uniforms	3-0	0-0	1-0	4-0	21	Madrig		5/2
Gray uniforms	1-0	11-1	0-0	12-1	22	Larnach	· /	5/2
Orange uniforms	6-1	0-0	1-1	7-2	23	Atwood	. ,	5/2
White uniforms	9-0	0-0	2-0	<u> </u>	23	Gretler	· ·	5/2 6/2
	0-0	0.0	2-0	11-0	24	Anders	. ,	6/3
Dev	17-1	8-0	7-1	32-2	26	Harriso	. ,	6/3
Day	12-0	7-2	1-0	20-2	20	Gretler	• •	6/4
Night vs. Left	16-0	7-2	2-0	25-1	21	GIELIEI	(4)	0/4
vs. Right	13-1	8-1	6-1	27-3	Total	. 97	Home:	16
və. nigitt	10-1	0-1	0-1	27-0	Solo:		2-Run:	
Scoring first	22-0	11-1	7-0	40-1		eft: 14	vs. Rigl	
0-2 runs	1-0	3-2	1-1	5-3		2:12	Non-Co	
3-5 runs	15-1	8-0	3-0	26-1	Ahea		Behind	
6-9 runs	5-0	2-0	2-0	9-0	Alled	u. 12	Deminu	. 9
	8-0	2-0	2-0	12-0	* Indi	icates In	oido Th	0-D/
10+ runs Opponent scores first	 7-1	4-1	1-1	12-0	inu	Cales II	ISIUE-III	e-Po
0-2 runs	19-0	11-0	7-0	37-0				
	8-0	3-1	1-0	12-1				
<u>3-5 runs</u> 6-9 runs								
	<u>1-1</u> 1-0	1-1	0-1	2-3				
10+ runs	1-0	0-0	0-0	1-0				
1-run cames	7-0	5-1	1-0	13-1				
1-run games	<u> </u>	3-0	0-0	6-1				
2-run games		<u>3-0</u> 4-1						
5+ runs	12-0	4-1	3-1	19-2				
Leading after 6	0F 1	11 0	0.0	1 1 1				
	25-1	11-0	8-0	44-1				
	0E 1	10 0	0 0	10 1				
Leading after 7	25-1	13-0	8-0	46-1				
Leading after 7 Leading after 8	24-0	13-0	8-0	45-0				
Leading after 7 Leading after 8 Trailing after 6	24-0 1-0	13-0 2-2	8-0 0-1	45-0 3-3)reaon	St
Leading after 7 Leading after 8 Trailing after 6 Trailing after 7	24-0 1-0 1-0	13-0 2-2 3-2	8-0 0-1 0-1	45-0 3-3 4-3		C)regon	St
Leading after 7 Leading after 8 Trailing after 6 Trailing after 7 Trailing after 8	24-0 1-0 1-0 1-0	13-0 2-2 3-2 2-2	8-0 0-1 0-1 0-1	45-0 3-3 4-3 3-3			_	
Leading after 7 Leading after 8 Trailing after 6 Trailing after 7 Trailing after 8 Extra-inning games	24-0 1-0 1-0 1-0 2-1	13-0 2-2 3-2 2-2 1-0	8-0 0-1 0-1 0-1 0-0	45-0 3-3 4-3 3-3 3-1	Wei	ek	BA C	в
Leading after 7 Leading after 8 Trailing after 6 Trailing after 7 Trailing after 8 Extra-inning games Shutouts	24-0 1-0 1-0 2-1 8-0	13-0 2-2 3-2 2-2 1-0 5-0	8-0 0-1 0-1 0-1 0-0 1-0	45-0 3-3 4-3 3-3 3-1 14-0	Pres	ek season	BA C	B
Leading after 7 Leading after 8 Trailing after 6 Trailing after 7 Trailing after 8 Extra-inning games Shutouts Following a win	24-0 1-0 1-0 2-1 8-0 27-1	13-0 2-2 3-2 2-2 1-0 5-0 13-2	8-0 0-1 0-1 0-1 0-0 1-0 6-1	45-0 3-3 4-3 3-3 3-1 14-0 46-4	Pres Feb	ek season . 20	BA C 9 5 8 5	B
Leading after 7 Leading after 8 Trailing after 6 Trailing after 7 Trailing after 8 Extra-inning games Shutouts Following a win	24-0 1-0 1-0 2-1 8-0	13-0 2-2 3-2 2-2 1-0 5-0	8-0 0-1 0-1 0-1 0-0 1-0	45-0 3-3 4-3 3-3 3-1 14-0	Pres Feb. Feb.	ek season . 20 . 27	BA C 9 { 8 { 8 4	B 5 5 4
Leading after 7 Leading after 8 Trailing after 6 Trailing after 7 Trailing after 8 Extra-inning games Shutouts Following a win Following a loss	24-0 1-0 1-0 2-1 8-0 27-1 1-0	13-0 2-2 3-2 2-2 1-0 5-0 13-2 2-0	8-0 0-1 0-1 0-0 1-0 6-1 1-0	45-0 3-3 4-3 3-3 3-1 14-0 46-4 4-0	Pres Feb Feb	ek season . 20 . 27 ch 6	BA C 9 5	5 5 4 3
Leading after 7 Leading after 8 Trailing after 6 Trailing after 7 Trailing after 8 Extra-inning games Shutouts Following a win Following a loss Out-hit opponent	24-0 1-0 1-0 2-1 8-0 27-1 1-0 21-0	13-0 2-2 3-2 2-2 1-0 5-0 13-2 2-0 11-1	8-0 0-1 0-1 0-0 1-0 6-1 1-0 6-0	45-0 3-3 4-3 3-1 14-0 46-4 4-0 38-1	Pres Feb Feb Mar Mar	ek season . 20 . 27 ch 6 ch 13	BA C 9 5 8 4 5 3	B 5 5 4 3
Leading after 7 Leading after 8 Trailing after 6 Trailing after 7 Trailing after 8 Extra-inning games Shutouts Following a win Following a loss Out-hit opponent Opponent out-hit	24-0 1-0 1-0 2-1 8-0 27-1 1-0 21-0 4-1	13-0 2-2 3-2 2-2 1-0 5-0 13-2 2-0 13-2 2-0 11-1 5-1	8-0 0-1 0-1 0-0 1-0 6-1 1-0 6-0 1-1	45-0 3-3 4-3 3-1 14-0 46-4 4-0 38-1 10-3	Pres Feb Feb Mar Mar Mar	ek season . 20 . 27 ch 6 ch 13 ch 20	BA C 9 5 8 5 5 5 4 7	B 5 4 3 1
Leading after 7 Leading after 8 Trailing after 6 Trailing after 7 Trailing after 8 Extra-inning games Shutouts Following a win Following a loss Out-hit opponent Opponent out-hit Hits are equal	24-0 1-0 1-0 2-1 8-0 27-1 1-0 21-0 4-1 3-0	13-0 2-2 3-2 1-0 5-0 13-2 2-0 13-2 2-0 11-1 5-1 0-0	8-0 0-1 0-1 0-0 1-0 6-1 1-0 6-0 1-1 1-0	45-0 3-3 4-3 3-1 14-0 46-4 4-0 38-1 10-3 4-0	Pres Feb Feb Mar Mar Mar	ek season . 20 . 27 ch 6 ch 13 ch 20 ch 27	BA C 9 5 8 5 5 7 4 7 1 7	B 5 4 3 1 1 1
Leading after 7 Leading after 8 Trailing after 6 Trailing after 7 Trailing after 8 Extra-inning games Shutouts Following a win Following a loss Out-hit opponent Opponent out-hit Hits are equal OSU Quality Start	24-0 1-0 1-0 2-1 8-0 27-1 1-0 21-0 4-1 3-0 19-0	13-0 2-2 3-2 2-2 1-0 5-0 13-2 2-0 13-2 2-0 11-1 5-1 0-0 12-1	8-0 0-1 0-1 0-0 1-0 6-1 1-0 6-0 1-1 1-0 1-0 4-0	45-0 3-3 4-3 3-1 14-0 46-4 4-0 38-1 10-3 4-0 35-1	Pres Feb Feb Mar Mar Mar Apri	ek 5eason 20 27 ch 6 ch 13 ch 20 ch 27 l 3	BA C 9 5 8 5 5 5 4 7 1 7	B 5 4 3 1 1 1
Leading after 7 Leading after 8 Trailing after 6 Trailing after 7 Trailing after 8 Extra-inning games Shutouts Following a win Following a loss Out-hit opponent Opponent out-hit Hits are equal OSU Quality Start	24-0 1-0 1-0 2-1 8-0 27-1 1-0 21-0 4-1 3-0	13-0 2-2 3-2 1-0 5-0 13-2 2-0 13-2 2-0 11-1 5-1 0-0	8-0 0-1 0-1 0-0 1-0 6-1 1-0 6-0 1-1 1-0	45-0 3-3 4-3 3-1 14-0 46-4 4-0 38-1 10-3 4-0	Pres Feb Feb Mar Mar Mar Apri Apri	ek 5eason 20 27 ch 6 ch 13 ch 20 ch 27 l 3 l 10	BA C 9 5 8 5 4 7 1 7 1 7	B 5 5 4 3 1 1 1 1 1 1
Leading after 7 Leading after 8 Trailing after 6 Trailing after 7 Trailing after 8 Extra-inning games Shutouts Following a win Following a loss Out-hit opponent Opponent out-hit Hits are equal OSU Quality Start Opp. Quality Start	24-0 1-0 2-1 8-0 27-1 1-0 27-1 1-0 21-0 4-1 3-0 19-0 4-0	13-0 2-2 3-2 2-2 1-0 5-0 13-2 2-0 13-2 7 	8-0 0-1 0-1 0-0 1-0 6-1 1-0 6-0 1-1 1-0 4-0 0-1	45-0 3-3 4-3 3-1 14-0 46-4 4-0 38-1 10-3 4-0 35-1 9-2	Pres Feb Feb Mar Mar Mar Apri Apri Apri	ek season . 20 . 27 ch 6 ch 13 ch 20 ch 27 l 3 l 10 l 17	BA C 9 § 8 § 5 \$ 4 \$ 1 \$ 1 \$ 1 \$ 1 \$ 1 \$	B 5 4 3 1 1 1 1 1 1 1 1
Leading after 7 Leading after 8 Trailing after 6 Trailing after 7 Trailing after 8 Extra-inning games Shutouts Following a win Following a loss Out-hit opponent Opponent out-hit Hits are equal OSU Quality Start Opp. Quality Start	24-0 1-0 1-0 2-1 8-0 27-1 1-0 21-0 4-1 3-0 19-0 4-0 14-0	13-0 2-2 3-2 2-2 1-0 5-0 13-2 2-0 13-2 2-0 11-1 5-1 0-0 12-1	8-0 0-1 0-1 0-0 1-0 6-1 1-0 6-0 1-1 1-0 1-0 4-0	45-0 3-3 4-3 3-1 14-0 46-4 4-0 38-1 10-3 4-0 35-1 9-2 24-1	Pres Feb Feb Mar Mar Mar Apri Apri Apri	ek season . 20 . 27 ch 6 ch 13 ch 20 ch 27 l 3 l 10 l 17 l 24	BA C 9 § 8 § 5 § 4 ° 1 ° 1 ° 1 °	B 5 4 3 1 1 1 1 1 1 1 1 1
Leading after 7 Leading after 8 Trailing after 6 Trailing after 7 Trailing after 7 Trailing after 8 Extra-inning games Shutouts Following a win Following a win Following a loss Out-hit opponent Opponent out-hit Hits are equal OSU Quality Start OSU Quality Start Opp. Quality Start Make 0 errors Make 1 error	24-0 1-0 1-0 2-1 8-0 27-1 1-0 21-0 4-1 3-0 19-0 19-0 4-0 19-0 7-1	13-0 2-2 3-2 2-2 1-0 5-0 13-2 2-0 7 11-1 5-1 0-0 12-1 5-1 5-1 9-1 6-0	8-0 0-1 0-1 0-0 1-0 6-1 1-0 6-0 1-1 1-0 4-0 0-1 0-1 1-0 3-0	45-0 3-3 4-3 3-1 14-0 46-4 4-0 38-1 10-3 4-0 35-1 9-2 24-1 16-1	Pres Feb. Mar Mar Mar Mar Apri Apri Apri Apri	ek season . 20 . 27 ch 6 ch 13 ch 20 ch 27 l 3 l 10 l 17 l 24 / 1	BA C 9 5 8 5 4 7 1 7 1 7 1 7 1 7 1 7 1 7 1 7 1 7 1 7	B 5 5 4 3 1 1 1 1 1 1 1 1 1 1 1 1
Leading after 7 Leading after 8 Trailing after 6 Trailing after 7 Trailing after 8 Extra-inning games Shutouts Following a win Following a loss Out-hit opponent Opponent out-hit Hits are equal OSU Quality Start Opp. Quality Start Make 0 errors	24-0 1-0 1-0 2-1 8-0 27-1 1-0 21-0 4-1 3-0 19-0 4-0 14-0	13-0 2-2 3-2 2-2 1-0 5-0 13-2 2-0 13-2 7 	8-0 0-1 0-1 0-0 1-0 6-1 1-0 6-0 1-1 0 4-0 0-1 1-0 3-0 4-1	45-0 3-3 4-3 3-1 14-0 46-4 4-0 38-1 10-3 4-0 35-1 9-2 24-1	Pres Feb. Feb. Mar Mar Mar Apri Apri Apri May May	ek season . 20 . 27 ch 6 ch 13 ch 20 ch 27 l 3 l 10 l 10 l 17 l 24 ch 24 ch 27 season ch 27 ch 20 ch 20 ch 20 ch 20 ch 20 ch 20 ch 20 ch 20 ch 3 ch 20 ch 20 ch 3 ch 20 ch 3 ch 20 ch 3 ch 20 ch 13 ch 20 ch 20 ch 3 ch 20 ch 13 ch 20 ch 20 ch 13 ch 20 ch 20 ch 13 ch 20 ch 20 ch 20 ch 20 ch 13 ch 20 ch 20 ch 20 ch 20 ch 20 ch 13 ch 20 ch	BA C 9 5 8 5 4 7 1 7 1 7 1 7 1 7 1 7 1 7 1 7 1 7 1 7	B 5 5 4 1 1 1 1 1 1 1 1 1
Leading after 7 Leading after 8 Trailing after 6 Trailing after 7 Trailing after 8 Extra-inning games Shutouts Following a win Following a loss Out-hit opponent Opponent out-hit Hits are equal OSU Quality Start Opp. Quality Start Opp. Quality Start Make 0 errors Make 1 error Make 2+ errors Opp. makes 0 errors	24-0 1-0 2-1 8-0 27-1 1-0 21-0 4-0 19-0 19-0 4-0 7-1 7-0 9-0	13-0 2-2 3-2 2-2 1-0 5-0 13-2 2-0 7 11-1 5-1 0-0 12-1 5-1 5-1 9-1 6-0	8-0 0-1 0-1 0-0 1-0 6-1 1-0 6-0 1-1 1-0 4-0 0-1 1-0 3-0 4-1 2-1	45-0 3-3 4-3 3-1 14-0 46-4 4-0 38-1 10-3 4-0 38-1 10-3 4-0 35-1 9-2 24-1 16-1 12-2 17-1	Pres Feb Feb Mar Mar Mar Apri Apri Apri May May May	ek 5eason 20 27 ch 6 ch 13 ch 20 ch 27 I 3 I 10 I 17 I 24 1 24 1 24 1 24 1 2 1 2 1 2 1 2 1 2 1 2 1 2 1 2 2 2 2 2 2 2 2 2 2 2 2 2	BA C 9 § 8 § 5 3 4 7 1 7 1 7 1 7 1 7 1 7 1 7 1 7 1 7 1 7 1 7 1 7 1 7 1 7 1 7 1 7 1 7	B 5 5 4 1 1 1 1 1 1 1 1 1 1 1 1
Leading after 7 Leading after 8 Trailing after 6 Trailing after 7 Trailing after 7 Trailing after 8 Extra-inning games Shutouts Following a win Following a win Following a loss Out-hit opponent Opponent out-hit Hits are equal OSU Quality Start Opp. Quality Start Opp. Quality Start Make 0 errors Make 1 error Make 2+ errors	24-0 1-0 1-0 2-1 8-0 27-1 1-0 21-0 4-1 3-0 19-0 4-0 19-0 19-0 19-0 19-0 7-1 7-0	13-0 2-2 3-2 2-2 1-0 5-0 13-2 2-0 11-1 5-1 0-0 12-1 5-1 5-1 9-1 6-0 1-1	8-0 0-1 0-1 0-0 1-0 6-1 1-0 6-0 1-1 0 4-0 0-1 1-0 3-0 4-1	45-0 3-3 4-3 3-1 14-0 46-4 4-0 38-1 10-3 4-0 35-1 9-2 24-1 16-1 12-2	Pres Feb Feb Mar Mar Mar Apri Apri Apri May May May	ek 5eason 20 27 ch 6 ch 13 ch 20 ch 27 I 3 I 10 I 17 I 24 1 24 1 24 1 24 1 2 1 2 1 2 1 2 1 2 1 2 1 2 1 2 2 2 2 2 2 2 2 2 2 2 2 2	BA C 9 § 8 § 5 3 4 7 1 7 1 7 1 7 1 7 1 7 1 7 1 7 1 7 1 7 1 7 1 7 1 7 1 7 1 7 1 7 1 7	B 5 5 4 1 1 1 1 1 1 1 1 1

				Ho	me Run	Breakdown				
No.	Player		Date	0	pponent/F	Pitcher	On	Inn.	Out	Count
1	Madriga	al (1)	2/17	D	uke/Stallin	gs (L)	2	2	2	0-0
2	Larnach	า (1)	2/20		ndiana/Hob		0	4	0	0-0
З	Harriso	n (1)	2/25	Ν	lebraska/M	eyers (L)	1	1	2	1-0
4	Madriga	al (2)	3/4	U	IC Davis/Ba	rraza (L)	0	7	2	1-0
5	Madriga	al (3)	3/10	В	all State/Bi	utler (R)	0	1	0	1-1
6	Harriso	n (2)	3/11	В	all State/M	arnon (L)	0	5	0	1-0
7	Grenier	(1)	3/17	A	rizona Stat	e/Marsh (R)	0	8	2	0-2
8	Rutschi	• • •	4/2		,	stellanos (L)	1	7	2	3-1
9	Grenier	(2)	4/2	S	tanford/Ca	stellanos (L)	0	9	1	3-1
10	Grenier	· /	4/4		ortland/Bu	· · /	1	2	2	2-1
11	Grenier	· /	4/9		ltah/Lapian	· · /	2	З	1	0-2
12	Harriso	n (3)	4/9		ltah/Lapian		0	5	1	3-2
13	Gretler	· /	4/29		ISC/Clarke		0	4	1	2-2
14	Harriso	. ,	4/30		ISC/Crouse	()	1	1	2	0-0
15	Harriso	· · /	5/6		,	atulovich (R)	1	1	1	0-1
16	Kwan (1	/	5/6		alifornia/M	· · /	З	6	2	2-2
17		man (2)	5/11		regon/Strir	,	0	4	0	1-0
18	Gretler	. ,	5/11		regon/Strir	0 ()	0	4	2	0-0
19	Grenier	· /	5/16		ortland/Bu	()	0	5	0	1-2
20	Larnach	. ,	5/16		ortland/Ho	()	1	5	2	0-1
21	Madriga	· ·	5/21		0	State/Sunitsch ('	5	2	2-0
22	Larnach	. ,	5/26			stian/Brewer (R)	2	6	2	2-0
23	Atwood	· /	5/28			tian/Skeffington (I	'	2	2	2-2
24	Gretler	. ,	6/2		loly Cross/C	,	0	7	1	2-0
25	Anders	· · /	6/3		ale/Brodko	· · /	0	1	2	1-1
26	Harriso	· · /	6/3		ale/Brodko	· · ·	1	З	2	3-1
27	Gretler	(4)	6/4	Ya	ale (Espig (L)	2	5	2	2-2
Total:		Home: 1			ad: 6	Neutral: 5				
Solo:		2-Run:	-	3-F	Run: 5	Grand Slam: 1				
vs. Le		vs. Rigi								
Pac-1		Non-Co								
Ahea	d: 12	Behind	5	Eve	en: 6	First Pitch: 4				

ark; ^ Indicates Leadoff Home Run

	Oreg	on St	ate In	The P	olls	
Week	BA	СВ	USA	D1	PG	NCBWA
Preseason	9	5	7	8	7	7
Feb. 20	8	5	7	8	7	5
Feb. 27	8	4	7	7	7	4
March 6	5	З	4	4	5	5
March 13	4	1	2	2	4	2
March 20	2	1	2	1	2	2
March 27	1	1	1	1	1	1
April 3	1	1	1	1	1	1
April 10	1	1	1	1	1	1
April 17	1	1	1	1	1	1
April 24	1	1	1	1	1	1
May 1	1	1	1	1	1	1
May 8	1	1	1	1	1	1
May 15	1	1	1	1	1	1
May 22	1	1	1	1	1	1
May 29	1	1	1	1	1	1

In The Della

2005, 2006 PAC-10 CHAMPIONS • 2013, 2014, 2017 PAC-12 CHAMPIONS • 2006 & 2007 NATIONAL CHAMPIONS 5 College World Series Appearances: 1952, 2005, 2006, 2007, 2013 | 6 NCAA Super Regional Appearances: 2005, 2006, 2007, 2011 2013, 2017

17 NCAA Regional Appearances: 1952, 1962, 1963, 1983, 1985, 1986, 2005, 2006, 2007, 2009, 2010, 2011, 2012, 2013, 2014, 2015, 2017

2017 OREGON STATE BASEBALL HONORS/AWARDS

2017 Honors

Jack Anderson

- All-Pac-12 Conference First Team
- CoSIDA Academic All-District 8
- Pac-12 All-Academic First Team

Andy Atwood

• Pac-12 All-Academic Second Team

<u>Christian Donahue</u>

• Pac-12 All-Academic Honorable Mention

Max Engelbrekt

- Pac-12 All-Academic First Team
- Senior CLASS Award Candidate
- NCBWA Stopper of the Year Watch List

Bryce Fehmel

- Pac-12 Pitcher of the Week (3/28)
- Pac-12 All-Academic Honorable Mention
- Collegiate Baseball Preseason Second Team All-America
- NCBWA Preseason Third Team All-America

Cadyn Grenier

- All-Pac-12 Conference First Team
- Pac-12 Player of the Week (3/21)
- Pac-12 All-Academic Second Team
- Corvallis Regional All-Tournament Team

Michael Gretler

- All-Pac-12 Conference Honorable Mention
- Pac-12 All-Academic Second Team
- Corvallis Regional All-Tournament Team

KJ Harrison

- All-Pac-12 Conference First Team
- Pac-12 Player of the Week (3/28)
- CoSIDA Academic All-District 8
- Pac-12 All-Academic Honorable Mention
- Corvallis Regional All-Tournament Team
 Salahan Railwan Auranal Westels List
- Golden Spikes Award Watch List
- Collegiate Baseball Preseason Third Team All-America
- Perfect Game Preseason Third Team All-America

Luke Heimlich

- Pac-12 Pitcher of the Week (2/21)
- Pac-12 Pitcher of the Week (4/24)
- Pac-12 Pitcher of the Week (5/8)
- Collegiate Baseball All-America First Team
- All-Pac-12 Conference First Team
- Pac-12 All-Academic Honorable Mention
- Golden Spikes Award Semifinalist
- College Baseball Hall of Fame National Collegiate Pitcher of the Year
- Finalist
- Dick Howser Trophy Semifinalist
- Corvallis Regional All-Tournament Team

Steven Kwan

- All-Pac-12 Conference Honorable Mention
- Pac-12 All-Academic Honorable Mention
- Corvallis Regional Most Outstanding Player
- Corvallis Regional All-Tournament Team

<u>Trevor Larnach</u>

- All-Pac-12 Conference Honorable Mention
- Pac-12 All-Academic Honorable Mention
- Corvallis Regional All-Tournament Team

<u>Nick Madrigal</u>

- Pac-12 Player Of The Year
- Pac-12 Defensive Player Of The Year
- All-Pac-12 Conference First Team
- Pac-12 All-Defensive Team
- Pac-12 Player Of The Week (April 3)
- Pac-12 All-Academic Honorable Mention
- Golden Spikes Award Semifinalist
- Brooks Wallace Award Watch List
- Baseball America Preseason First Team All-America
- D1Baseball.com Preseason First Team All-America
- Perfect Game Preseason First Team All-America
 NCBWA Preseason Third Team All-America

<u>Jake Mu</u>lholland

- All-Pac-12 Conference Honorable Mention
- Pac-12 Pitcher of the Week (4/10)
- NCBWA Midseason Stopper of the Year Watch List

Drew Rasmussen

• Pac-12 All-Academic Honorable Mention

Adley Rutschman

- All-Pac-12 Conference Honorable Mention
- Corvallis Regional All-Tournament Team

Zak Taylor

• Pac-12 All-Academic Honorable Mention

<u>Jake Thompson</u>

- All-Pac-12 Conference First Team
- NCBWA National Pitcher of the Month for April (5/8)
- Pac-12 Pitcher of the Week (3/21)
- Pac-12 Pitcher of the Week (5/22)
- Collegiate Baseball All-America First Team
- Pac-12 Conference First Team
- CoSIDA Academic All-America First Team
- Pac-12 All-Academic First Team
- Gregg Olson Award Semifinalist
- Dick Howser Trophy Semifinalist
- College Baseball Hall of Fame National Collegiate Pitcher of the Year Semifinalist
- CoSIDA Academic All-District 8

Sam Tweedt

• Pac-12 All-Academic Honorable Mention

OFFENSIVE BREAKDOWN

	R	ecor	d Bv	Playe	er Sta	irts			
Player	C	1B	2B	3B	SS	LF	CF	RF	DH
Anderson	0-0	0-0	0-0	0-0	0-0	4-0	1-0	31-3	0-0
Armstrong	0-0	0-0	3-1	3-0	0-0	0-0	0-0	0-0	1-0
Atwood	0-0	0-0	1-0	7-0	0-0	4-0	8-1	0-0	0-0
Cary	0-0	0-0	0-0	0-0	0-0	0-0	20-2	0-0	0-0
Casey	0-0	0-0	0-0	0-0	0-0	0-0	0-0	0-0	0-0
Donahue	0-0	0-0	1-0	0-0	0-0	33-3	0-0	0-0	1-0
Grenier	0-0	0-0	20-1	3-1	29-2	0-0	0-0	0-0	0-0
Gretler	5-1	4-0	0-0	38-3	0-0	0-0	0-0	0-0	0-0
Harrison	4-0	31-4	0-0	0-0	0-0	0-0	0-0	0-0	9-0
Jones	0-0	0-0	0-0	0-0	0-0	3-0	1-0	1-0	0-0
Kwan	0-0	0-0	0-0	0-0	0-0	8-1	22-1	4-0	0-0
Larnach	0-0	0-0	0-0	0-0	0-0	0-0	0-0	16-1	33-2
Madrigal	0-0	0-0	25-2	0-0	23-2	0-0	0-0	0-0	0-0
Malone	0-0	5-0	0-0	0-0	0-0	0-0	0-0	0-0	3-0
Mendazona	0-0	0-0	2-0	1-0	0-0	0-0	0-0	0-0	0-0
Rutschman	43-3	1-0	0-0	0-0	0-0	0-0	0-0	0-0	2-1
Taylor	0-0	11-0	0-0	0-0	0-0	0-0	0-0	0-0	3-1
Willy	0-0	0-0	0-0	0-0	0-0	0-0	0-0	0-0	0-0
Zalesky	0-0	0-0	0-0	0-0	0-0	0-0	0-0	0-0	0-0

	Reco	rd By	/ Bati	ting C)rder	Star	ts		
Player	1	2	3	4	5	6	7	8	9
Anderson	1-0	6-1	6-0	3-0	7-1	4-1	6-0	2-0	1-0
Armstrong	0-0	0-0	0-0	0-0	0-0	0-0	0-0	3-0	4-1
Atwood	0-0	0-0	0-0	0-0	4-0	5-0	4-0	3-0	4-1
Cary	0-0	2-0	0-0	0-0	0-0	3-0	3-1	4-0	8-1
Casey	0-0	0-0	0-0	0-0	0-0	0-0	0-0	0-0	0-0
Donahue	0-0	12-2	5-0	0-0	0-0	6-1	8-0	3-0	1-0
Grenier	3-0	0-0	1-0	0-0	4-1	6-1	9-1	12-1	17-0
Gretler	0-0	1-0	2-0	2-1	15-1	8-1	11-0	7-1	1-0
Harrison	0-0	0-0	23-2	15-2	2-0	4-0	2-0	0-0	0-0
Jones	0-0	1-0	0-0	0-0	0-0	0-0	1-0	0-0	3-0
Kwan	3-0	27-1	0-0	0-0	0-0	0-0	0-0	1-0	3-1
Larnach	0-0	0-0	9-2	22-1	8-0	8-0	2-0	0-0	0-0
Madrigal	45-4	3-0	0-0	0-0	0-0	0-0	0-0	0-0	0-0
Malone	0-0	0-0	2-0	0-0	1-0	4-0	0-0	1-0	0-0
Mendazona	0-0	0-0	0-0	0-0	0-0	0-0	0-0	0-0	3-0
Rutschman	0-0	0-0	4-0	10-0	10-1	2-0	4-1	10-2	6-0
Taylor	0-0	0-0	0-0	0-0	1-0	2-0	4-1	6-0	1-0
Willy	0-0	0-0	0-0	0-0	0-0	0-0	0-0	0-0	0-0
Zalesky	0-0	0-0	0-0	0-0	0-0	0-0	0-0	0-0	0-0

	Batter Breakdown															
	Mul	ltiple-	Hit Ga	ames		Mu	Itiple-	RBI G	ames		Home	e Runs				
Player	2	3	4	5+	Tot.	2	3	4	5+	Tot.	Solo	2-Run	3-Run	GS	Tot.	Last
Anderson	10	2	-	-	12	4	-	-	-	4	1	-	-	-	1	6/3 vs. YALE
Armstrong	2	-	-	-	2	1	1	-	-	2	-	-	-	-	-	-
Atwood	2	-	-	-	2	2	-	-	-	2	1	-	-	-	1	5/28 vs. ACU
Cary	2	2	-	-	4	2	1	-	-	З	-	-	-	-	-	-
Casey	-	-	-	-	-	-	-	-	-	-	-	-	-	-	-	-
Donahue	8	-	-	-	8	3	-	-	-	3	-	-	-	-	-	-
Grenier	10	2	-	-	12	4	2	-	-	6	3	1	1	-	5	5/16 vs. PORT
Gretler	14	З	-	-	17	4	2	-	-	6	3	-	1	-	4	6/4 vs. YALE
Harrison	13	4	1	-	18	3	З	1	-	7	2	4	-	-	6	6/3 vs. YALE
Jones	1	-	-	-	1	-	1	-	-	1	-	-	-	-	-	-
Kwan	9	2	1	-	12	1	1	1	-	3	-	-	-	1	1	5/6 vs. CAL
Larnach	11	1	-	-	12	4	З	-	-	7	1	1	1	-	3	5/26 vs. ACU
Madrigal	17	7	2	-	26	5	2	-	1	8	2	-	2	-	4	5/21 vs. WSU
Malone	2	-	-	-	2	1	-	-	-	1	-	-	-	-	-	-
Mendazona	-	-	-	-	-	-	-	-	-	-	-	-	-	-	-	-
Rutschman	7	4	-	-	11	5	2	-	-	7	1	1	-	-	2	5/11 vs. ORE
Taylor	1	-	-	-	1	2	-	-	-	2	-	-	-	-	-	-
Willy	-	-	-	-	-	-	-	-	-	-	-	-	-	-	-	-
Zalesky	-	-	-	-	-	-	-	-	-	-	-	-	-	-	-	-
Totals	104	27	4	0	135	41	18	2	1	62	14	7	5	1	27	-

Inning-By-Inning													
<u> </u>													
Oregon State	48	33	31	27	42	50	42	44	13	5	337		
Opponents	11	10	11	21	14	9	12	16	12	З	120		

Oregon State 9+ To The Plate

Date	Opponent	Inn.	At Bat	Runs
2/19	Duke	7	9	5
2/23	Nebraska	1	9	4
3/4	UC Davis	1	11	8
3/17	Arizona State	6	10	4
4/1	Stanford	2	9	4
4/1	Stanford	8	10	7
4/30	USC	8	12	6
5/5	California	З	10	4
5/21	Washington State	5	9	7
6/3	Yale	6	9	6
6/4	Yale	З	9	5

5 College World Series Appearances: 1952, 2005, 2006, 2007, 2013 | 6 NCAA Super Regional Appearances: 2005, 2006, 2007, 2011 2013, 2017

Twitter.com/BeaverBaseball Instagram.com/BeaverBaseball Facebook.com/OregonStateBaseball

2017 OREGON STATE BASEBALL

PITCHING BREAKDOWN

				Oregon	State Sta	rters				
Pitcher	Starts	QS	Pct.	#P/Start	IP/Start	PCK	DP	Runs For	R/Start	Team Rec.
Britton, Jordan	3	1	.333	76	5.2	0	0	15	5.0	3-0
Fehmel, Bryce	11	6	.545	81	5.2	1	2	65	5.9	8-3
Heimlich, Luke	16	15	.938	102	7.2	0	6	81	5.1	15-1
Rasmussen, Drew	4	1	.250	72	4.2	0	0	38	9.5	4-0
Thompson, Jake	16	12	.750	99	6.2	0	14	92	5.7	16-0
Tweedt, Sam	6	1	.167	71	4.2	0	2	43	7.1	6-0
Note: Stats are for starts on	ly									

Oregon State Bullpen (Relief Appearances Only)

									1st AB		
Reliever	LAST APP (Dec.)	IP	н	R	ER	BB	SO	SV/OPP	RET/FACED	RI/S	PCT
Britton, Jordan	5/26 vs. ACU (ND)	1.0	2	0	0	0	0	0/0	3/6	3/2	.667
Eisert, Brandon	6/4 vs. Yale (W)	3.2	4	0	0	2	3	4/4	18/20	25/5	.200
Engelbrekt, Max	6/4 vs. Yale (ND)	0.1	0	0	Ο	0	0	5/6	12/16	9/3	.333
Fehmel, Bryce	5/28 vs. ACU (ND)	1.0	1	0	0	0	0	0/0	1/1	1/1	1.000
Gambrell, Grant	5/21 vs. WSU (ND)	0.0	0	0	0	2	0	1/1	4/13	10/4	.400
Hickey, Mitch	5/21 vs. WSU (ND)	0.2	2	1	1	2	0	1/1	3/7	7/1	.143
Mulholland, Jake	6/4 vs. Yale (ND)	1.0	1	0	0	0	1	6/7	23/26	23/3	.130
Paul, Tommy	2/24 vs. Ohio State (ND)	1.2	2	1	1	0	2	0/0	1/2	1/0	.000
Rasmussen, Drew	5/6 vs. California (W)	2.1	5	З	1	0	0	1/1	1/2	3/3	1.000
Thompson, Jake	2/17 vs. Indiana (W)	0.1	0	0	0	0	0	0/0	1/1	2/0	.000
Tweedt, Sam	6/3 vs. Yale (ND)	2.0	0	0	0	0	3	0/0	3/6	5/3	.600
Verburg, Mitchell	5/12 vs. Oregon (S)	0.2	0	0	0	0	1	2/2	10/14	15/4	.267

	W-L	ERA	IP	н	R	ER	BB	SO
Starters	34-3	1.76	352.2	244	79	69	86	326
Relievers	18-1	1.83	157.1	114	41	32	58	142

Oregon State Starters By Month

Month	W-L	ERA	IP	н	ER	BB	SO
February	6-1	1.88	48.0	40	10	12	44
March	9-0	1.42	101.1	52	16	24	91
April	6-2	2.42	93.0	70	25	27	86
May	11-0	1.65	92.2	71	17	18	84
June	2-0	0.96	18.2	11	2	5	23

Oregon State Starters By Location

Month	W-L	ERA	IP	н	ER	BB	SO
Home	19-0	1.68	198.2	122	37	45	190
Road	9-2	1.78	111.1	77	22	28	88
Neutral	6-1	1.88	52.2	45	11	12	48

Oregon State Bullpen By Month

Month	W-L	ERA	SV/OPP	IP	н	ER	BB	SO
February	1-0	0.75	5/5	24.0	15	2	10	22
March	6-0	1.87	4/5	33.2	22	7	9	32
April	6-1	2.47	6/7	51.0	39	14	23	46
May	4-0	1.96	5/5	41.1	31	9	13	30
June	1-0	0.00	0/0	8.1	7	0	З	10

Oregon State Bullpen By Location

Location	W-L	ERA	SV/OPP	IP	н	ER	BB	SO
Home	10-1	2.30	6/7	78.1	62	20	30	63
Road	6-0	1.78	9/10	50.2	36	10	16	51
Neutral	2-0	0.63	5/5	28.1	16	2	12	25

Oregon State Staff By Series/Opponent

_							
Team	W-L	ERA	IP	H	ER	BB	SO
Surprise Classic	4-0	0.75	36.0	23	З	11	37
<u>Big Ten-Pac-12 Ch.</u>	3-1	2.25	36.0	32	9	11	29
UC Davis	3-0	1.00	27.0	14	З	З	27
Ball State	4-0	0.75	36.0	17	З	5	34
Arizona State	3-0	0.33	27.0	9	1	6	25
Arizona	3-0	4.00	27.0	19	12	15	29
Saint Mary's	1-0	3.00	9.0	11	З	2	5
Stanford	3-0	2.67	27.0	24	8	6	18
Portland	2-0	2.00	18.0	10	4	4	25
Utah	3-0	2.38	34.0	21	9	16	25
Washington	2-1	1.04	26.0	24	З	10	26
UCLA	2-1	3.33	27.0	22	10	10	21
USC	2-1	2.25	28.0	18	7	8	26
Oregon	4-0	1.25	36.0	21	5	9	34
California	3-0	3.33	27.0	30	10	5	25
Washington State	3-0	1.33	27.0	17	4	7	20
Abilene Christian	4-0	1.59	34.0	28	6	8	27
NCAA Regional	3-0	0.67	27.0	18	2	8	32

5 College World Series Appearances: 1952, 2005, 2006, 2007, 2013 | **6** NCAA Super Regional Appearances: 2005, 2006, 2007, 2011 2013, 2017 **17** NCAA Regional Appearances: 1952, 1962, 1963, 1983, 1985, 1986, 2005, 2006, 2007, 2009, 2010, 2011, 2012, 2013, 2014, 2015, 2017

PITCHERS APPEARANCES

Pitchers' Appearances

#22 Grant Gambrell

	Jordan Britton								
Date 2/17 2/23 3/28 4/1 5/2 5/12 5/12 5/16 5/26 5/28	Opponent Duke Nebraska Saint Mary's Stanford Oregon Portgon Portland * Abilene Christian Abilene Christian *		 IP 1.0 2.0 0.1 1.0 5.2 0.1 4.2 1.0 6.0 	H 0 1 2 2 1 5 2 3	R 0 1 1 2 1 0 2	ER 0 1 1 2 1 0 2	BB 1 2 0 1 1 0 2 2 2	SO 1 2 0 2 0 4 0 7	NP/S 13/7 44/26 9/6 10/6 72/44 17/9 69/46 12/11 85/53
<u>#37</u> Date	Brandon Eiser Opponent	' <u>t</u> W-L-S	IP	н	R	ER	BB	SO	NP/S
2/17 2/24 3/4 3/26 3/26 3/26 3/26 3/26 3/26 4/1 4/4 4/8 4/14 4/23 4/29 5/2 5/6 5/11 5/13 5/21 5/26 6/4	Duke Ohio State UC Davis Ball State Arizona Saint Mary's Stanford Portland Utah Washington UCLA USC Oregon California Oregon Oregon Washington State Abilene Christian Yale	ND N	1.1 2.1 2.2 2.1 2.0 3.0 3.0 3.0 0.1 3.0 0.1 1.2 3.0 3.0 2.1 1.2 5.0 3.2	0 4 1 0 1 2 3 1 4 1 0 3 2 0 3 4	0 2 2 0 1 0 1 0 1 0 3 0 0 0 0 0 0	0 1 0 1 2 0 1 1 0 1 0 1 0 0 0 0 0	0 1 3 1 2 2 0 1 0 2 0 1 2 1 2	3 0 3 0 1 5 1 3 9 1 0 1 2 6 1 4 1 1 3 3	23/18 35/22 35/24 3/3 16/9 49/28 31/18 44/27 63/36 65/43 9/5 5/3 46/32 38/28 41/23 40/30 35/20 20/13 87/56 70/38
	Max Engelbre Opponent								
Date		W-L-S	IP	н	R	ER	BB	SO	NP/S
2/17 2/20 2/25 2/26 3/9 3/16 3/25 3/28 4/2 4/7 4/23 4/20 5/7 5/12 5/25 6/4	Indiana Indiana Nebraska Ohio State Ball State Arizona State Arizona Saint Mary's Stanford Utah UCLA USC California Oregon Abilene Christian Yale	S S D S S V V D D D D D V V D D D V V D D D D	IP 0.2 1.2 1.0 1.0 1.0 1.0 2.0 1.0 2.0 1.0 0.2 0.1 0.2 3.2 1.0 0.1	H 0 0 0 0 1 1 1 1 1 1 1 1 0	R 0 0 0 0 0 0 0 0 0 0 0 0 0 0 0	ER 0 0 0 0 0 0 0 0 0 0 0 0 0 0 0 0 0 0 0	BB 0 2 0 0 0 0 0 0 0 0 0 1 0 0 0 0 0 0 0 0	SO 2 3 0 2 2 0 0 0 0 2 2 3 0 0 0 2 2 3 0 0	NP/S 8/7 19/12 12/9 20/9 16/11 14/11 22/14 17/13 16/12 11/7 5/4 12/7 21/15 67/38 13/9 7/5
2/17 2/20 2/25 2/26 3/9 3/16 3/25 3/28 4/2 4/7 4/23 4/20 5/7 5/12 5/25 6/4	Indiana Indiana Nebraska Ohio State Ball State Arizona State Arizona Saint Mary's Stanford Utah UCLA USC California Oregon Abilene Christian	S S D S S V V D D D D D V V D D D V V D D D D	0.2 1.2 1.0 1.0 1.0 1.0 2.0 1.0 0.2 0.1 0.2 1.2 3.2 1.0	0 0 0 1 1 1 1 1 1 1 1				2 1 3 0 2 2 0 0 0 0 2 2 3 0 0 2 2 3 0	8/7 19/12 12/9 20/9 16/11 14/11 22/14 17/13 16/12 11/7 5/4 12/7 21/15 67/38 13/9

Date	Opponent	W-L-S	IP	н	R	ER	BB	SO	NP/S
2/19	Duke	S	3.0	З	1	Ο	2	1	48/30
3/10	Ball State	W	1.2	Ο	Ο	Ο	1	1	25/11
3/17	Arizona State	ND	1.0	0	0	Ο	Ο	1	8/7
3/24	Arizona	ND	0.1	0	0	Ο	1	0	10/3
3/26	Arizona	ND	0.2	1	2	2	1	Ō	26/14
4/1	Stanford	ND	1.0	Ö	Ō	Ō	1	1	13/6
4/4	Portland	ND	0.0	Ö	1	1	Ö	Ö	2/0
,		ND	0.0	0	0	0	0	1	2/0 11/5
4/13	Washington			-					,
4/22	UCLA	ND	5.2	5	1	1	3	3	101/61
4/29	USC	ND	0.2	1	0	0	1	0	12/7
5/5	California	ND	1.0	0	0	0	0	2	14/9
5/16	Portland	ND	0.0	0	0	0	1	0	5/1
5/21	Washington State	ND	0.0	0	0	0	2	0	10/2
#23	Mitch Hickey								
Date	Opponent	W-L-S	IP	н	R	ER	BB	SO	NP/S
3/11	Ball State	ND	0.1	З	З	1	Ο	Ο	17/11
4/2	Stanford	ND	1.0	1	0	Ο	Ο	0	21/12
4/9	Utah	S	0.2	0	Ō	Ō	Ō	1	9/5
4/14	Washington	ND	1.0	1	Ō	Ō	Ō	2	18/12
4/15	Washington	ND	0.0	Ō	Ō	Ō	1	Ō	6/2
4/23	UCLA	ND	0.0	Ō	Ō	0	1	0	4/0
5/21	Washington State	ND	0.0	2	1	1	2	0	22/12
#1 - 1	uke Heimlick								
<u>" 13 L</u> Date	_uke Heimlich Opponent	W-L-S	IP	н	R	ER	BB	SO	NP/S
		VV-L-3		п		En		30	117/3
			E 0	4	0	0	0	11	00/01
2/17	Indiana *	ND	5.2	4	0	0	2	11	86/61
2/17 2/23	Indiana * Nebraska * ^	ND W	7.0	7	1	1	1	4	91/65
2/17 2/23 3/4	Indiana * Nebraska * ^ UC Davis * ^	ND W W	7.0 8.0	7 3	1 0	1 0	1 0	4 10	91/65 98/68
2/17 2/23 3/4 3/10	Indiana * Nebraska * ^ UC Davis * ^ Ball State * ^	ND W W W	7.0 8.0 8.0	7 3 2	1 0 0	1 0 0	1 0 0	4 10 11	91/65 98/68 108/75
2/17 2/23 3/4 3/10 3/16	Indiana * Nebraska * ^ UC Davis * ^ Ball State * ^ Arizona State * ^	ND W W W W	7.0 8.0 8.0 8.0	7 3 2 2	1 0 0 0	1 0 0 0	1 0 0 2	4 10 11 8	91/65 98/68 108/75 110/73
2/17 2/23 3/4 3/10 3/16 3/24	Indiana * Nebraska * ^ UC Davis * ^ Ball State * ^ Arizona State * ^ Arizona * ^	ND W W W ND	7.0 8.0 8.0 8.0 6.1	7 3 2 2 4	1 0 0 0 1	1 0 0 1	1 0 2 3	4 10 11 8 8	91/65 98/68 108/75 110/73 105/61
2/17 2/23 3/4 3/10 3/16 3/24 3/31	Indiana * Nebraska * ^ UC Davis * ^ Ball State * ^ Arizona State * ^ Arizona * ^ Stanford * ^	ND W W W ND W	7.0 8.0 8.0 8.0 6.1 9.0	7 3 2 4 4	1 0 0 1 1	1 0 0 1 1	1 0 2 3 2	4 10 11 8 8 3	91/65 98/68 108/75 110/73 105/61 114/83
2/17 2/23 3/4 3/10 3/16 3/24 3/31 4/7	Indiana * Nebraska * ^ UC Davis * ^ Ball State * ^ Arizona State * ^ Arizona * ^ Stanford * ^ Utah * ^	ND W W W ND W ND	7.0 8.0 8.0 6.1 9.0 6.2	7 3 2 4 4 6	1 0 0 1 1 2	1 0 0 1 1 2	1 0 2 3 2 2	4 10 11 8 3 8	91/65 98/68 108/75 110/73 105/61 114/83 98/64
2/17 2/23 3/4 3/10 3/16 3/24 3/31	Indiana * Nebraska * ^ UC Davis * ^ Ball State * ^ Arizona State * ^ Arizona * ^ Stanford * ^	ND W W W ND W	7.0 8.0 8.0 8.0 6.1 9.0	7 3 2 4 4	1 0 0 1 1	1 0 0 1 1	1 0 2 3 2 2 2	4 10 11 8 8 3	91/65 98/68 108/75 110/73 105/61 114/83
2/17 2/23 3/4 3/10 3/16 3/24 3/31 4/7	Indiana * Nebraska * ^ UC Davis * ^ Ball State * ^ Arizona State * ^ Arizona * ^ Stanford * ^ Utah * ^ Washington * ^ UCLA * ^	ND W W W ND W ND	7.0 8.0 8.0 6.1 9.0 6.2	7 3 2 4 4 6	1 0 0 1 1 2	1 0 0 1 1 2	1 0 2 3 2 2	4 10 11 8 3 8	91/65 98/68 108/75 110/73 105/61 114/83 98/64
2/17 2/23 3/4 3/10 3/16 3/24 3/31 4/7 4/13	Indiana * Nebraska * ^ UC Davis * ^ Ball State * ^ Arizona State * ^ Arizona * ^ Stanford * ^ Utah * ^ Washington * ^ UCLA * ^	ND W W W ND V ND L	7.0 8.0 8.0 6.1 9.0 6.2 6.1	7 2 2 4 4 6 7	1 0 0 1 1 2 3	1 0 0 1 1 2 1	1 0 2 3 2 2 2	4 10 11 8 3 8 7	91/65 98/68 108/75 110/73 105/61 114/83 98/64 100/69
2/17 2/23 3/4 3/10 3/16 3/24 3/31 4/7 4/13 4/21	Indiana * Nebraska * ^ UC Davis * ^ Ball State * ^ Arizona State * ^ Arizona * ^ Stanford * ^ Utah * ^ Washington * ^	ND W W W ND V ND L ND	7.0 8.0 8.0 6.1 9.0 6.2 6.1 7.1	7 2 2 4 4 6 7 2	1 0 0 1 1 2 3 0	1 0 0 1 1 2 1 0	1 0 2 3 2 2 3 3	4 10 11 8 3 8 7 10	91/65 98/68 108/75 110/73 105/61 114/83 98/64 100/69 117/75
2/17 2/23 3/4 3/10 3/16 3/24 3/31 4/7 4/13 4/21 4/28	Indiana * Nebraska * ^ UC Davis * ^ Ball State * ^ Arizona State * ^ Arizona * ^ Stanford * ^ Utah * ^ Washington * ^ UCLA * ^ USC * ^ California * ^	ND W W W ND W ND L ND W	7.0 8.0 8.0 6.1 9.0 6.2 6.1 7.1 8.0	7 2 2 4 6 7 2 1	1 0 1 1 2 3 0	1 0 0 1 2 1 0 1	1 0 2 3 2 2 3 1	4 10 11 8 3 8 7 10 7	91/65 98/68 108/75 110/73 105/61 114/83 98/64 100/69 117/75 107/64 107/77
2/17 2/23 3/4 3/10 3/16 3/24 3/31 4/7 4/13 4/21 4/28 5/5 5/11	Indiana * Nebraska * ^ UC Davis * ^ Ball State * ^ Arizona State * ^ Arizona * ^ Stanford * ^ Utah * ^ Washington * ^ UCLA * ^ USC * ^ California * ^ Oregon * ^	ND W W ND U ND L ND W W	7.0 8.0 8.0 6.1 9.0 6.2 6.1 7.1 8.0 8.0 6.0	7 3 2 4 4 6 7 2 1 7	1 0 0 1 1 2 3 0 1 0 1	1 0 1 1 2 1 0 1 0 1	1 0 2 2 2 2 3 1 1	4 10 11 8 3 8 7 10 7 12 7	91/65 98/68 108/75 110/73 105/61 114/83 98/64 100/69 117/75 107/64 107/77 100/61
2/17 2/23 3/4 3/10 3/16 3/24 3/31 4/7 4/13 4/21 4/28 5/5 5/11 5/19	Indiana * Nebraska * ^ UC Davis * ^ Ball State * ^ Arizona State * ^ Arizona * ^ Stanford * ^ Utah * ^ Washington * ^ USC * ^ California * ^ Oregon * ^ Washington St. * ^	ND W W ND V ND L ND W W W W W	7.0 8.0 8.0 6.1 9.0 6.2 6.1 7.1 8.0 8.0 6.0 9.0	7 3 2 4 4 6 7 2 1 7 7	1 0 0 1 2 3 0 1 0 1 3	1 0 0 1 1 2 1 0 1 0 1 2	1 0 2 3 2 2 2 3 1 1 1 0	4 10 11 8 3 8 7 10 7 12 7 8	91/65 98/68 108/75 110/73 105/61 114/83 98/64 100/69 117/75 107/64 107/77 100/61 105/75
2/17 2/23 3/4 3/10 3/16 3/24 3/31 4/7 4/13 4/21 4/28 5/5 5/11 5/19 5/25	Indiana * Nebraska * ^ UC Davis * ^ Ball State * ^ Arizona State * ^ Arizona * ^ Stanford * ^ Utah * ^ Washington * ^ UCLA * ^ USC * ^ California * ^ Oregon * ^ Washington St. * ^ Abilene Christian *	ND W W W W W ND L ND W W W W W W W	7.0 8.0 8.0 6.1 9.0 6.2 6.1 7.1 8.0 8.0 6.0 9.0 8.0	7322446721778	1 0 0 1 1 2 3 0 1 0 1	1 0 1 1 2 1 0 1 0 1	1 0 2 3 2 2 3 1 1 1	4 10 11 8 3 8 7 10 7 12 7	91/65 98/68 108/75 110/73 105/61 114/83 98/64 100/69 117/75 107/64 107/77 100/61 105/75 88/64
2/17 2/23 3/4 3/10 3/16 3/24 3/31 4/7 4/13 4/21 4/28 5/5 5/11 5/19	Indiana * Nebraska * ^ UC Davis * ^ Ball State * ^ Arizona State * ^ Arizona * ^ Stanford * ^ Utah * ^ Washington * ^ USC * ^ California * ^ Oregon * ^ Washington St. * ^	ND W W ND V ND L ND W W W W W	7.0 8.0 8.0 6.1 9.0 6.2 6.1 7.1 8.0 8.0 6.0 9.0	73224467217784	$ \begin{array}{c} 1 \\ 0 \\ 0 \\ 1 \\ 2 \\ 3 \\ 0 \\ 1 \\ 3 \\ 0 \\ 0 \\ 0 \\ 0 \\ 0 \\ 0 \\ 0 \\ 0 \\ 0 \\ 0$	1 0 0 1 1 2 1 0 1 0 1 2 0	1 0 2 3 2 2 3 1 1 0 1	4 10 11 8 3 8 7 10 7 12 7 8 6	91/65 98/68 108/75 110/73 105/61 114/83 98/64 100/69 117/75 107/64 107/77 100/61 105/75

PITCHERS APPEARANCES

Pitchers' Appearances

#38 Jake Mulholland

#12	Sam	Tweedt

30	,													
Date			IP	н	R	ER	BB	SO	NP/S					
2/17	Indiana	ND	2.1	1	0	Ο	0	З	30/22					
2/20	Indiana	ND	2.0	2	Ō	Ō	Ō	1	21/17					
2/25	Nebraska	ND	3.0	2	Ō	Ō	2	3	53/28					
	UC Davis	ND	1.0	Ō	Ö	0	Ō	2						
3/4									12/9					
3/5	UC Davis	W	4.0	1	0	0	0	2	39/30					
3/10	Ball State	S	3.0	3	0	0	0	2	42/29					
3/18	Arizona State	ND	1.2	1	0	0	0	2	24/17					
3/24	Arizona	W	1.0	2	0	0	0	0	21/14					
3/26	Arizona	ND	1.0	0	0	0	0	З	13/9					
3/28	Saint Mary's	S	1.0	0	0	0	0	2	13/9					
4/4	Portland	S	2.1	0	0	0	0	5	28/22					
4/7	Utah	W	1.2	З	1	1	0	2	32/20					
4/8	Utah	W	6.2	2	1	1	З	2	81/52					
4/14	Washington	S	1.0	1	0	Ο	1	Ο	13/8					
4/15	Washington	S	1.1	1	Ο	Ο	Ο	1	20/14					
4/21	UCLA	W	2.0	2	2	2	1	2	34/21					
4/23	UCLA	ND	0.1	0	0	0	0	1	6/3					
4/28	USC	ND	0.1	Ō	Ō	Ō	Ō	0	6/3					
4/29	USC	L	2.1	3	2	2	1	2	38/23					
5/12	Oregon	ND	1.1	4	1	1	Ö	Ō	27/17					
5/16	Portland	W	2.2	Ō	Ö	Ö	1	1	32/18					
5/21	Washington State	ND	0.1	O	0	0	Ö	0						
5/27	Abilene Christian	ND	1.0	O	0	0	0	0	1/1					
	Abilene Christian	S	2.0	2	0	0	1	1	12/8 30/20					
5/28	Holy Cross			2	1	0	1	2	,					
6/2	-	ND	1.1						30/18					
6/4	Yale	ND	1.0	1	0	0	0	1	14/8					
<u>#40</u>	Tommy Paul													
Date	Opponent	W-L-S	IP	н	R	ER	BB	SO	NP/S					
2/17	Duke	ND	0.1	0	0	0	1	0	10/4					
2/24	Ohio State	ND	1.2	2	1	1	0	2	27/16					
2/24	Ohio State	ND	1.2	2	1	1	0	2	27/16					
			1.2	2	1	1	0	2	27/16					
#25	Drew Rasmus	sen												
#25 Date	Drew Rasmus Opponent	sen W-L-S	IP	н	R	ER	BB	SO	NP/S					
#25 Date 4/28	Drew Rasmus Opponent USC	<u>sen</u> w-L-s	IP 0.2	H 0	R 0	ER 0	BB 0	SO 0	NP/S 10/6					
#25 Date 4/28 5/6	Drew Rasmus Opponent USC California	sen W-L-S S W	IP 0.2 2.1	H 0 5	R 0 3	ER 0 1	BB 0 0	SO 0	NP/S 10/6 30/21					
#25 Date 4/28 5/6 5/12	Drew Rasmus Opponent USC California Oregon *	sen W-L-S S W ND	IP 0.2 2.1 3.0	H 0 5 1	R 0 3 1	ER 0 1 0	BB 0 0 2	SO 0 5	NP/S 10/6 30/21 58/34					
#25 Date 4/28 5/6 5/12 5/21	Drew Rasmus Opponent USC California Oregon * Washington State	sen W-L-S S W ND * W	IP 0.2 2.1 3.0 5.2	H 0 5 1 3	R 0 3 1 0	ER 0 1 0	BB 0 2 1	SO 0 5 4	NP/S 10/6 30/21 58/34 74/50					
#25 Date 4/28 5/6 5/12 5/21 5/21 5/27	Drew Rasmus Opponent USC California Oregon * Washington State Abilene Christian *	Sen W-L-S S W ND * W	IP 0.2 2.1 3.0 5.2 6.0	H 0 5 1 3 2	R 0 3 1 0	ER 0 1 0 0	BB 0 2 1 1	SO 0 5 4 8	NP/S 10/6 30/21 58/34 74/50 84/57					
#25 Date 4/28 5/6 5/12 5/21	Drew Rasmus Opponent USC California Oregon * Washington State	sen W-L-S S W ND * W	IP 0.2 2.1 3.0 5.2	H 0 5 1 3	R 0 3 1 0	ER 0 1 0	BB 0 2 1	SO 0 5 4	NP/S 10/6 30/21 58/34 74/50					
#25 Date 4/28 5/6 5/12 5/21 5/21 5/27	Drew Rasmus Opponent USC California Oregon * Washington State Abilene Christian *	Sen W-L-S S W ND * W	IP 0.2 2.1 3.0 5.2 6.0	H 0 5 1 3 2	R 0 3 1 0	ER 0 1 0 0	BB 0 2 1 1	SO 0 5 4 8	NP/S 10/6 30/21 58/34 74/50 84/57					
#25 Date 4/28 5/6 5/12 5/21 5/27 6/4	Drew Rasmus Opponent USC California Oregon * Washington State Abilene Christian * Yale *	Sen W-L-S S W ND * W ND	IP 0.2 2.1 3.0 5.2 6.0	H 0 5 1 3 2	R 0 3 1 0	ER 0 1 0 0	BB 0 2 1 1	SO 0 5 4 8	NP/S 10/6 30/21 58/34 74/50 84/57					
#25 Date 4/28 5/6 5/12 5/21 5/27 6/4	Drew Rasmus Opponent USC California Oregon * Washington State Abilene Christian *	Sen W-L-S S W ND * W ND	IP 0.2 2.1 3.0 5.2 6.0	H 0 5 1 3 2	R 0 3 1 0	ER 0 1 0 0	BB 0 2 1 1	SO 0 5 4 8	NP/S 10/6 30/21 58/34 74/50 84/57					
#25 Date 4/28 5/6 5/12 5/21 5/27 6/4 #44	Drew Rasmus Opponent USC California Oregon * Washington State Abilene Christian * Yale *	Sen W-L-S S W ND * W * W ND	IP 0.2 2.1 3.0 5.2 6.0 4.0	H 0 5 1 3 2 5	R 0 3 1 0 1	ER 0 1 0 0 1	BB 0 2 1 1	SO 0 5 4 8 5	NP/S 10/6 30/21 58/34 74/50 84/57 73/47					
#25 Date 4/28 5/6 5/12 5/21 5/27 6/4 #44 Date 2/17	Drew Rasmus Opponent USC California Oregon * Washington State Abilene Christian * Yale * Jake Thompso Opponent	SEN W-L-S S W ND * W ND * W ND DN W-L-S	IP 0.2 2.1 3.0 5.2 6.0 4.0	H 0 5 1 3 2 5 H	R 0 3 1 0 1 1 R	ER 0 1 0 0 1 1 ER	BB 0 2 1 1 1 1 8 B	SO 0 5 4 8 5 SO	NP/S 10/6 30/21 58/34 74/50 84/57 73/47 NP/S 3/1					
#25 Date 4/28 5/6 5/12 5/21 5/27 6/4 #44 Date 2/17 2/20	Drew Rasmus Opponent USC California Oregon * Washington State Abilene Christian * Yale * Jake Thompso Opponent Indiana Indiana *	Sen W-L-S S W ND * W ND * W ND * W ND * W ND	IP 0.2 2.1 3.0 5.2 6.0 4.0 IP 0.1 5.1	H 0 5 1 3 2 5 H 0 3	R 0 3 1 0 1 1 R 0 1	ER 0 1 0 0 1 ER 0 1	BB 0 2 1 1 1 1 8 BB 0 2	SO 0 5 4 8 5 SO 8	NP/S 10/6 30/21 58/34 74/50 84/57 73/47 NP/S 3/1 90/60					
#25 Date 4/28 5/6 5/12 5/21 5/27 6/4 #44 Date 2/17 2/20 2/26	Drew Rasmus Opponent USC California Oregon * Washington State Abilene Christian * Yale * Jake Thompse Opponent Indiana Indiana * Ohio State * ^	Sen W-L-S S W ND * W ND * W ND * W ND * W ND	IP 0.2 2.1 3.0 5.2 6.0 4.0 IP 0.1 5.1 8.0	H 0 5 1 3 2 5 H 0 3 2	R 0 3 1 0 1 1 R 0 1 1 1	ER 0 1 0 0 1 1 ER 0 1 1	BB 0 2 1 1 1 1 8 BB 0 2 3	SO 0 5 4 8 5 SO 8 7	NP/S 10/6 30/21 58/34 74/50 84/57 73/47 NP/S 3/1 90/60 97/59					
#25 Date 4/28 5/6 5/12 5/21 5/27 6/4 #44 Date 2/17 2/20 2/26 3/5	Drew Rasmus Opponent USC California Oregon * Washington State Abilene Christian * Yale * Jake Thompso Opponent Indiana Indiana * Ohio State * ^ UC Davis *	Sen W-L-S S W ND * W ND * W ND	IP 0.2 2.1 3.0 5.2 6.0 4.0 IP 0.1 5.1 8.0 5.0	H 0 5 1 3 2 5 H 0 3 2 5 5	R 0 3 1 0 1 1 R 0 1 1 1 1	ER 0 1 0 0 1 1 ER 0 1 1 1 1	BB 0 2 1 1 1 1 1 2 3 3 1	SO 0 5 4 8 5 SO 8 7 4	NP/S 10/6 30/21 58/34 74/50 84/57 73/47 NP/S 3/1 90/60 97/59 78/50					
#25 Date 4/28 5/6 5/12 5/21 5/27 6/4 #44 Date 2/17 2/20 2/26 3/5 3/11	Drew Rasmus Opponent USC California Oregon * Washington State Abilene Christian * Yale * Jake Thompson Opponent Indiana Indiana * Ohio State * ^ UC Davis * Ball State * ^	Sen W-L-S S W ND * W ND W-L-S W W W W ND W	IP 0.2 2.1 3.0 5.2 6.0 4.0 4.0 IP 0.1 5.1 8.0 5.0 7.1	H 0 5 1 3 2 5 5 H 0 3 2 5 3	R 0 3 1 0 0 1 1 1 1 1 1 1	ER 0 1 0 0 1 1 5 1 1 1 1 1 1	BB 0 2 1 1 1 1 1 2 3 3 1 2	SO 0 5 4 8 5 SO 8 7 4 8 7 4 8	NP/S 10/6 30/21 58/34 74/50 84/57 73/47 NP/S 3/1 90/60 97/59 78/50 95/63					
#25 Date 4/28 5/6 5/12 5/21 5/27 6/4 #44 Date 2/17 2/20 2/26 3/5 3/11 3/18	Drew Rasmus Opponent USC California Oregon * Washington State Abilene Christian * Yale * Jake Thompson Opponent Indiana Indiana * Ohio State * ^ UC Davis * Ball State * ^ Arizona State * ^	Sen W-L-S S W ND * W ND W W W V V S U U U U U U U U U U U U U U U U U	IP 0.2 2.1 3.0 5.2 6.0 4.0 10 5.1 8.0 5.0 7.1 7.1	H 0 5 1 3 2 5 H 0 3 2 5 3 2	R 0 3 1 0 0 1 1 1 1 1 1 1 0	ER 0 0 0 1 1 1 1 1 1 1 0	BB 0 2 1 1 1 1 3 8 B 8 0 2 3 1 2 3 3	SO 0 5 4 8 5 SO 0 8 7 4 8 10	NP/S 10/6 30/21 58/34 74/50 84/57 73/47 NP/S 3/1 90/60 97/59 78/50 95/63 96/59					
#25 Date 4/28 5/6 5/12 5/21 5/27 6/4 #44 Date 2/17 2/20 2/26 3/5 3/11 3/18 3/26	Drew Rasmus Opponent USC California Oregon * Washington State Abilene Christian * Yale * Jake Thompso Opponent Indiana Indiana * Ohio State * ^ UC Davis * Ball State * ^ Arizona State * ^ Arizona *	Sen W-L-S S W ND * W ND W-L-S W W W W ND W ND W ND	IP 0.2 2.1 3.0 5.2 6.0 4.0 II 5.1 8.0 5.0 7.1 7.1 4.2	H 0 5 1 3 2 5 H 0 3 2 5 3 2 4	R 0 3 1 0 0 1 1 1 1 1 1 1 3	ER 0 1 0 0 1 1 1 1 1 1 2	BB 0 2 1 1 1 1 1 2 3 3 4	SO 0 5 4 8 5 SO 8 0 8 7 4 8 10 6	NP/S 10/6 30/21 58/34 74/50 84/57 73/47 NP/S 3/1 90/60 97/59 78/50 95/63 96/59 89/53					
#25 Date 4/28 5/6 5/12 5/21 5/27 6/4 #44 Date 2/17 2/20 2/26 3/5 3/11 3/18 3/26 4/2	Drew Rasmus Opponent USC California Oregon * Washington State Abilene Christian * Yale * Jake Thompso Opponent Indiana Indiana * Ohio State * ^ UC Davis * Ball State * ^ Arizona State * ^ Arizona * Stanford * ^	Sen W-L-S S W ND * W ND W-L-S W W W W W W W W W W W W W W W W W W W	 IP 0.2 2.1 3.0 5.2 6.0 4.0 0.1 5.1 8.0 5.0 7.1 4.2 7.0 	H 0 5 1 3 2 5 H 0 3 2 5 3 2 4 7	R 0 3 1 0 1 1 1 1 1 1 1 3 0	ER 0 0 0 1 1 1 1 1 1 1 2 0	BB 0 2 1 1 1 1 1 1 0 2 3 3 1 2 3 3 4 0	SO 0 5 4 8 5 SO 0 8 7 4 8 7 4 8 10 6 6	NP/S 10/6 30/21 58/34 74/50 84/57 73/47 NP/S 3/1 90/60 97/59 78/50 95/63 96/59 89/53 94/67					
#25 Date 4/28 5/6 5/12 5/21 5/27 6/4 #44 Date 2/17 2/20 2/26 3/5 3/11 3/18 3/26 4/2 4/9	Drew Rasmus Opponent USC California Oregon * Washington State Abilene Christian * Yale * Jake Thompso Opponent Indiana Indiana * Ohio State * ^ UC Davis * Ball State * ^ Arizona * Stanford * ^ Utah * ^	Sen W-L-S W W W ND W-L-S W W W W W W W W W W W W W W W W W W W	 IP 0.2 2.1 3.0 5.2 6.0 4.0 1 5.1 8.0 5.0 7.1 4.2 7.0 8.1 	H 05 1 32 5 4 7 1	R 0 1 0 1 1 1 1 1 0 3 0 1 1	ER 0 0 0 1 1 1 1 1 1 1 0 2 0 1	BB 0 2 1 1 1 1 1 1 0 2 3 1 2 3 1 2 3 4 0 3	SO 0 5 4 8 5 SO 0 8 7 4 8 7 4 8 10 6 6 7	NP/S 10/6 30/21 58/34 74/50 84/57 73/47 NP/S 3/1 90/60 97/59 78/50 95/63 96/59 89/53 96/59 89/53 94/67 123/76					
#25 Date 4/28 5/6 5/12 5/21 5/27 6/4 #44 Date 2/17 2/20 2/26 3/5 3/11 3/18 3/26 4/2 4/9 4/15	Drew Rasmus Opponent USC California Oregon * Washington State Abilene Christian * Yale * Jake Thompso Opponent Indiana Indiana * Ohio State * ^ UC Davis * Ball State * ^ Arizona * Stanford * ^ Utah * ^ Washington * ^	Sen W-L-S S W ND * W ND W-L-S W W W W W W W W W W W W W W W W W W W	 IP 0.2 2.1 3.0 5.2 6.0 4.0 1 5.1 8.0 5.0 7.1 7.1 7.2 	H 05 1 3 2 5 5 H 0 3 2 5 3 2 4 7 1 6	R 0 1 0 1 1 1 1 1 0 3 0 1 0 1 0 1 0 0 1 0 0 1 0 0 0 1 0 0 0 1 0 0 0 0 0 0 0 0 0 0 0 0 0	ER 0 0 0 1 1 1 1 1 1 0 2 0 0 1 0	BB 0 2 1 1 1 1 1 1 0 2 3 1 2 3 1 2 3 4 0 3 3 3	SO 0 5 4 8 5 SO 8 7 4 8 7 4 8 10 6 6 7 8	NP/S 10/6 30/21 58/34 74/50 84/57 73/47 NP/S 3/1 90/60 97/59 78/50 95/63 96/59 89/53 96/59 89/53 94/67 123/76 108/72					
#25 Date 4/28 5/6 5/12 5/27 6/4 #44 Date 2/17 2/20 2/26 3/5 3/11 3/18 3/26 4/2 4/9 4/15 4/23	Drew Rasmus Opponent USC California Oregon * Washington State Abilene Christian * Yale * Jake Thompso Opponent Indiana Indiana * Ohio State * ^ UC Davis * Ball State * ^ Arizona State * ^ Utah * ^ Washington * ^ UCLA * ^	Sen W-L-S S W ND * W ND W-L-S W W W W W W W W W W W ND W W ND W W ND	 IP 0.2 2.1 3.0 5.2 6.0 4.0 4.0 5.0 5.0 7.1 7.1 7.2 7.0 	H 0 5 1 3 2 5 H 0 3 2 5 3 2 4 7 1 6 3	R 0 3 1 0 0 1 1 1 1 1 1 1 0 3 0 1 1 0 1	ER 0 0 0 1 1 1 1 1 1 1 0 2 0 1 0 1 0 1	BB 0 2 1 1 1 1 1 1 2 3 3 1 2 3 4 0 3 3 2	SO 0 5 4 8 5 SO 0 8 7 4 8 0 8 7 4 8 0 6 6 7 8 3	NP/S 10/6 30/21 58/34 74/50 84/57 73/47 84/57 73/47 90/60 97/59 78/50 95/63 96/59 89/53 96/59 89/53 94/67 123/76 108/72 105/64					
#25 Date 4/28 5/6 5/12 5/21 5/27 6/4 #44 Date 2/17 2/20 3/5 3/11 3/18 3/26 4/2 4/9 4/15 4/23 4/30	Drew Rasmus Opponent USC California Oregon * Washington State Abilene Christian * Yale * Jake Thompson Opponent Indiana Indiana * Ohio State * ^ UC Davis * Ball State * ^ Arizona State * ^ Arizona State * ^ Utah * ^ Washington * ^ UCLA * ^ USC * ^	Sen W-L-S S W ND * W ND W-L-S W W W W ND W W ND W W ND W W ND W W ND W W ND W W W ND W W W ND	IP 0.2 2.1 3.0 5.2 6.0 4.0 II 5.1 5.0 7.1 7.1 4.2 7.0 8.1 7.2 7.0 8.0	H 0 5 1 3 2 5 H 0 3 2 5 3 2 4 7 1 6 3 5	R 0 3 1 0 1 1 1 1 1 3 0 0 1 0 1 1 1	ER 0 0 0 1 0 0 1 1 1 1 1 1 2 0 0 1 0 1 1 1 1	BB 0 2 1 1 1 1 1 1 1 0 2 3 3 1 2 3 4 0 3 3 2 2 1	SO 0 5 4 8 5 SO 8 8 7 4 8 10 6 6 7 7 8 3 11	NP/S 10/6 30/21 58/34 74/50 84/57 73/47 NP/S 3/1 90/60 97/59 78/50 95/63 96/59 89/53 96/59 89/53 96/59 89/53 96/59 123/76 108/72 105/64 117/78					
#25 Date 4/28 5/6 5/12 5/21 5/27 6/4 #44 Date 2/17 2/20 2/26 3/5 3/11 3/18 3/26 4/2 4/9 4/15 4/23 4/30 5/7	Drew Rasmus Opponent USC California Oregon * Washington State Abilene Christian * Yale * Jake Thompson Opponent Indiana Indiana * Ohio State * ^ UC Davis * Ball State * ^ Arizona State * ^ Arizona State * ^ Arizona * Stanford * ^ Utah * ^ Washington * ^ UCLA * ^ USC * ^ California * ^	Sen W-L-S S W ND * W ND W W W W ND W W W W ND W W W ND W W W ND W W W W	IP 0.2 2.1 3.0 5.2 6.0 4.0 IIP 0.1 5.1 5.0 7.1 7.1 4.2 7.0 8.1 7.2 7.0 8.0 6.1	H 0 5 1 3 2 5 H 0 3 2 5 3 2 4 7 1 6 3 5 9	R 0 1 0 1 1 1 1 1 0 3 0 1 0 1 2	ER 0 0 0 1 0 0 1 1 1 1 1 1 2 0 0 1 1 1 2 2 1 2	BB 0 2 1 1 1 1 1 1 2 3 3 4 0 3 3 2 2 3 3 2 1 1	SO 0 5 4 8 5 SO 0 8 7 4 8 7 4 8 10 6 6 7 8 3 11 6	NP/S 10/6 30/21 58/34 74/50 84/57 73/47 NP/S 3/1 90/60 97/59 78/50 95/63 96/59 89/53 96/59 89/53 96/59 89/53 96/59 123/76 108/72 105/64 117/78 103/63					
#25 Date 4/28 5/6 5/12 5/21 5/27 6/4 #44 Date 2/17 2/20 2/26 3/5 3/11 3/18 3/26 4/2 4/9 4/15 4/23 4/30 5/7 5/13	Drew Rasmus Opponent USC California Oregon * Washington State Abilene Christian * Yale * Jake Thompson Opponent Indiana Indiana * Ohio State * ^ UC Davis * Ball State * ^ Arizona State * ^ Arizona State * ^ Arizona * Stanford * ^ Utah * ^ Washington * ^ USC * ^ California * ^ Oregon * ^	Sen W-L-S S W ND * W ND W-L-S W W W W W ND W W W ND W W W ND W W W W	IP 0.2 2.1 3.0 5.2 6.0 4.0 IP 0.1 5.0 7.1 7.1 4.2 7.0 8.1 7.2 7.0 8.0 6.1 6.2	H 0 5 1 3 2 5 H 0 3 2 5 3 2 4 7 1 6 3 5 9 3	R 0 1 0 1 1 1 1 1 0 3 0 1 1 0 1 1 2 0	ER 0 0 0 1 0 0 1 1 1 1 1 1 0 2 0 1 1 1 2 0 1 1 1 2 0	BB 0 2 1 1 1 1 1 1 1 2 3 3 4 0 3 3 2 2 3 4 0 3 2 2 1 1 2 2 1 2 2 3 4 0 2 3 2 2 3 4 0 2 3 2 3 2 3 2 2 3 4 2 3 2 3 2 3 2 3 2 3	SO 0 5 4 8 5 SO 0 8 7 4 8 7 4 8 7 4 8 10 6 6 7 8 3 11 6 5	NP/S 10/6 30/21 58/34 74/50 84/57 73/47 NP/S 3/1 90/60 97/59 78/50 95/63 96/59 89/53 96/59 89/53 94/67 123/76 105/64 117/78 103/63 86/50					
#25 Date 4/28 5/6 5/12 5/21 5/27 6/4 #44 Date 2/17 2/20 2/26 3/5 3/11 3/18 3/26 4/2 4/9 4/15 4/23 4/23 4/23 5/20	Drew Rasmus Opponent USC California Oregon * Washington State Abilene Christian * Yale * Jake Thompson Opponent Indiana Indiana * Ohio State * ^ UC Davis * Ball State * ^ UC Davis * Ball State * ^ Arizona State * ^ Arizona State * ^ Arizona * Stanford * ^ Utah * ^ Washington * ^ USC * ^ California * ^ Oregon * ^ Washington St. * ^	Sen W-L-S S W ND * W ND W-L-S W W W W ND W W ND W W W ND W W W ND W W W ND W W W W	IP 0.2 2.1 3.0 5.2 6.0 4.0 .1 5.1 5.0 7.1 7.1 4.2 7.0 8.1 7.2 7.0 8.1 7.2 9.0	H 0 5 1 3 2 5 H 0 3 2 5 3 2 4 7 1 6 3 5 9 3 2	R 0 1 0 1 1 1 1 1 0 3 0 1 1 2 0 0	ER 0 0 0 1 0 1 1 1 1 1 1 0 2 0 1 1 1 2 0 1 1 2 0 0 1 0 1	BB 0 2 1 1 1 1 1 1 2 3 3 2 3 4 0 3 3 2 2 1 1 2 2	SO 0 5 4 8 5 SO 8 7 4 8 7 4 8 7 4 8 10 6 6 7 8 3 11 6 5 5	NP/S 10/6 30/21 58/34 74/50 84/57 73/47 NP/S 3/1 90/60 97/59 78/50 95/63 96/59 89/53 96/59 89/53 94/67 123/76 105/64 117/78 103/63 86/50 104/65					
#25 Date 4/28 5/6 5/12 5/27 6/4 #44 Date 2/17 2/20 2/26 3/5 3/11 3/18 3/26 4/2 4/9 4/15 4/23 4/23 4/23 4/23 5/7 5/13 5/20 5/26	Drew Rasmus Opponent USC California Oregon * Washington State Abilene Christian * Yale * Jake Thompson Opponent Indiana * Ohio State * ^ UC Davis * Ball State * ^ Arizona State * ^ Arizona State * ^ Arizona State * ^ Arizona State * ^ Utah * ^ Washington * ^ USC * ^ California * ^ Oregon * ^ Washington St. * ^ Abilene Christian *	Sen W-L-S S W ND * W ND W-L-S W W W W W W W W W W W W W W W W W W W	 IP 0.2 2.1 3.0 5.2 6.0 4.0 4.0 5.0 7.1 4.2 7.0 8.1 7.2 7.0 8.1 7.2 7.0 8.1 7.2 7.0 6.1 6.2 9.0 5.0 	H 0 5 1 3 2 5 H 0 3 2 5 3 2 4 7 1 6 3 5 9 3 2 10	R 0 1 0 1 1 1 1 1 0 1 1 0 1 1 2 0 4	ER 0 0 1 0 0 1 1 1 1 1 1 0 2 0 1 0 1 1 2 0 1 1 2 0 1 0 1	BB 0 2 1 1 1 1 1 1 1 2 3 3 2 3 4 0 3 3 2 2 1 1 2 2 2	SO 0 5 4 8 5 SO 0 8 7 4 8 7 4 8 0 8 7 4 8 10 6 6 7 8 31 11 6 5 2	NP/S 10/6 30/21 58/34 74/50 84/57 73/47 NP/S 3/1 90/60 97/59 78/50 95/63 96/59 89/53 96/59 89/53 94/67 123/76 108/72 105/64 117/78 103/63 86/50 104/65 83/54					
#25 Date 4/28 5/6 5/12 5/21 5/27 6/4 #44 Date 2/17 2/20 2/26 3/5 3/11 3/18 3/26 4/2 4/9 4/15 4/23 4/23 4/23 5/20	Drew Rasmus Opponent USC California Oregon * Washington State Abilene Christian * Yale * Jake Thompson Opponent Indiana Indiana * Ohio State * ^ UC Davis * Ball State * ^ UC Davis * Ball State * ^ Arizona State * ^ Arizona State * ^ Arizona * Stanford * ^ Utah * ^ Washington * ^ USC * ^ California * ^ Oregon * ^ Washington St. * ^	Sen W-L-S S W ND * W ND W-L-S W W W W ND W W ND W W W ND W W W ND W W W ND W W W W	IP 0.2 2.1 3.0 5.2 6.0 4.0 .1 5.1 5.0 7.1 7.1 4.2 7.0 8.1 7.2 7.0 8.1 7.2 9.0	H 0 5 1 3 2 5 H 0 3 2 5 3 2 4 7 1 6 3 5 9 3 2	R 0 1 0 1 1 1 1 1 0 3 0 1 1 2 0 0	ER 0 0 0 1 0 1 1 1 1 1 1 0 2 0 1 1 1 2 0 1 1 2 0 0 1 0 1	BB 0 2 1 1 1 1 1 1 2 3 3 2 3 4 0 3 3 2 2 1 1 2 2	SO 0 5 4 8 5 SO 8 7 4 8 7 4 8 7 4 8 10 6 6 7 8 3 11 6 5 5	NP/S 10/6 30/21 58/34 74/50 84/57 73/47 NP/S 3/1 90/60 97/59 78/50 95/63 96/59 89/53 96/59 89/53 94/67 123/76 105/64 117/78 103/63 86/50 104/65					

Date	Opponent	W-L-S	IP	Н	R	ER	BB	SO	NP/S
2/19	Duke * ^	W	6.0	2	1	0	2	З	81/51
2/25	Nebraska *	W	5.0	7	2	2	0	4	72/48
3/4	UC Davis *	W	5.2	З	2	2	1	5	83/49
3/10	Ball State *	ND	4.1	5	1	1	1	4	68/41
3/24	Arizona	ND	0.2	1	0	0	0	0	14/8
3/28	Saint Mary's *	ND	3.2	7	З	З	1	2	61/39
4/4	Portland *	ND	3.1	З	2	2	0	4	52/30
4/22	UCLA	ND	1.0	0	0	0	0	1	12/8
4/23	UCLA	ND	0.0	1	0	0	0	0	2/2
5/16	Portland	ND	1.2	1	0	0	0	2	23/16
5/21	Washington State		0.2	2	0	0	0	2	10/8
6/3	Yale	ND	2.0	0	0	0	0	3	24/17
#32	Mitchell Verb	ura							
Date	Opponent	W-L-S	IP	н	R	ER	BB	SO	NP/S
			IP 0.1	H 0	R 0	ER 0	BB 0	SO 0	NP/S 3/2
Date	Opponent	W-L-S							-
Date 2/17	Opponent Duke	W-L-S S	0.1	0	0	0	0	Ο	3/2
Date 2/17 3/4	Opponent Duke UC Davis	W-L-S S ND	0.1 1.0	0 1	0 0	0 0	0 0	0 1	3/2 12/7
Date 2/17 3/4 3/10	Opponent Duke UC Davis Ball State	W-L-S S ND ND	0.1 1.0 1.0	0 1 0	0 0 0	0 0 0	0 0 0	0 1 2	3/2 12/7 18/11
Date 2/17 3/4 3/10 3/11 3/26 4/1	Opponent Duke UC Davis Ball State Ball State Arizona Stanford	W-L-S S ND ND ND ND ND	0.1 1.0 1.0 0.2 0.1 1.0	0 1 0 1 1				0 1 2 0 2	3/2 12/7 18/11 4/3
Date 2/17 3/4 3/10 3/11 3/26	Opponent Duke UC Davis Ball State Ball State Arizona Stanford Utah	W-L-S S ND ND ND ND ND ND	0.1 1.0 1.0 0.2 0.1 1.0 0.0	0 1 1 1 0	0 0 0 0 0 1	0 0 0 0 0 1	0 0 0 0 0 1	0 1 2 0 2 0	3/2 12/7 18/11 4/3 4/4 13/9 4/0
Date 2/17 3/4 3/10 3/11 3/26 4/1	Opponent Duke UC Davis Ball State Ball State Arizona Stanford	W-L-S S ND ND ND ND ND ND ND	0.1 1.0 0.2 0.1 1.0 0.0 1.1	0 1 0 1 1	0 0 0 0 0 1			0 1 2 0 2 0 2	3/2 12/7 18/11 4/3 4/4 13/9 4/0 31/20
Date 2/17 3/4 3/10 3/11 3/26 4/1 4/7 4/13 4/21	Opponent Duke UC Davis Ball State Ball State Arizona Stanford Utah Washington UCLA	W-L-S S ND ND ND ND ND ND ND ND	0.1 1.0 0.2 0.1 1.0 0.0 1.1 0.2	0 1 1 0 0 1 0	0 0 0 0 1 0	0 0 0 0 1 0	0 0 0 0 1 1 0	0 1 2 0 2 0 2 0	3/2 12/7 18/11 4/3 4/4 13/9 4/0 31/20 7/4
Date 2/17 3/4 3/10 3/11 3/26 4/1 4/7 4/13 4/21 4/23	Opponent Duke UC Davis Ball State Ball State Arizona Stanford Utah Washington UCLA UCLA	W-L-S S ND ND ND ND ND ND ND ND ND W	0.1 1.0 0.2 0.1 1.0 0.0 1.1 0.2 1.0	0 1 1 0 1 0 1 0	0 0 0 0 1 0 0	0 0 0 0 1 0 0	0 0 0 0 1 1 0	0 1 2 0 2 0 2 0 0	3/2 12/7 18/11 4/3 4/4 13/9 4/0 31/20 7/4 15/8
Date 2/17 3/4 3/10 3/11 3/26 4/1 4/7 4/13 4/21 4/23 4/29	Opponent Duke UC Davis Ball State Ball State Arizona Stanford Utah Washington UCLA UCLA USC	W-L-S S ND ND ND ND ND ND ND ND ND ND ND ND ND	0.1 1.0 0.2 0.1 1.0 0.0 1.1 0.2 1.0 0.1	0 1 1 0 1 0 1 0	0 0 0 0 1 0 0 0 0	0 0 0 1 0 0 0	0 0 0 1 1 0 0 1	0 1 2 0 2 0 2 0 0 0	3/2 12/7 18/11 4/3 4/4 13/9 4/0 31/20 7/4 15/8 5/1
Date 2/17 3/4 3/10 3/11 3/26 4/1 4/7 4/13 4/21 4/23 4/29 4/30	Opponent Duke UC Davis Ball State Ball State Arizona Stanford Utah Washington UCLA UCLA USC	W-L-S S ND ND ND ND ND ND ND W ND ND ND ND	0.1 1.0 0.2 0.1 1.0 0.0 1.1 0.2 1.0 0.1 0.1	0 1 1 0 1 0 1 0 1			0 0 0 1 1 0 1 1 1	0 1 2 0 2 0 2 0 0 0 0 0 0	3/2 12/7 18/11 4/3 4/4 13/9 4/0 31/20 7/4 15/8 5/1 14/7
Date 2/17 3/4 3/10 3/11 3/26 4/1 4/7 4/13 4/21 4/23 4/29	Opponent Duke UC Davis Ball State Ball State Arizona Stanford Utah Washington UCLA UCLA USC	W-L-S S ND ND ND ND ND ND ND ND ND ND ND ND ND	0.1 1.0 0.2 0.1 1.0 0.0 1.1 0.2 1.0 0.1	0 1 1 0 1 0 1 0	0 0 0 0 1 0 0 0 0	0 0 0 1 0 0 0	0 0 0 1 1 0 0 1	0 1 2 0 2 0 2 0 0 0	3/2 12/7 18/11 4/3 4/4 13/9 4/0 31/20 7/4 15/8 5/1

LINEUP BY ORDER

Oregon State Starting Lineups By Order

Date	Opponent	1	2	3	4	5	6	7	8	9
02/17	vs. Duke	Kwan	Madrigal	Donahue	Rutschman		Larnach	Cary	Grenier	Gretler
02/18	vs. Gonzaga	Madrigal	Donahue	Harrison	Rutschman		Taylor	Atwood	Gretler	Grenier
02/19	vs. Duke	Madrigal	Kwan	Donahue	Rutschman		Larnach	Cary	Atwood	Grenier
02/20	vs. Indiana	Madrigal		Rutschmar		Larnach	Cary	Anderson	Grenier	Mendazona
02/20		-	Donahue	Larnach	Harrison	Rutschman	-			Kwan
,	vs. Nebraska	Madrigal					Cary	Anderson	Grenier	
02/24	vs. Ohio State	Madrigal	Donahue	Larnach	Harrison	Rutschman	Grenier	Cary	Gretler	Armstrong
02/25	vs. Nebraska	Madrigal	Donahue	Larnach	Harrison	Rutschman		Gretler	Grenier	Kwan
02/26	vs. Ohio State	Madrigal	Donahue	Larnach	Harrison		Rutschman		Grenier	Cary
03/04	UC Davis	Madrigal	Kwan	Harrison	Rutschman		Atwood	Taylor	Gretler	Grenier
03/04	UC Davis	Madrigal	Kwan	Harrison	Larnach	Rutschman		Gretler	Donahue	Grenier
03/05	UC Davis	Madrigal	Donahue	Harrison	Larnach	Rutschman		Gretler	Grenier	Kwan
03/09	Ball State	Madrigal	Kwan	Harrison	Rutschman		Taylor	Larnach	Atwood	Grenier
03/10	Ball State	Madrigal	Kwan	Harrison	Larnach	Atwood	Donahue		Rutschman	Grenier
03/11	Ball State	Madrigal	Donahue	Harrison	Larnach	Malone	Anderson	Gretler	Kwan	Grenier
03/11	Ball State	Madrigal	Donahue	Harrison	Larnach	Gretler	Atwood	Rutschmar		Jones
03/16	at Arizona State	Madrigal	Kwan	Harrison	Larnach	Atwood	Gretler	Rutschmar		Grenier
03/17	at Arizona State	Madrigal	Donahue	Harrison	Larnach	Atwood	Gretler	Anderson	Rutschman	Grenier
03/18	at Arizona State	Madrigal	Donahue	Larnach	Harrison	Gretler	Malone	Taylor	Cary	Grenier
03/24	Arizona	Madrigal	Donahue	Harrison	Larnach	Grenier	Atwood	Gretler	Taylor	Rutschman
03/25	Arizona	Madrigal	Cary	Harrison	Larnach	Grenier	Atwood	Gretler	Taylor	Rutschman
03/26	Arizona	Madrigal	Anderson	Harrison	Larnach	Grenier	Atwood	Taylor	Rutschman	Cary
03/28	at Saint Mary's	Madrigal	Anderson	Donahue	Larnach	Gretler	Cary	Grenier	Malone	Atwood
03/31	at Stanford	Madrigal	Cary	Harrison	Larnach	Gretler	Donahue	Grenier	Rutschman	Taylor
04/01	at Stanford	Madrigal	Kwan	Harrison	Larnach	Gretler	Malone	Grenier	Anderson	Rutschman
04/02	at Stanford	Madrigal	Kwan	Harrison	Larnach	Gretler	Grenier	Anderson	Taylor	Rutschman
04/04	at Portland	Madrigal	Kwan	Harrison	Larnach	Gretler	Donahue	Grenier	Taylor	Atwood
04/07	Utah	Madrigal	Anderson	Harrison	Larnach	Gretler	Grenier	Cary	Taylor	Rutschman
04/08	Utah	Madrigal	Donahue	Harrison	Larnach	Gretler	Malone	Grenier	Cary	Atwood
04/09	Utah	Madrigal	Kwan	Grenier	Harrison	Atwood	Rutschman	Gretler	Taylor	Anderson
04/13	at Washington	Madrigal	Anderson	Harrison	Larnach	Gretler	Donahue	Grenier	Rutschman	Kwan
04/14	at Washington	Madrigal	Kwan	Donahue	Harrison	Larnach	Grenier	Anderson	Gretler	Rutschman
04/15	at Washington	Madrigal	Kwan	Donahue	Harrison	Gretler	Larnach	Grenier	Rutschman	Cary
04/21	at UCLA	Madrigal	Kwan	Harrison	Larnach	Gretler	Donahue	Grenier	Rutschman	Cary
04/22	at UCLA	Madrigal	Kwan	Harrison	Gretler	Grenier	Anderson	Taylor	Rutschman	Atwood
04/23	at UCLA	Madrigal	Kwan	Malone	Harrison	Rutschman	Gretler	Donahue	Grenier	Cary
04/28	USC	Madrigal	Kwan	Larnach	Harrison	Anderson	Gretler	Rutschmar	n Grenier	Donahue
04/29	USC	Madrigal	Donahue	Larnach	Harrison	Anderson	Gretler	Rutschmar	n Grenier	Cary
04/30	USC	Madrigal	Kwan	Larnach	Harrison	Anderson	Gretler	Donahue	Rutschman	Grenier
05/02	Oregon	Madrigal	Kwan	Larnach	Harrison	Anderson	Gretler	Donahue	Rutschman	Grenier
05/05	California	Madrigal	Kwan	Harrison	Anderson	Larnach	Gretler	Donahue	Rutschman	Grenier
05/06	California	Madrigal	Kwan	Harrison	Anderson	Larnach	Gretler	Donahue	Rutschman	Grenier
05/07	California	Madrigal	Kwan	Harrison	Rutschman	Anderson	Grenier	Atwood	Gretler	Armstrong
05/11	at Oregon	Madrigal	Kwan	Anderson	Harrison	Rutschman	Larnach	Grenier	Gretler	Atwood
05/12	at Oregon	Madrigal	Kwan	Anderson	Harrison	Rutschman	Larnach	Donahue	Gretler	Grenier
, 05/13	at Oregon	Madrigal	Kwan	Anderson	Harrison	Rutschman	Donahue	Larnach	Gretler	Grenier
05/16	vs. Portland	Grenier	Kwan	Gretler	Anderson	Taylor	Larnach	Atwood	Cary	Armstrong
05/19	Washington St.	Madrigal	Kwan		Rutschman	-	Larnach	Gretler	Donahue	Armstrong
05/20	Washington St.	Madrigal	Kwan	Gretler	Rutschman		Larnach	Grenier	Armstrong	Jones
05/21	Washington St.	Madrigal		Rutschmar		Gretler	Grenier	Donahue	Cary	Mendazona
05/25	Abilene Christian	Madrigal		Rutschmar		Larnach	Grenier	Atwood	Armstrong	Jones
05/26	Abilene Christian	Anderson	Gretler	Malone	Rutschman		Harrison	Donahue	Grenier	Mendazona
05/20	Abilene Christian	Grenier		Rutschmar		Gretler	Malone	Jones	Armstrong	Cary
05/28	Abilene Christian	Grenier	Jones	Larnach	Rutschman		Donahue	Taylor	Atwood	Armstrong
06/02	Holy Cross	Madrigal	Kwan	Larnach	Gretler	Anderson	Harrison	Rutschmar		Grenier
06/02	Yale	Kwan	Madrigal	Anderson	Larnach	Rutschman	Harrison	Gretler	Grenier	Cary
06/03	Yale	Kwan	Madrigal	Anderson	Larnach	Rutschman	Harrison	Gretler	Grenier	Cary
50/04	1016	111/011	maunyai	11111111111	Laniauli	nutaoliiidii	nambull	Orelier	U GI III GI	Gary

2017 OREGON STATE BASEBALL LINEUP BY POSITION

Oregon State Starting Lineups By Position

Date	Opponent	Р	С	1B	2B	3B	SS	LF	CF	RF	DH
02/17	vs. Duke	Heimlich	Rutschman	Harrison	Grenier	Gretler	Madrigal	Donahue	Cary	Kwan	Larnach
02/18	vs. Gonzaga	Fehmel	Harrison	Taylor	Grenier	Gretler	Madrigal	Donahue	Atwood	Larnach	Rutschman
02/19	vs. Duke	Tweedt	Rutschman	Harrison	Madrigal	Atwood	Grenier	Donahue	Cary	Kwan	Larnach
02/20	vs. Indiana	Thompson	Rutschman	Harrison	Mendazona	Grenier	Madrigal	Donahue	Cary	Anderson	Larnach
02/23	vs. Nebraska	Heimlich	Rutschman	Harrison	Donahue	Grenier	Madrigal	Kwan	Cary	Anderson	Larnach
02/24	vs. Ohio State	Fehmel	Gretler	Harrison	Armstrong	Grenier	Madrigal	Donahue	Cary	Larnach	Rutschman
02/25	vs. Nebraska	Tweedt	Rutschman	Harrison	Madrigal	Gretler	Grenier	Donahue	Kwan	Anderson	Larnach
02/26	vs. Ohio State	Thompson	Rutschman	Harrison	Grenier	Gretler	Madrigal	Donahue	Cary	Anderson	Larnach
03/04	UC Davis	Heimlich	Rutschman	Harrison	Grenier	Gretler	Madrigal	Kwan	Atwood	Larnach	Taylor
03/04	UC Davis	Tweedt	Harrison A			Gretler	Madrigal	Donahue	Kwan	Anderson	Larnach
03/05	UC Davis	Thompson	Rutschman	Harrison	Grenier	Gretler	Madrigal	Donahue	Kwan	Anderson	Larnach
03/09	Ball State	Fehmel	Rutschman		Grenier	Gretler	Madrigal	Kwan	Atwood	Larnach	Taylor
03/10	Ball State	Heimlich	Rutschman		Atwood	Grenier	Madrigal	Donahue	Kwan	Anderson	Larnach
03/11	Ball State	Tweedt	Harrison	Malone	Madrigal	Gretler	Grenier	Donahue	Kwan	Anderson	Larnach
03/11	Ball State	Thompson	Rutschman		Grenier	Gretler	Madrigal	Donahue	Atwood	Jones	Larnach
03/16	at Arizona State	Heimlich	Rutschman		Grenier	Gretler	Madrigal	Atwood	Kwan	Anderson	Larnach
03/17	at Arizona State	Fehmel	Rutschman		Madrigal	Gretler	Grenier	Donahue	Atwood	Anderson	Larnach
03/18	at Arizona State	Thompson	Harrison	Taylor	Madrigal	Gretler	Grenier	Donahue	Cary	Larnach	Malone
03/24	Arizona	Heimlich	Rutschman	Taylor	Grenier	Gretler	Madrigal	Donahue	Atwood	Larnach	Harrison
03/25	Arizona	Fehmel	Rutschman	Taylor	Grenier	Gretler	Madrigal	Atwood	Cary	Larnach	Harrison
03/26	Arizona		Rutschman	Taylor	Madrigal	Atwood	Grenier	Anderson	Cary	Larnach	Harrison
03/28	at Saint Mary's	Tweedt	Gretler	Malone	Grenier	Atwood	Madrigal	Donahue	Cary	Anderson	Larnach
03/31	at Stanford	Heimlich	Rutschman	Taylor	Grenier	Gretler	Madrigal	Donahue	Cary	Larnach	Harrison
04/01	at Stanford	Fehmel	Rutschman	Malone	Grenier	Gretler	Madrigal	Anderson	Kwan	Larnach	Harrison
04/02	at Stanford		Rutschman	Taylor	Grenier	Gretler	Madrigal	Anderson	Kwan	Larnach	Harrison
04/04	at Portland	Tweedt	Gretler	Taylor	Grenier	Atwood	Madrigal	Donahue	Kwan	Larnach	Harrison
04/07	Utah	Heimlich	Rutschman	-	Grenier	Gretler	Madrigal	Anderson	Cary	Larnach	Harrison
04/08	Utah	Fehmel	Gretler	Harrison	Grenier	Atwood	Madrigal	Donahue	Cary	Larnach	Malone
04/09	Utah		Rutschman		Grenier	Gretler	Madrigal	Kwan	Atwood	Anderson	Taylor
04/13	at Washington	Heimlich	Rutschman		Grenier	Gretler	Madrigal	Donahue	Kwan	Anderson	Larnach
04/14	at Washington	Fehmel	Rutschman		Madrigal	Gretler	Grenier	Donahue	Kwan	Anderson	Larnach
04/15	at Washington		Rutschman		Madrigal	Gretler	Grenier	Kwan	Cary	Larnach	Donahue
04/21	at UCLA	Heimlich	Rutschman		Grenier	Gretler	Madrigal	Donahue	Cary	Kwan	Larnach
04/22	at UCLA	Fehmel	Rutschman		Madrigal	Gretler	Grenier	Kwan	Atwood	Anderson	Taylor
04/23	at UCLA	Thompson	Rutschman		Madrigal	Gretler	Grenier	Donahue	Cary	Kwan	Malone
04/28	USC	Heimlich	Rutschman		Madrigal	Gretler	Grenier	Donahue	Kwan	Anderson	Larnach
04/29	USC	Fehmel	Rutschman		Madrigal	Gretler	Grenier	Donahue	Cary	Anderson	Larnach
04/30	USC		Rutschman		Madrigal	Gretler	Grenier	Donahue	Kwan	Anderson	Larnach
05/02	Oregon	Britton	Rutschman		Madrigal	Gretler	Grenier	Donahue	Kwan	Anderson	Larnach
05/05	California	Heimlich	Rutschman		Madrigal	Gretler	Grenier	Donahue	Kwan	Anderson	Larnach
05/06	California	Fehmel	Rutschman		Madrigal	Gretler	Grenier	Donahue	Kwan	Anderson	Larnach
05/07	California		Rutschman		Madrigal	Gretler	Grenier	Atwood	Kwan	Anderson	Armstrong
05/11	at Oregon	Heimlich	Rutschman		Madrigal	Gretler	Grenier	Atwood	Kwan	Anderson	Larnach
05/12	at Oregon		Rutschman		Madrigal	Gretler	Grenier	Donahue	Kwan	Anderson	Larnach
05/13	at Oregon		Rutschman		Madrigal	Gretler	Grenier	Donahue	Kwan	Anderson	Larnach
05/16	vs. Portland	Britton	Gretler	Taylor	Armstrong	Atwood	Grenier	Kwan	Cary	Anderson	Larnach
05/19	Washington St.	Heimlich	Rutschman	Gretler	Madrigal	Armstrong	Grenier	Donahue	Kwan	Anderson	Larnach
05/20	Washington St.		Rutschman	Gretler	Madrigal	Armstrong	Grenier	Jones	Kwan	Anderson	Larnach
05/20	Washington St.			Gretler	Madrigal	Mendazona	Grenier	Donahue	Cary	Anderson	Larnach
05/25	Abilene Christian		Rutschman	Gretler	Madrigal	Armstrong	Grenier	Jones	Atwood	Anderson	Larnach
05/26	Abilene Christian		Rutschman		Mendazona	_	Grenier	Donahue	Anderson	Larnach	Harrison
05/28	Abilene Christian			Malone	Armstrong	Gretler	Grenier	Jones	Cary	Anderson	Larnach
05/28	Abilene Christian		Gretler	Taylor	Armstrong	Atwood	Grenier	Donahue	Jones	Larnach	Rutschman
06/02	Holy Cross		Rutschman	-	Madrigal	Gretler	Grenier	Donahue	Kwan	Anderson	Larnach
06/02	Yale	Heimlich	Rutschman		Madrigal	Gretler	Grenier	Kwan	Cary	Anderson	Larnach
06/03	Yale	Heimlich	Rutschman		Madrigal	Gretler	Grenier	Kwan	Cary	Anderson	Larnach
00/04	1015		nutsunndli	1 101113011	maunyal	GIELIEI	GIEIIIEI	IXWall	Gary	AlluciaUli	Lamach

SUPERLATIVES/THE LAST TIME

Team Superlatives

Offense	
Most At Bats	51, vs. Utah (4/8)
Most Runs Scored	15, vs. Stanford (4/1)
Most Hits	25, vs. Stanford (4/1)
Most RBI	15, vs. Stanford (4/1)
Most Doubles	5, vs. Arizona (3/26)
Most Triples	2-2x, last vs. Portland (5/16)
Most Home Runs	2-5x, last vs. Yale (6/3)
Most Walks	9-4x, last vs. Abilene Christian (5/25)
Most Strikeouts	13, vs. UCLA (4/21)
Most Stolen Bases	4-2x, last vs. California (5/5)
Most Hit By Pitch	2-7x, last vs. Washington State (5/21)
Most Runners LOB	14, vs. Oregon (5/13)
Fielding	
Most Putouts	48, vs. Utah (4/8)
Most Assists	17-2x, last vs. Utah (4/8)
Most Errors	4, vs. Portland (5/16)
Most DPs Turned	2-10x, last vs. Oregon (5/13)
Pitching	
Most Innings Pitched	16.0, vs. Utah (4/8)
Most Runs Allowed	10, vs. California (5/6)
Most Earned Runs Allowed	8, vs. California (5/6)
Most Walks Allowed	10, vs. Utah (4/8)
Most Strikeouts	18, vs. Portland (4/4)
Most Hits Allowed	15, vs. Abilene Christian (5/26)
Miscellaneous	
Longest Winning Streak	23 games (2/25-4/9)
Longest Losing Streak	1 game-4x (last: 4/29)
Longest Game, Innings	16.0, vs. Utah (4/8)
Longest Game, Time (9 Innings)	3:52, vs. Oregon (5/12)
Longest Game, Time (Extra Innir	ngs) 4:59, vs. Utah (4/8)
Fastest Game, Time	2:09, vs. UC Davis (3/4)
Largest Home Attendance	3,654, vs. Washington State (5/20)
Largest Road Attendance	6,010, at Arizona State (3/16)
Largest Neutral Attendance	3,906, vs. Portland (5/16)

Individual Superlatives

Offense	
Most At Bats	7-2x, last by Madrigal vs. Utah (4/8)
Most Runs Scored	4, Madrigal vs. Arizona State (3/17)
Most Hits	4-5x, last by Madriga vs. Yale (6/4)
Most RBI	5, Madrigal vs. Washington State (5/21)
Most Doubles	2-7x, last by Anderson vs. Oregon (5/11)
Most Triples	1-17x, last by Jones vs. Abilene Christian (5/25)
Most Home Runs	1-27x, last by Gretler vs. Yale (6/4)
Most Walks	3-2x, last by Madrigal vs. Washington State (5/19)
<u>Most Strikeouts</u>	3-3x, last by Grenier vs. UCLA (4/21)
Most Stolen Bases	2-2x, last by Kwan vs. UCLA (4/23)
Fielding	
Most Putouts	16-2x, last by Harrison vs. Ball State (3/11)
Most Assists	9, Madrigal vs. Duke (2/19)
Most Errors	2-5x, last by Atwood vs. Portland (5/16)
Pitching	
Most Innings Pitch	ed 9.0-3x, last by Thompson
	vs. Washington State (5/20)
Most Runs Allowed	6, Fehmel vs. UCLA (4/22)
Most ER Allowed	6, Fehmel vs. UCLA (4/22)
Most Walks Allowe	d 5, Fehmel vs. Utah (4/8)
Most Strikeouts	12, Heimlich vs. California (5/5)
Most Hits Allowed	10, Thompson vs. Abilene Christian (5/26)

ffense	
Hit two home runs	3/5/16, Logan Ice vs. William & Mary
Hit three home runs	3/11/01, Andy Jarvis vs. Washington State
Hit grand slam	5/6/17, Steven Kwan vs. California
<u>Hit inside-the-park hom</u>	
_eadoff home run	5/5/12, Ryan Barnes vs. Stanford
Nalkoff home run	3/6/15, KJ Harrison vs. Fresno State
Pinch-hit home run	2/27/16, Billy King vs. Kansas
Home run in 3 straight (games 3/2/13 (DH)-3/3/13, Michael Conforto vs. Bryant
Home run in 2 straight g	
	vs. Stanford & Portland
Back-to-back home run	
	Jeff Hendrix, KJ Harrison vs. Portland
Back-to-back-to-back h	•
	n Barden, Curtis Davis, Joe Gerber vs. Portland
Two triples in a game	4/8/16, KJ Harrison vs. Central Arkansas
Three doubles in a gam	
Hit for the cycle	5/10/11, Ryan Dunn vs. Portland
Five hits in a game	5/31/09, Koa Kahalehoe vs. Texas A&M
Four hits in a game	6/4/17, Nick Madrigal vs. Yale
Drove in nine runs	3/2/85, Ken Bowen vs. Chico State
Drove in eight runs	3/31/04, Shea McFeely vs. Portland
Drove in seven runs	3/3/13, Michael Conforto vs. Bryant
Drove in six runs	3/5/16, Logan Ice vs. William & Mary
Drove in five runs	5/21/17, Nick Madrigal vs. Washington State
Scored six runs	3/2/85, Ken Bowen vs. Chico State
Scored five runs	3/5/00, Brian Barden vs. Washington
Scored four runs	3/17/17, Nick Madrigal vs. Arizona State
Pitching	
Threw a perfect game	3/21/15, Drew Rasmussen vs. Washington St.
Threw a no-hitter	3/21/15, Drew Rasmussen vs. Washington St.
Threw a one-hitter	5/4/14, Jace Fry vs. California
Threw a shutout	5/20/17, Jake Thompson vs. Washington St.
	2 5/20/17, Jake Thompson vs. Washington St.
Threw back-to-back co	, , , ,
	leimlich, Jake Thompson vs. Washington State
Had 14 strikeouts	5/30/14, Andrew Moore vs. NDSU
Had 13 strikeouts	5/22/15, Andrew Moore vs. California
Had 12 strikeouts	5/5/17, Luke Heimlich vs. California
lad 11 strikeouts lad 10 strikeouts	4/30/17, Jake Thompson vs. USC 4/21/17, Luke Heimlich vs. UCLA
_	
Feam	
lad 25 or more hits	4/1/17 vs. Stanford (25)
Had 20 or more hits	4/1/17 vs. Stanford (25)
Scored 15 or more runs	4/1/17 vs. Stanford (15)
<u>Scored 10 or more runs</u>	6/3/17 vs. Yale (11)
)id not strike out Nop 10 straight games	2/21/16, vs. Minnesota
Von 10 straight games	2017 (19)
Von 15 straight games	2017 (23) E (26 (17 OELLE Abilana Obrightan 4 (11)
xtra-Innings victory	5/26/17, OSU 5, Abilene Christian 4 (11)
Extra-Innings loss	4/29/17, USC 7, OSU 5 (10)
Nas shut out	4/30/16, Stanford 6, OSU 0
Nas no-hit Throw book to book ob	3/23/13, Arizona State 4, OSU 0
Threw back-to-back shi	
Threw back-to-back-to-	back shutouts 5/27, 5/28, 5/29/16 vs. UCLA
	tate No-Hitters/Perfect Games
Date Opponent (se	
	,
3/21/15 Washington St 3/8/14 vs. Northern III	

Josh Osich (9 IP, 13 SO, 1 BB)

Jorge Reyes (1 IP, O SO, 1 BB)

Fred Gallagher

Cleve Benson, Eric Selberg, Jack Humphrey

Mike Stutes (5 IP, 7 SO, 2 BB),

Josh Keller (2 IP, O SO, O BB), Mark Grbavac (1 IP, 2 SO, O BB,

2005, 2006 PAC-10 CHAMPIONS • 2013, 2014, 2017 PAC-12 CHAMPIONS • 2006 & 2007 NATIONAL CHAMPIONS 5 College World Series Appearances: 1952, 2005, 2006, 2007, 2013 | 6 NCAA Super Regional Appearances: 2005, 2006, 2007, 2011 2013, 2017 17 NCAA Regional Appearances: 1952, 1962, 1963, 1983, 1985, 1986, 2005, 2006, 2007, 2009, 2010, 2011, 2012, 2013, 2014, 2015, 2017

4/30/11 at UCLA (2-0)

4/11/67 Portland (11-0)

4/12/47 Montana (1-0)

* indicates Perfect Game

1/25/07 at Hawaii-Hilo (5-0)

2017 STATISTICS

(Home games Sorted by Batting avg)

Record: 29-1 Home: 29-1 Away: 0-0 Pac-12: 14-1

Player	avg gp-	s	ab	r	h	2b	Зb	hr	rbi	tb	slg%	bb	hp	SO	gdp	ob%	sf	sh	sb-att	ро	а	e f	ld%
3 Madrigal, Nick	.391 29-2	7 1	15 2	29	45	9	1	3	22	65	.565	12	3	6	4	.455	2	3	7-8	41	66	2	.982
7 Malone, Tyler	.368 14-	1	19	4	7	0	0	0	2	7	.368	6	0	1	0	.520	0	0	1-1	20	2	0 1	1.000
4 Kwan, Steven	.358 25-3	8	67 :	13	24	2	0	1	9	29	.433	15	1	6	0	.482	0	8	3-4	42	1	0 1	1.000
24 Harrison, KJ	.330 24-2	4	97 :	16	32	8	0	5	16	55	.567	12	1	14	2	.398	3	0	4-4	162	11	1	.994
11 Larnach, Trevor	.326 29-2	8	92 :	17	30	10	0	1	26	43	.467	23	3	24	8	.459	4	0	0-1	15	0	0 1	1.000
33 Jones, Preston	.316 17-	5	19 :	11	6	3	1	0	4	11	.579	5	0	2	0	.458	0	0	2-2	18	0	1	.947
29 Anderson, Jack	.314 29-2	3	86 2	22	27	2	1	1	20	34	.395	17	2	9	1	.434	1	4	3-4	51	2	0 1	1.000
1 Donahue, Christian	.310 21-3	8	58 3	17	18	4	0	0	9	22	.379	11	1	14	1	.423	1	2	4-4	26	0	1	.963
9 Cary, Elliott	.286 21-) [35	9	10	3	1	0	6	15	.429	4	0	10	0	.359	0	1	0-0	35	1	1	.973
30 Armstrong, Andy	.286 12-	5	14	5	4	0	0	0	3	4	.286	5	0	1	0	.474	0	1	0-0	7	6	2	.867
10 Gretler, Michael	.283 30-2	8	99 :	15	28	2	2	3	18	43	.434	16	1	13	4	.381	2	3	1-2	68	37	2	.981
35 Rutschman, Adley	.245 30-2	8 1	10 2	22	27	4	1	0	21	33	.300	10	2	16	3	.307	5	0	4-4	229	33	4	.985
17 Atwood, Andy	.238 20-3	2	42	9	10	2	0	1	8	15	.357	7	0	6	3	.340	1	0	2-2	14	2	1	.941
2 Grenier, Cadyn	.234 30-3	0	94 :	15	22	3	3	1	18	34	.362	21	6	23	0	.398	2	3	3-6	56	81	3	.979
16 Taylor, Zak	.185 17-	3 3	27	2	5	1	0	0	2	6	.222	2	0	6	1	.241	0	0	0-0	34	3	1	.974
13 Mendazona, George	.000 9-2		6	1	0	0	0	0	1	0	.000	1	1	3	0	.250	0	0	0-0	0	3	0 1	1.000
34 Engelbrekt, Max	.000 1-0		1	0	0	0	0	0	0	0	.000	0	0	0	0	.000	0	0	0-0	0	3	0 1	1.000
Totals	.301 30	9	81 2	07 2	295	53	10	16	185	416	.424	167	21	154	27	.406	21	25	34-42	834	289	24	.979
Opponents	.187 30	9	84	68	184	40	1	10	62	256	.260	76	9	254	10	.251	4	16	4-14	759	323	32	.971

LOB - Team (249), Opp (190). DPs turned - Team (12), Opp (29). CI - Team (3), Rutschman 3.

(Home games Sorted by Earned run avg)

Player	era	w-l	app gs	cg	sho	sv	ip	h	r	er	bb	so	2b	3b	hr	b/avg	wp	hp	bk s	fa s	sha
15 Heimlich, Luke	0.78	7-0	99	1	0/5	0	69.0	37	7	6	9	78	5	0	0	.158	1	2	0	0	5
25 Rasmussen, Drew	0.96	3-0	53	0	0/1	1	18.2	15	4	2	3	17	5	0	1	.214	0	0	0	0	0
38 Mulholland, Jake	1.35	4-1	14 0	0	0/2	2	26.2	19	5	4	6	19	2	0	1	.196	1	0	0	0	2
34 Engelbrekt, Max	1.42	1-0	7 0	0	0/2	1	6.1	4	1	1	0	7	0	0	1	.182	1	0	0	0	0
44 Thompson, Jake	1.91	6-0	99	1	1/0	0	61.1	43	14	13	19	59	15	1	0	.198	3	2	1	0	3
32 Verburg, Mitchell	1.93	0-0	8 0	0	0/1	0	4.2	4	1	1	3	3	0	0	0	.235	1	0	0	1	0
12 Tweedt, Sam	2.03	1-0	52	0	0/1	0	13.1	11	3	3	2	14	1	0	2	.224	0	0	0	0	1
31 Britton, Jordan	2.13	2-0	32	0	0/0	0	12.2	7	3	3	3	9	2	0	0	.159	1	0	0	0	2
37 Eisert, Brandon	2.63	3-0	11 0	0	0/0	1	27.1	18	9	8	13	26	6	0	1	.180	5	0	0	0	2
26 Fehmel, Bryce	3.09	1-0	65	0	0/1	0	32.0	20	13	11	10	18	3	0	4	.180	2	3	0	2	1
22 Gambrell, Grant	6.23	1-0	6 0	0	0/1	0	4.1	2	4	3	6	3	0	0	0	.154	0	2	0	1	0
23 Hickey, Mitch	10.80	0-0	3 0	0	0/0	1	1.2	4	4	2	2	1	1	0	0	.400	0	0	0	0	0
Totals	1.85	29-1	30 30	2	8/7	6	278.0	184	68	57	76	254	40	1	10	.187	15	9	1	4	16
Opponents	6.23	1-29	30 30	0	0/0	0	253.0	295	207	175	167	154	53	10	16	.301	39	21	6	21	25

PB - Team (2), Rutschman 1, Harrison 1, Opp (3). Pickoffs - Team (7), Heimlich 2, Rutschman 2, Thompson 1, Mulholland 1, Verburg 1, Opp (1).

(Away games Sorted by Batting avg)

Record: 15-2 Home: 0-0 Away: 15-2 Pac-12: 13-2

Player	avq	gp-gs	ab	r	h	2b	3b	hr	rbi	tb	slg%	bb	hp	SO (gdp	ob%	sf	sh	sb-att	ро	а	e	fld%
3 Madrigal, Nick		17-17	71	13	26	7	1	0	7	35	.493	8	2	7	2	.444	0	2	4-5	19	50		.986
2 Grenier, Cadyn	.361	17-17	61	12	22	2	0	3	9	33	.541	6	0	17	1	.406	2	4	1-1	33	54	2	.978
4 Kwan, Steven	.327	17-13	52	7	17	2	0	0	6	19	.365	8	1	4	1	.426	0	2	3-3	33	0	0	1.000
24 Harrison, KJ	.323	16-16	65	5	21	3	0	0	9	24	.369	8	0	16	1	.387	2	0	3-4	103	4	0	1.000
10 Gretler, Michael	.310	17-17	71	7	22	5	1	1	8	32	.451	3	0	13	1	.338	0	1	0-0	23	20	3	.935
16 Taylor, Zak	.286	10-5	21	3	6	0	0	0	3	6	.286	1	0	7	0	.318	0	1	0-0	39	1	0	1.000
35 Rutschman, Adley	.275	17-14	51	8	14	3	0	2	8	23	.451	9	0	12	1	.377	1	2	1-1	110	16	1	.992
29 Anderson, Jack	.261	16-11	46	7	12	3	0	0	6	15	.326	7	0	10	4	.358	0	2	0-0	19	0	0	1.000
11 Larnach, Trevor	.246	16-15	57	4	14	4	0	0	9	18	.316	5	1	18	2	.313	1	1	1-1	8	0	0	1.000
9 Cary, Elliott	.222	16-6	27	2	6	1	0	0	2	7	.259	3	0	8	0	.290	1	1	0-0	21	1	0	1.000
17 Atwood, Andy	.200	10-6	20	1	4	0	0	0	2	4	.200	1	0	5	0	.238	0	1	1-1	8	2	0	1.000
7 Malone, Tyler	.182	8-4	11	1	2	0	0	0	2	2	.182	5	1	4	1	.444	1	0	0-1	11	2	0	1.000
1 Donahue, Christian	.158	13-12	38	5	6	2	0	0	3	8	.211	6	0	14	1	.273	0	1	4-5	18	0	0	1.000
33 Jones, Preston	.000	11-0	1	2	0	0	0	0	0	0	.000	0	0	0	0	.000	0	0	0-0	5	0	0	1.000
30 Armstrong, Andy	.000	3-0	1	1	0	0	0	0	0	0	.000	0	1	0	0	.500	0	0	0-0	0	0	0	.000
13 Mendazona, George	.000	1-0	1	0	0	0	0	0	0	0	.000	0	0	1	0	.000	0	0	0-0	0	0	0	.000
Totals	.290	17	594	78	172	32	2	6	74	226	.380	70	6	136	15	.366	8	18	18-22	456	165	9	.986
Opponents	.211	17	536	35	113	24	3	5	30	158	.295	44	10	139	14	.280	6	15	8-9	462	187	20	.970

LOB - Team (156), Opp (120). DPs turned - Team (14), Opp (19).

(Away games Sorted by Earned run avg)

Player	era	w-l	app g	s	cg	sho	sv	ip	h	r	er	bb	so	2b	3b	hr	b/avg	wp	hp	bk s	fa s	sha
34 Engelbrekt, Max	0.00	2-0	5	0	0	0/2	1	8.0	4	0	0	1	5	1	0	0	.160	2	0	0	1	1
32 Verburg, Mitchell	0.00	1-0	5	0	0	0/0	1	4.2	2	0	0	1	5	1	0	0	.125	0	1	0	0	1
25 Rasmussen, Drew	0.00	0-0	1	1	0	0/0	0	3.0	1	1	0	2	5	1	0	0	.100	1	0	0	0	0
23 Hickey, Mitch	0.00	0-0	4	0	0	0/2	0	2.0	2	0	0	2	2	2	0	0	.250	0	0	0	0	0
44 Thompson, Jake	0.25	4-0	5	5	0	0/4	0	35.2	21	1	1	10	32	2	1	0	.175	0	2	0	0	2
15 Heimlich, Luke	0.74	3-1	5	5	1	0/1	0	36.2	22	5	3	10	35	4	0	0	.179	2	2	0	1	6
37 Eisert, Brandon	1.26	2-0	7	0	0	0/1	3	14.1	9	2	2	5	19	4	0	0	.176	2	0	0	0	0
22 Gambrell, Grant	2.25	0-0	5	0	0	0/0	0	8.0	5	2	2	4	6	1	0	1	.179	0	3	0	0	1
38 Mulholland, Jake	2.45	1-0	8	0	0	0/2	4	11.0	9	3	3	2	13	0	2	1	.220	2	1	0	0	0
12 Tweedt, Sam	5.62	0-0	4	2	0	0/0	0	8.0	11	5	5	1	7	1	0	2	.333	0	0	0	1	1
26 Fehmel, Bryce	6.16	2-1	4	4	0	0/0	0	19.0	23	13	13	5	10	6	0	1	.315	1	1	0	3	2
31 Britton, Jordan	16.20	0-0	3	0	0	0/0	0	1.2	4	3	3	1	0	1	0	0	.500	0	0	0	0	1
Totals	1.89	15-2	17 1	7	1	5/5	9	152.0	113	35	32	44	139	24	3	5	.211	10	10	0	6	15
Opponents	3.92	2-15	17 1	7	1	0/0	0	154.0	172	78	67	70	136	32	2	6	.290	16	6	2	8	18

PB - Team (1), Rutschman 1, Opp (3). Pickoffs - Team (0), Opp (2).

(Neutral site games Sorted by Batting avg)

Record: 8-1 Home: 0-0 Away: 0-0 Neutral: 8-1 Pac-12: 0-0

Player	avg	gp-gs	ab	r	h	2b	3b	hr	rbi	tb	slg%	bb	hp	so g	jdp	ob%	sf	sh	sb-att	ро	а	e fld%
10 Gretler, Michael	.375	9-6	24	4	9	3	1	0	6	14	.583	0	0	0	0	.360	1	0	0-0	15	12	1 .964
3 Madrigal, Nick	.367	8-8	30	7	11	2	0	1	5	16	.533	1	1	0	1	.394	1	2	4-4	12	25	1 .974
24 Harrison, KJ	.333	8-8	30	5	10	2	0	1	7	15	.500	3	0	3	2	.394	0	0	0-1	64	6	0 1.000
11 Larnach, Trevor	.333	9-9	27	8	9	2	0	2	4	17	.630	6	1	4	2	.471	0	0	0-0	4	0	0 1.000
29 Anderson, Jack	.333	8-5	18	4	6	0	0	0	3	6	.333	2	0	2	0	.400	0	0	0-0	13	0	0 1.000
17 Atwood, Andy	.333	6-3	9	1	3	1	0	0	2	4	.444	0	0	1	0	.333	0	0	0-0	4	1	3 .625
30 Armstrong, Andy	.333	4-2	6	0	2	1	0	0	1	3	.500	0	0	1	0	.333	0	0	0-0	1	1	1 .667
4 Kwan, Steven	.316	7-5	19	4	6	1	1	0	0	9	.474	2	0	2	1	.381	0	1	1-1	11	0	0 1.000
16 Taylor, Zak	.250	5-2	8	1	2	1	0	0	1	3	.375	0	1	1	1	.300	1	0	0-0	16	2	0 1.000
1 Donahue, Christian	.241	8-8	29	4	7	2	1	0	6	11	.379	3	0	10	0	.294	2	1	1-1	17	1	4 .818
2 Grenier, Cadyn	.231	9-9	26	5	6	0	2	1	4	13	.500	7	1	2	0	.412	0	0	2-4	13	23	3 .923
35 Rutschman, Adley	.192	8-8	26	4	5	0	0	0	3	5	.192	6	1	5	0	.364	0	0	0-0	50	3	0 1.000
9 Cary, Elliott	.185	9-7	27	2	5	0	0	0	3	5	.185	1	1	7	0	.241	0	0	0-0	17	0	0 1.000
13 Mendazona, George	.000	4-1	4	0	0	0	0	0	0	0	.000	0	0	0	0	.000	0	0	0-0	1	2	0 1.000
7 Malone, Tyler	.000	2-0	3	1	0	0	0	0	1	0	.000	0	0	0	0	.000	0	0	0-0	0	0	0 .000
Totals	.283	9	286	50	81	15	5	5	46	121	.423	31	6	38	7	.360	5	4	8-11	243	87	16 .954
Opponents	.203	9	300	17	61	9	3	3	14	85	.283	24	8	73	7	.279	1	5	4-5	219	88	10 .968

LOB - Team (63), Opp (78). DPs turned - Team (7), Opp (7).

(Neutral site games Sorted by Earned run avg)

Player	era	w-l	app gs	cg	sho	sv	ip	h	r	er	bb	so	2b	3b	hr l	b/avg	wp	hp	bk s	sfa s	sha
38 Mulholland, Jake	0.00	1-0	4 0	(0/1	0	10.0	5	0	0	3	8	1	0	0	.147	0	0	0	0	1
31 Britton, Jordan	0.00	0-0	3 1	(0/0	0	7.2	6	1	0	3	7	0	1	0	.200	0	0	0	0	0
34 Engelbrekt, Max	0.00	0-0	4 0	(0/1	3	4.1	0	0	0	2	6	0	0	0	.000	0	0	1	0	0
22 Gambrell, Grant	0.00	0-0	2 0	(0/0	1	3.0	3	1	0	3	1	1	0	0	.300	0	1	0	1	0
32 Verburg, Mitchell	0.00	0-0	1 0	(0/0	1	0.1	0	0	0	0	0	0	0	0	.000	0	0	0	0	0
15 Heimlich, Luke	0.71	1-0	22	(0/1	0	12.2	11	1	1	3	15	1	0	0	.220	0	1	0	0	1
44 Thompson, Jake	1.32	3-0	32	(0/1	0	13.2	5	2	2	5	15	0	1	2	.109	0	0	0	0	0
12 Tweedt, Sam	1.42	2-0	32	(0/0	0	12.2	10	3	2	2	9	3	0	0	.208	1	2	0	0	0
37 Eisert, Brandon	2.45	0-0	2 0	(0/0	0	3.2	4	2	1	0	3	0	0	0	.286	0	2	0	0	1
26 Fehmel, Bryce	4.09	1-1	22	(0/0	0	11.0	15	6	5	2	7	3	1	1	.326	1	0	0	0	1
40 Paul, Tommy	4.50	0-0	2 0	(0/0	0	2.0	2	1	1	1	2	0	0	0	.333	0	2	0	0	1
Totals	1.33	8-1	9 9	() 1/1	5	81.0	61	17	12	24	73	9	3	3	.203	2	8	1	1	5
Opponents	5.67	1-8	9 9	(0/0	1	73.0	81	50	46	31	38	15	5	5	.283	11	6	1	5	4

PB - Team (0), Opp (3). Pickoffs - Team (2), Britton 1, Fehmel 1, Opp (3).

2006 & 2007 NATIONAL CHAMPIONS • 2013, 2014, 2017 PAC-12 CHAMPIONS • 2005, 2006 PAC-10 CHAMPIONS 5 College World Series Appearances: 1952, 2005, 2006, 2007, 2013 | 6 NCAA Super Regional Appearances: 2005, 2006, 2007, 2011 2013, 2017 17 NCAA Regional Appearances: 1952, 1962, 1963, 1983, 1985, 1986, 2005, 2006, 2007, 2009, 2010, 2011, 2012, 2013, 2014, 2015, 2017

(February Sorted by Batting avg)

Record: 7-1 Home: 0-0 Away: 0-0 Neutral: 7-1 Pac-12: 0-0

Player	avg	gp-gs	ab	r	h	2b	3b	hr	rbi	tb	slg%	bb	hp	so g	Jdp	ob%	sf	sh	sb-att	ро	а	е	fld%
17 Atwood, Andy	.500	5-2	6	1	3	1	0	0	2	4	.667	0	0	1	0	.500	0	0	0-0	4	0	1	.800
3 Madrigal, Nick	.367	8-8	30	7	11	2	0	1	5	16	.533	1	1	0	1	.394	1	2	4-4	12	25	1	.974
10 Gretler, Michael	.350	8-5	20	3	7	2	0	0	5	9	.450	0	0	0	0	.350	0	0	0-0	9	11	1	.952
24 Harrison, KJ	.333	8-8	30	5	10	2	0	1	7	15	.500	3	0	3	2	.394	0	0	0-1	64	6	0	1.000
11 Larnach, Trevor	.292	8-8	24	6	7	2	0	1	2	12	.500	5	1	4	1	.433	0	0	0-0	4	0	0	1.000
4 Kwan, Steven	.267	6-4	15	2	4	0	0	0	0	4	.267	1	0	1	1	.313	0	1	1-1	9	0	0	1.000
29 Anderson, Jack	.267	7-4	15	3	4	0	0	0	1	4	.267	1	0	1	0	.313	0	0	0-0	10	0	0	1.000
16 Taylor, Zak	.250	4-1	4	1	1	1	0	0	1	2	.500	0	1	0	1	.333	1	0	0-0	8	1	0	1.000
1 Donahue, Christian	.241	8-8	29	4	7	2	1	0	6	11	.379	3	0	10	0	.294	2	1	1-1	17	1	4	.818
9 Cary, Elliott	.217	8-6	23	2	5	0	0	0	3	5	.217	1	1	6	0	.280	0	0	0-0	14	0	0	1.000
35 Rutschman, Adley	.192	8-8	26	4	5	0	0	0	3	5	.192	6	1	5	0	.364	0	0	0-0	50	3	0	1.000
2 Grenier, Cadyn	.182	8-8	22	4	4	0	2	0	3	8	.364	6	1	1	0	.379	0	0	2-3	9	19	2	.933
13 Mendazona, George	.000	3-1	3	0	0	0	0	0	0	0	.000	0	0	0	0	.000	0	0	0-0	1	1	0	1.000
7 Malone, Tyler	.000	2-0	3	1	0	0	0	0	1	0	.000	0	0	0	0	.000	0	0	0-0	0	0	0	.000
30 Armstrong, Andy	.000	3-1	2	0	0	0	0	0	0	0	.000	0	0	0	0	.000	0	0	0-0	0	0	1	.000
Totals	.270	8	252	43	68	12	3	3	39	95	.377	27	6	32	6	.349	4	4	8-10	216	76	12	.961
Opponents	.207	8	266	16	55	8	2	3	13	76	.286	22	8	66	6	.286	1	5	4-4	195	78	10	.965

LOB - Team (55), Opp (70). DPs turned - Team (6), Opp (6).

(February Sorted by Earned run avg)

Player	era	w-l	app gs	с	g sł	0 S1	, ip	h	r	er	bb	so	2b	3b	hr	b/avg	wp	hp	bk s	sfa s	sha
38 Mulholland, Jake	0.00	0-0	3 0		O 0,	1 (7.1	5	0	0	2	7	1	0	0	.192	0	0	0	0	1
34 Engelbrekt, Max	0.00	0-0	4 0		O 0,	1 3	4.1	0	0	0	2	6	0	0	0	.000	0	0	1	0	0
22 Gambrell, Grant	0.00	0-0	1 0		O 0,	0 1	3.0	3	1	0	2	1	1	0	0	.300	0	1	0	1	0
31 Britton, Jordan	0.00	0-0	2 0		O 0,	0 0	3.0	1	0	0	3	3	0	0	0	.100	0	0	0	0	0
32 Verburg, Mitchell	0.00	0-0	1 0		D 0,	0 1	0.1	0	0	0	0	0	0	0	0	.000	0	0	0	0	0
15 Heimlich, Luke	0.71	1-0	22		O 0,	1 (12.2	11	1	1	3	15	1	0	0	.220	0	1	0	0	1
44 Thompson, Jake	1.32	3-0	32		D 0,	1 (13.2	5	2	2	5	15	0	1	2	.109	0	0	0	0	0
12 Tweedt, Sam	1.64	2-0	22		O 0,	0 0	11.0	9	3	2	2	7	2	0	0	.214	0	2	0	0	0
37 Eisert, Brandon	2.45	0-0	2 0		D 0,	0 0	3.2	4	2	1	0	3	0	0	0	.286	0	2	0	0	1
26 Fehmel, Bryce	4.09	1-1	2 2		O 0,	0 0	11.0	15	6	5	2	7	3	1	1	.326	1	0	0	0	1
40 Paul, Tommy	4.50	0-0	2 0		0,0	0 0	2.0	2	1	1	1	2	0	0	0	.333	0	2	0	0	1
Totals	1.50	7-1	8 8		0 1	/1 !	72.0	55	16	12	22	66	8	2	3	.207	1	8	1	1	5
Opponents	5.40	1-7	8 8		0 0	/0 :	65.0	68	43	39	27	32	12	3	3	.270	8	6	1	4	4

PB - Team (0), Opp (3). Pickoffs - Team (1), Fehmel 1, Opp (2).

(March Sorted by Batting avg)

Record: 15-0 Home: 10-0 Away: 5-0 Pac-12: 7-0

Player	avo	gp-gs	ab	r	h	2h	3h	hr	rbi	th	slg%	bb	hn	so g	ndn	ob%	sf	sh	sb-att	ро	а	P	fld%
30 Armstrong, Andy	1.000	3-0	1	2	1	0	0	0	2	1	1.000	0	0	0	0	1.000	0	0	0-0	0	0	0	.000
3 Madrigal, Nick	.433	15-15	60	16	26	6	0	2	9	38	.633	11	0	2	1	.521	0	1	4-4	10	51	2	.968
24 Harrison, KJ	.351	14-14	57	9	20	6	0	1	6	29	.509	9	0	12	0	.433	1	0	5-5	103	5	1	.991
11 Larnach, Trevor	.340	15-15	47	8	16	7	0	0	14	23	.489	14	2	15	2	.492	2	0	1-1	10	0	0	1.000
2 Grenier, Cadyn	.340	15-15	53	6	18	1	2	1	10	26	.491	4	1	12	0	.390	1	2	2-4	31	49	2	.976
29 Anderson, Jack	.308	13-8	26	5	8	0	0	0	2	8	.308	5	0	6	1	.419	0	2	2-3	12	1	0	1.000
10 Gretler, Michael	.300	15-13	50	5	15	1	2	0	6	20	.400	5	1	7	1	.375	0	0	0-0	10	14	0	1.000
9 Cary, Elliott	.300	8-5	20	2	6	1	1	0	5	9	.450	1	0	6	0	.318	1	1	0-0	19	0	0	1.000
7 Malone, Tyler	.300	7-3	10	1	3	0	0	0	1	3	.300	4	0	1	0	.500	0	0	0-0	13	1	0	1.000
1 Donahue, Christian	.268	12-10	41	12	11	3	0	0	9	14	.341	5	0	11	0	.348	0	2	2-3	18	0	0	1.000
17 Atwood, Andy	.242	13-10	33	2	8	2	0	0	6	10	.303	3	0	4	0	.297	1	0	2-2	12	1	0	1.000
4 Kwan, Steven	.219	15-7	32	3	7	0	0	0	0	7	.219	3	0	6	0	.286	0	4	2-2	22	1	0	1.000
16 Taylor, Zak	.192	11-7	26	3	5	1	0	0	2	6	.231	1	0	4	0	.222	0	0	0-0	37	1	0	1.000
35 Rutschman, Adley	.167	15-12	48	8	8	2	1	0	4	12	.250	5	0	10	1	.241	1	0	0-0	100	12	2	.982
13 Mendazona, George	.000	3-0	2	1	0	0	0	0	0	0	.000	1	0	1	0	.333	0	0	0-0	0	0	0	.000
33 Jones, Preston	.000	8-1	2	2	0	0	0	0	0	0	.000	0	0	1	0	.000	0	0	1-1	3	0	0	1.000
Totals	.299	15	508	85	152	30	6	4	76	206	.406	71	4	98	6	.385	7	12	21-25	405	153	12	.979
Opponents	.161	15	459	27	74	11	1	6	23	105	.229	33	6	123	7	.224	6	7	2-4	377	160	16	.971

LOB - Team (140), Opp (80). DPs turned - Team (8), Opp (7). CI - Team (1), Rutschman 1.

(March Sorted by Earned run avg)

Player	era	w-l	app gs	cg	sho	sv	ip	h	r	er	bb	so	2b	3b	hr	b/avg	wp	hp	bk s	sfa s	sha
38 Mulholland, Jake	0.00	2-0	70	0	0/2	2	12.2	7	0	0	0	13	0	1	0	.159	0	0	0	0	1
32 Verburg, Mitchell	0.00	0-0	4 0	0	0/1	0	3.0	3	0	0	0	3	0	0	0	.250	0	0	0	1	0
31 Britton, Jordan	0.00	0-0	1 0	0	0/0	0	0.1	1	0	0	0	0	0	0	0	.500	0	0	0	0	0
15 Heimlich, Luke	0.46	4-0	55	1	0/3	0	39.1	15	2	2	7	40	2	0	0	.116	2	1	0	1	3
44 Thompson, Jake	1.48	2-0	4 4	0	0/1	0	24.1	14	5	4	10	28	2	0	0	.175	1	1	1	0	1
26 Fehmel, Bryce	1.50	2-0	33	0	0/1	0	24.0	8	4	4	4	12	2	0	1	.104	2	2	0	2	0
34 Engelbrekt, Max	1.80	2-0	4 0	0	0/2	2	5.0	2	1	1	0	4	1	0	1	.118	0	0	0	0	0
37 Eisert, Brandon	3.38	1-0	5 0	0	0/0	0	8.0	5	4	3	6	10	2	0	1	.172	3	0	0	0	0
12 Tweedt, Sam	3.77	1-0	43	0	0/0	0	14.1	16	6	6	3	11	1	0	3	.291	0	0	0	1	2
22 Gambrell, Grant	4.91	1-0	4 0	0	0/0	0	3.2	1	2	2	3	2	0	0	0	.100	0	2	0	1	0
23 Hickey, Mitch	27.00	0-0	1 0	0	0/0	0	0.1	2	3	1	0	0	1	0	0	.500	0	0	0	0	0
Totals	1.53	15-0	15 15	1	5/5	4	135.0	74	27	23	33	123	11	1	6	.161	8	6	1	6	7
Opponents	5.16	0-15	15 15	0	0/0	0	125.2	152	85	72	71	98	30	6	4	.299	18	4	2	7	12

PB - Team (3), Rutschman 2, Harrison 1, Opp (1). Pickoffs - Team (3), Rutschman 2, Thompson 1, Opp (1).

(April Sorted by Batting avg)

Record: 12-3 Home: 5-1 Away: 7-2 Pac-12: 11-3

Player	avg	gp-gs	ab	r	h	2b	3b	hr	rbi	tb	slg%	bb	hp	so	gdp	ob%	sf	sh	sb-att	ро	а	е	fld%
4 Kwan, Steven	.388	14-12	49	7	19	2	0	0	5	21	.429	8	0	3	1	.474	0	2	3-3	28	0	0	1.000
29 Anderson, Jack	.340	15-10	47	12	16	2	1	0	7	20	.426	6	1	7	1	.426	0	1	0-0	22	1	0	1.000
3 Madrigal, Nick	.338	15-15	65	12	22	7	2	0	8	33	.508	4	2	6	2	.394	0	2	2-4	29	39	1	.986
16 Taylor, Zak	.294	8-5	17	2	5	0	0	0	3	5	.294	1	0	6	0	.333	0	1	0-0	24	2	1	.963
24 Harrison, KJ	.290	15-15	62	5	18	2	0	2	12	26	.419	6	0	13	1	.343	2	0	0-0	100	7	0	1.000
10 Gretler, Michael	.286	15-15	63	6	18	5	1	1	6	28	.444	3	0	8	2	.318	0	3	1-1	24	18	3	.933
2 Grenier, Cadyn	.280	15-15	50	9	14	2	0	3	10	25	.500	8	2	16	0	.387	2	4	0-0	25	42	2	.971
35 Rutschman, Adley	.260	15-13	50	7	13	3	0	1	9	19	.380	6	0	10	2	.328	2	2	0-0	112	14	0	1.000
1 Donahue, Christian	.250	12-10	28	4	7	2	0	0	2	9	.321	6	0	9	0	.382	0	1	1-1	8	0	0	1.000
11 Larnach, Trevor	.205	14-12	44	5	9	1	0	0	7	10	.227	6	1	14	3	.308	1	0	0-0	9	0	0	1.000
9 Cary, Elliott	.167	14-6	24	4	4	1	0	0	0	5	.208	4	0	7	0	.286	0	1	0-0	25	2	1	.964
17 Atwood, Andy	.167	7-4	12	1	2	0	0	0	1	2	.167	1	0	3	1	.231	0	1	0-0	4	1	1	.833
7 Malone, Tyler	.125	6-3	8	1	1	0	0	0	1	1	.125	4	1	2	1	.429	1	0	0-1	3	1	0	1.000
33 Jones, Preston	.000	7-0	3	1	0	0	0	0	0	0	.000	0	0	1	0	.000	0	0	0-0	8	0	0	1.000
30 Armstrong, Andy	.000	3-0	1	0	0	0	0	0	0	0	.000	0	1	0	0	.500	0	0	0-0	0	0	0	.000
13 Mendazona, George	.000	1-0	0	0	0	0	0	0	1	0	.000	0	1	0	0	1.000	0	0	0-0	0	0	0	.000
Totals	.283	15	523	76	148	27	4	7	72	204	.390	63	9	105	14	.365	8	18	7-10	426	147	10	.983
Opponents	.214	15	510	43	109	27	2	5	40	155	.304	50	9	131	9	.294	3	14	7-9	421	156	14	.976

LOB - Team (124), Opp (117). DPs turned - Team (9), Opp (18).

(April Sorted by Earned run avg)

Player	era	w-l	app gs	cg	sho	sv	ip	h	r	er	bb	so	2b	3b	hr	b/avg	wp	hp	bk s	fa s	sha
23 Hickey, Mitch	0.00	0-0	50	0	0/2	1	2.2	2	0	0	2	3	2	0	0	.200	0	0	0	0	0
34 Engelbrekt, Max	0.00	0-0	4 0	0	0/1	0	2.2	3	0	0	0	2	0	0	0	.333	1	0	0	0	1
25 Rasmussen, Drew	0.00	0-0	1 0	0	0/0	1	0.2	0	0	0	0	0	0	0	0	.000	0	0	0	0	0
44 Thompson, Jake	0.71	4-0	55	0	0/2	0	38.0	22	3	3	9	35	6	1	0	.167	1	2	0	0	2
15 Heimlich, Luke	1.27	1-1	4 4	0	0/0	0	28.1	16	6	4	8	32	3	0	0	.168	0	2	0	0	5
32 Verburg, Mitchell	1.93	1-0	70	0	0/0	0	4.2	3	1	1	4	4	1	0	0	.188	1	0	0	0	1
22 Gambrell, Grant	2.35	0-0	50	0	0/0	0	7.2	6	2	2	5	5	1	0	1	.214	0	3	0	0	1
38 Mulholland, Jake	3.00	3-1	90	0	0/1	3	18.0	12	6	6	6	15	1	1	2	.190	1	0	0	0	1
37 Eisert, Brandon	3.09	2-0	60	0	0/0	1	11.2	10	4	4	6	16	4	0	0	.222	2	0	0	0	0
12 Tweedt, Sam	4.15	0-0	3 1	0	0/0	0	4.1	4	2	2	0	5	1	0	1	.235	0	0	0	0	0
26 Fehmel, Bryce	6.45	1-1	55	0	0/0	0	22.1	29	18	16	10	14	7	0	1	.330	1	2	0	3	3
31 Britton, Jordan	9.00	0-0	1 0	0	0/0	0	1.0	2	1	1	0	0	1	0	0	.400	0	0	0	0	0
Totals	2.47	12-3	15 15	0	2/2	6	142.0	109	43	39	50	131	27	2	5	.214	7	9	0	3	14
Opponents	4.17	3-12	15 15	1	0/0	0	140.1	148	76	65	63	105	27	4	7	.283	10	9	4	8	18

PB - Team (0), Opp (2). Pickoffs - Team (3), Verburg 1, Mulholland 1, Heimlich 1, Opp (2).

(May Sorted by Batting avg)

Record: 15-0 Home: 11-0 Away: 3-0 Neutral: 1-0 Pac-12: 9-0

Player	avg	gp-gs	ab	r	h	2b	3b	hr	rbi	tb	slg%	bb	hp	so (qdp	ob%	sf	sh	sb-att	po	а	e fld%
7 Malone, Tyler	.417	8-2	12	3	5	0	0	0	2	5	.417	2	0	2	0	.500	0	0	1-1	15	2	0 1.000
33 Jones, Preston	.385	11-4	13	10	5	2	1	0	3	9	.692	5	0	0	0	.556	0	0	1-1	12	0	0 1.000
3 Madrigal, Nick	.367	13-11	49	12	18	3	0	1	9	24	.490	4	3	5	2	.439	1	1	5-5	19	25	0 1.000
11 Larnach, Trevor	.333	14-14	48	7	16	4	0	2	13	26	.542	7	1	11	6	.414	2	1	0-1	4	0	0 1.000
35 Rutschman, Adley	.314	14-14	51	10	16	1	0	1	13	20	.392	7	1	8	0	.387	3	0	4-4	97	22	2.983
10 Gretler, Michael	.313	15-15	48	10	15	2	1	1	10	22	.458	10	0	10	1	.410	3	1	0-1	61	19	1 .988
29 Anderson, Jack	.300	15-14	50	10	15	3	0	0	17	18	.360	12	1	6	3	.438	1	2	1-1	29	0	0 1.000
30 Armstrong, Andy	.294	9-7	17	4	5	1	0	0	2	6	.353	5	0	2	0	.455	0	1	0-0	8	6	2.875
24 Harrison, KJ	.290	8-8	31	4	9	2	0	1	4	14	.452	4	1	4	2	.378	1	0	2-3	46	3	0 1.000
4 Kwan, Steven	.290	11-10	31	8	9	3	1	1	8	17	.548	10	2	2	0	.488	0	3	0-1	21	0	0 1.000
1 Donahue, Christian	.240	9-9	25	6	6	1	0	0	1	7	.280	6	1	7	2	.394	1	0	5-5	17	0	0 1.000
2 Grenier, Cadyn	.234	15-15	47	9	11	1	1	1	7	17	.362	13	2	11	1	.419	0	1	1-2	34	41	2 .974
9 Cary, Elliott	.231	13-3	13	4	3	1	0	0	3	4	.308	2	0	3	0	.333	0	0	0-0	7	0	0 1.000
16 Taylor, Zak	.222	6-2	9	0	2	0	0	0	0	2	.222	1	0	4	1	.300	0	0	0-0	17	2	0 1.000
17 Atwood, Andy	.200	11-5	20	7	4	0	0	1	3	7	.350	4	0	4	2	.333	0	0	1-1	6	3	2 .818
13 Mendazona, George	.000	6-2	5	0	0	0	0	0	0	0	.000	0	0	2	0	.000	0	0	0-0	0	4	0 1.000
34 Engelbrekt, Max	.000	1-0	1	0	0	0	0	0	0	0	.000	0	0	0	0	.000	0	0	0-0	0	1	0 1.000
Totals	.296	15	470	104	139	24	4	9	95	198	.421	92	12	81	20	.415	12	10	21-26	405	144	11 .980
Opponents	.210	15	485	31	102	20	2	4	27	138	.285	31	4	113	8	.263	1	10	3-11	372	172	18 .968

LOB - Team (120), Opp (96). DPs turned - Team (9), Opp (21). CI - Team (1), Rutschman 1.

(May Sorted by Earned run avg)

	1					1						I									
Player	era	w-l	app gs	cg	sho	sv	ip	h	r	er	bb	SO	2b	3b	hr	b/avg	wp	hp	bk s	<u>sta s</u>	sha
34 Engelbrekt, Max	0.00	1-0	3 0	0	0/1	0	6.1	3	0	0	1	5	0	0	0	.150	2	0	0	1	0
12 Tweedt, Sam	0.00	0-0	2 0	0	0/0	0	2.1	3	0	0	0	4	1	0	0	.300	1	0	0	0	0
32 Verburg, Mitchell	0.00	0-0	2 0	0	0/0	1	1.2	0	0	0	0	1	0	0	0	.000	0	1	0	0	0
25 Rasmussen, Drew	0.53	3-0	43	0	0/1	0	17.0	11	4	1	4	17	3	0	1	.180	1	0	0	0	0
15 Heimlich, Luke	0.87	4-0	4 4	1	0/2	0	31.0	26	4	3	3	33	3	0	0	.234	1	1	0	0	3
38 Mulholland, Jake	1.23	1-0	50	0	0/1	1	7.1	6	1	1	2	2	0	0	0	.214	2	1	0	0	0
37 Eisert, Brandon	1.47	1-0	60	0	0/1	3	18.1	8	3	3	4	16	3	0	0	.131	1	0	0	0	2
44 Thompson, Jake	2.00	3-0	4 4	1	1/1	0	27.0	24	6	6	7	18	8	1	0	.245	1	1	0	0	2
31 Britton, Jordan	2.55	2-0	53	0	0/0	0	17.2	13	6	5	4	13	2	1	0	.200	1	0	0	0	3
26 Fehmel, Bryce	7.71	0-0	2 1	0	0/0	0	4.2	6	4	4	1	2	0	0	3	.316	0	0	0	0	0
22 Gambrell, Grant	9.00	0-0	3 0	0	0/1	0	1.0	0	2	1	3	2	0	0	0	.000	0	0	0	0	0
23 Hickey, Mitch	13.50	0-0	1 0	0	0/0	0	0.2	2	1	1	2	0	0	0	0	.500	0	0	0	0	0
Totals	1.67	15-0	15 15	2	5/4	5	135.0	102	31	25	31	113	20	2	4	.210	10	4	0	1	10
Opponents	6.60	0-15	15 15	0	0/0	0	124.0	139	104	91	92	81	24	4	9	.296	25	12	0	12	10

PB - Team (0), Opp (3). Pickoffs - Team (2), Heimlich 1, Britton 1, Opp (1).

(June/Postseason Sorted by Batting avg)

Record: 3-0 Home: 3-0 Away: 0-0 Pac-12: 0-0

Player	avg	qp-qs	ab	r	h	2b	3b	hr	rbi	tb	slg%	bb	hp	so g	adp	ob%	sf	sh	sb-att	po	а	e fld%
4 Kwan, Steven	.727	3-3	11	4	8	0	0	0	2	8	.727	3	0	0	0	.786	0	1	1-1	6	0	0 1.000
24 Harrison, KJ	.500	3-3	12	3	6	1	0	1	3	10	.833	1	0	1	0	.500	1	0	0-0	16	0	0 1.000
33 Jones, Preston	.500	2-0	2	0	1	1	0	0	1	2	1.000	0	0	0	0	.500	0	0	0-0	0	0	1 .000
3 Madrigal, Nick	.417	3-3	12	2	5	0	0	0	3	5	.417	1	0	0	1	.429	1	1	0-0	2	1	0 1.000
11 Larnach, Trevor	.385	3-3	13	3	5	2	0	0	3	7	.538	2	0	2	0	.467	0	0	0-0	0	0	0 .000
35 Rutschman, Adley	.333	3-3	12	5	4	1	0	0	3	5	.417	1	1	0	1	.429	0	0	1-1	30	1	1 .969
2 Grenier, Cadyn	.333	3-3	9	4	3	1	0	0	1	4	.444	3	1	2	0	.500	1	0	1-2	3	7	0 1.000
9 Cary, Elliott	.333	3-2	9	1	3	1	0	0	0	4	.444	0	0	3	0	.333	0	0	0-0	8	0	0 1.000
10 Gretler, Michael	.308	3-3	13	2	4	0	0	2	5	10	.769	1	0	1	1	.357	0	0	0-0	2	7	1 .900
29 Anderson, Jack	.167	3-3	12	3	2	0	0	1	2	5	.417	2	0	1	0	.286	0	1	0-0	10	0	0 1.000
1 Donahue, Christian	.000	1-1	2	0	0	0	0	0	0	0	.000	0	0	1	0	.000	0	0	0-0	1	0	1 .500
13 Mendazona, George	.000	1-0	1	0	0	0	0	0	0	0	.000	0	0	1	0	.000	0	0	0-0	0	0	0 .000
30 Armstrong, Andy	.000	1-0	0	0	0	0	0	0	0	0	.000	0	0	0	0	.000	0	0	0-0	0	1	0 1.000
7 Malone, Tyler	.000	1-0	0	0	0	0	0	0	0	0	.000	1	0	0	0	1.000	0	0	0-0	0	0	0 .000
16 Taylor, Zak	.000	3-0	0	0	0	0	0	0	0	0	.000	0	0	0	0	.000	0	0	0-0	3	0	0 1.000
Totals	.380	3	108	27	41	7	0	4	23	60	.556	15	2	12	3	.453	3	3	3-4	81	21	4 .962
Opponents	.180	3	100	3	18	7	0	0	3	25	.250	8	0	33	1	.241	0	0	0-0	75	32	4 .964

LOB - Team (29), Opp (25). DPs turned - Team (1), Opp (3). CI - Team (1), Rutschman 1.

(June/Postseason Sorted by Earned run avg)

Player	era	w-l	app gs	cg	sho	sv	ip	h	r	er	bb	so	2b	3b	hr	b/avg	wp	hp	bk s	fa s	sha
15 Heimlich, Luke	0.00	1-0	1 1	0	0/1	0	7.0	2	0	0	1	8	1	0	0	.091	0	0	0	0	0
37 Eisert, Brandon	0.00	1-0	1 0	0	0/0	0	3.2	4	0	0	2	3	1	0	0	.250	1	0	0	0	0
38 Mulholland, Jake	0.00	0-0	2 0	0	0/0	0	2.1	3	1	0	1	3	1	0	0	.273	0	0	0	0	0
12 Tweedt, Sam	0.00	0-0	1 0	0	0/1	0	2.0	0	0	0	0	3	0	0	0	.000	0	0	0	0	0
34 Engelbrekt, Max	0.00	0-0	1 0	0	0/0	0	0.1	0	0	0	0	1	0	0	0	.000	0	0	0	0	0
44 Thompson, Jake	1.17	1-0	1 1	0	0/0	0	7.2	4	1	1	3	10	1	0	0	.148	0	0	0	0	0
25 Rasmussen, Drew	2.25	0-0	1 1	0	0/0	0	4.0	5	1	1	1	5	3	0	0	.294	0	0	0	0	0
Totals	0.67	3-0	33	0	1/1	0	27.0	18	3	2	8	33	7	0	0	.180	1	0	0	0	0
Opponents	7.56	0-3	3 3	0	0/0	0	25.0	41	27	21	15	12	7	0	4	.380	5	2	2	3	3

2017 Oregon State Baseball Indiana vs #7 Oregon State Feb 17, 2017 at Surprise, Ariz. (Surprise Stadium)

Indiana 0 (0-1)										Oregon State 1 (1-	0)								
Player	ab	r	h	rbi	bb	50	ро	а	lob	Player	ab	r	h	rbi	bb	50	ро	а	lob
Krupa, Alex If	3	0	0	0	0	2	4	0	0	Kwan, Steven rf/lf	4	1	2	0	0	0	1	0	0
Lloyd, Matt 3b	4	0	0	0	0	4	0	1	2	Madrigal, Nick ss	3	0	0	0	0	0	0	2	0
Sowers,Logan dh	4	0	0	0	0	2	0	0	2	Donahue, Christian If	4	0	1	1	0	2	1	0	0
Dedelow, Craig cf	4	0	0	0	0	2	5	0	0	Anderson, Jack rf	0	0	0	0	0	0	0	0	0
Fineman, Ryan c	4	0	2	0	0	2	5	0	0	Rutschman, Adley c	3	0	0	0	1	2	16	1	1
Stratten, Colby pr	0	0	0	0	0	0	0	0	0	Harrison, KJ 1b	2	0	0	0	1	1	7	0	0
Butler, Tony 2b	2	0	1	0	0	0	1	3	0	Larnach, Trevor dh	3	0	1	0	0	0	0	0	3
Cangelosi, Austin 1b	2	0	0	0	0	1	4	0	1	Cary, Elliott cf	3	0	0	0	0	0	0	0	1
Bradley, Scotty ph/1b	2	0	0	0	0	1	3	0	2	Grenier, Cadyn 2b/3b	3	0	0	0	0	0	2	1	1
Eustace, Laren rf	3	0	2	0	0	1	1	0	0	Gretler, Michael 3b	2	0	0	0	0	0	0	1	0
Miller, Luke ph	1	0	0	0	0	0	0	0	0	Armstrong, Andy 2b	1	0	0	0	0	0	0	0	0
Gorski, Matt pr	0	0	0	0	0	0	0	0	0	Heimlich, Luke p	0	0	0	0	0	0	0	1	0
Houston, Jeremy ss	2	0	0	0	2	1	1	3	2	Thompson, Jake p	0	0	0	0	0	0	0	0	0
Stiever, Jonathan p	0	0	0	0	0	0	0	0	0	Mulholland, Jake p	0	0	0	0	0	0	0	1	0
Milto, Pauly p	0	0	0	0	0	0	0	1	0	Engelbrekt, Max p	0	0	0	0	0	0	0	0	0
Totals	31	0	5	0	2	16	24	8	9	Totals	28	1	4	1	2	5	27	7	6
Score by Innings	1 2	3		4	5 (5	7	8	9	<u>R H E</u>									

1 2 3 4 5 6 0 0 0 0 0 0 0 0 0 0 0 0 0 1 789 000 000 0 5 1 4 Oregon State

Cangelosi; Houston; Donahue. LOB - IND 9; OSU 6. 2B - Donahue; Larnach. HBP - Butler. SH - Krupa; Butler; Madrigal. SB - Eustace 2.

ndiana	ip	h	r	er	bb	so	ab	bf	np
tiever, Jonathan	5.2	3	1	1	2	3	21	23	89
ilto, Pauly	2.1	1	0	0	0	2	7	8	18

Win - Thompson (1-0), Loss - Stiever (0-1), Save - Engelbrekt (1),

 ab
 r
 h rbi bb so po
 alob
 avg

 3
 1
 0
 0
 0
 3
 0
 1
 .200

 2
 0
 1
 0
 0
 0
 1
 0
 2
 1
 .111

 3
 0
 1
 0
 0
 0
 2
 2
 0
 .100

 1
 0
 0
 0
 0
 1
 0
 0

0 0 0 0 0 0 0 0 0

 ip
 ip
 r
 r
 s
 s
 s
 ip
 era

 5.1
 7
 5
 3
 1
 2
 2.3
 25
 8.0
 5.06

 0.2
 0
 0
 0
 0
 1
 2
 2.3
 2.5
 8.0
 5.06

 0.2
 3
 5
 5
 2
 0
 5
 7
 2.0
 5.0
 3.0

0.1 2 0 0 0 0 3 3 4 1.0 2 1 1 0 1 5 5 24

 1
 2
 3
 4
 5
 6
 7
 8
 9
 R
 H

 1
 0
 0
 0
 0
 0
 0
 1
 2
 5

 3
 1
 0
 0
 0
 1
 5
 1
 X
 11
 14

58

E - Kone, Z. 2(4); Atwood(1); Grenier(1). DP - OSU 3. LOB - DU 8; OSU 7. 2B - Zyla, P.(1); Harrison(1). 3B -Grenier(1). HBP - Kone, Z.; Dutra, C., SF - Taylor, K.(1); Madrigal(1); Taylor(1). SB - Donahue(1).

30 2 5 2 4 4 24

HBP - by Heinich (Butler). Inherited runners/scored: Mito 3/0; Thompson 2/0; Engelbrekt 1/0. Pitches/strikes: Stiever 89/63; Milto 18/16; Heimlich 86/61; Thompson 3/1; Mulholland 30/22; Engelbrekt 8/7.

Umpires - HP: Steve Mattingly 1B: Dominic Geratano 2B: Todd Ellis 3B: Kellen Levy Start: 10:02am Time: 2:34 Attendance: 1733 Weather: 62 Degrees, Partly Cloudy

Duke 2 (0-4)

Player Jimmy Herron If Peter Zyla ph Max Miller 2b Daniel Calabretta ph

Griffin Conine rf

Zack Kone ss

Justin Bellinger ph Jack Labosky 3b Erikson Nichols ph

Michael Smiciklas dh

Jalen Phillips 1b Chris Dutra c Kennie Taylor If Chase Cheek cf

Ryan Day p Bill Chillari p

Matt Mervis p Kevin Lewallyn p

Zack Kesterson p

Score by Innings

Oregon State

Ryan Day

Bill Chillari

Matt Mervis

Kevin Lewallyn Zack Kestersor

2017 OREGON STATE BASEBALL

BOX SCORES

2017 Oregon State Baseball Duke vs #7 Oregon State Feb 17, 2017 at Surprise, Ariz. (Surprise Stadium)

Duke 3 (0-2)												Orego	n State 6	(2-0)									
Player	ab	r	h	rbi	bb	so	ро	a	lob	a	vg	Player		ab	r	h	rbi	bb	50	po	a le	ob	avg
Jimmy Herron If	4	1	2	1	1	1	2	0	0	.3	375	Madrigal	l, Nick ss	4	1	3	3	0	0	1	2	0	.429
Max Miller 2b	5	0	1	0	0	0	5	2	0	.1	11	Donahue	e, Christian II	3	0	1	0	0	1	2	0	0	.286
Griffin Conine rf	4	0	1	1	0	0	0	0	0	.2	250	Harrison	, KJ c	4	1	1	0	0	0	4	0	0	.167
Jack Labosky 3b	4	0	1	0	1	1	1	6	4		-	Armstr	ong, Andy 2	o 0	0	0	0	0	0	0	0	0	.000
Justin Bellinger 1b	3	0	0	0	1	1	10	0	4	.0	000	Rutschm	nan, Adley dł	1 2	0	0	0	2	0	0	0	1	.000
Zack Kone ss	4	0	1	0	0	1	1	1	0	.2	250	Larnach,	, Trevor rf	1	1	0	0	2	0	3	0	1	.250
Peter Zyla c	4	0	0	0	0	1	3	1	0	.0	000	Kwan,	Steven rf	1	0	1	0	0	0	2	0	0	.600
Kennie Taylor dh	4	0	0	0	0	1	0	0	1		-	Taylor, 2	Zak 1b	3	1	1	0	0	0	7	1	0	-
Chase Cheek cf	4	2	2	0	0	1	2	0	1	.3	333	Atwood,	Andy cf	2	0	1	1	0	0	3	0	1	-
Mitch Stallings p	0	0	0	0	0	0	0	0	0		-	Cary, E	lliott cf	2	0	0	0	0	2	2	0	0	.000
Karl Blum p	0	0	0	0	0	0	0	0	0		-	Gretler,	Michael 3b	4	1	0	0	0	0	3	0	1	.000
Nick Hendrix p	0	0	0	0	0	0	0	1	0		-	Grenier,	Cadyn 2b	2	1	0	0	1	0	0	3	1	.000
Totals	36	3	8	2	3	7	24	11	10		_	Fehmel,	Bryce p	0	0	0	0	0	0	0	1	0	-
												Britton	, Jordan p	0	0	0	0	0	0	0	0	0	-
												Paul, T	ommy p	0	0	0	0	0	0	0	0	0	-
												Eisert,	Brandon p	0	0	0	0	0	0	0	0	0	-
												Verbur	g, Mitchell p	0	0	0	0	0	0	0	0	0	-
												Totals		28	6	8	4	5	3	27	7	5	
Score by Innings	1	2	3	4	5	6		7	8	9	R	не											
Duke	0)	2	0	0	0		1	0	0	3	8 0											

051 000 00X 682 Oregon State

E - Madrigal(1); Armstrong(1), DP - DU 2, LOB - DU 10; OSU 5, 2B - Herron, J.(1); Kone, Z.(2); Taylor(1), 3B -Conine, G.(1). HR - Madrigal(1). HBP - Conine, G.; Taylor. SH - Donahue(1). SB - Miller, M.(1); Madrigal(1).

Duke	ip	h	r	er	bb	50	ab	bf	np	era	Oregon State	ip	h	r	er	bb	50	ab	bf	np	e
Mitch Stallings	2.0	5	6	6	4	1	10	14	58	-	Fehmel, Bryce	6.0	8	3	2	1	3	26	27	79	
Karl Blum	4.0	1	0	0	1	1	11	13	47	-	Britton, Jordan	1.0	0	0	0	1	1	3	4	13	
Nick Hendrix	2.0	2	0	0	0	1	7	8	26	-	Paul, Tommy	0.1	0	0	0	1	0	1	2	10	
											Eisert, Brandon	1.1	0	0	0	0	3	5	6	23	
											Verburg, Mitchell	0.1	0	0	0	0	0	1	1	3	

Win - Fehmel (1-0), Loss - Stallings, M (0-1), Save - Verburg (1),

Win - Penine (12), LOS - Stalings, m (12), Save - Velocid (1), WP - Stallings, M(1); Hendrix, N(1). HBP - by Blum, K. (Taylor); by Elsert (Conine, G.). Inherited runners/scored: Blum, K. 3/1; Britton 1/1; Elsert 1/0; Verburg 2/0. Pitches/strikes: Stallings, M 58/30; Blum, K. 47/28; Hendrix, N. 26/19; Fehmel 79/54; Britton 13/7; Paul 10/4; Elsert 23/18; Verburg 3/2.

Umpires - HP: Jake Uhlenhopp 1B: Brad Hurgenford 2B: Craig Compton 3B: Kenneth Durham Start: 2:00pm Time: 2:46 Attendance: 2149 Weather: 73 Degrees, Sunny

2017 Oregon State Baseball Duke vs #7 Oregon State Feb 19, 2017 at Surprise, Ariz. (Surprise Stadium)

Oregon State 11 (3-0)

Player Madrigal, Nick 2b Kwan, Steven rf Anderson, Jack ph Donahue, Christian If

Rutschman, Adley c

Harrison, KJ 1b Larnach, Trevor dh Malone, Tyler ph

Cary, Elliott cf

Tweedt, Sam p Gambrell, Grant p

Oregon State

Tweedt, Sam Gambrell, Grant

Totals

Atwood, Andy 3b

Mendazona, George 3b Taylor, Zak ph Gretler, Michael 3b Grenier, Cadyn ss

2017 Oregon State Baseball Indiana vs #7 Oregon State Feb 20, 2017 at Surprise, Ariz. (Surprise Stadium)

Indiana 1 (2-2)													Ore	gor	State	e 4 (4-	0)									
Player	a	b	r	h	rbi	bb	so	ро	a	lob	a	vg	Playe	r			ab	r	h	rbi	bb	so	ро	al	ob	avg
Eustace, Laren cf		3	0	0	0	1	1	1	0	0	.3	08	Madr	gal,	Nick ss		4	1	2	0	0	0	2	2	1	.400
Lloyd, Matt 3b		2	0	1	0	1	1	0	0	0	.2	31	Dona	hue,	Christia	n lf	4	1	1	1	0	1	2	0	1	.333
Gorski, Matt ph		1	0	1	0	0	0	0	0	0	.5	00	Rutso	hma	n, Adley	с	4	0	0	1	0	0	9	1	0	.077
Stratten, Colby 3b		0	0	0	0	0	0	0	0	0	.5	00	Harri	son,	KJ 1b		4	0	1	0	0	0	7	0	1	.286
Sowers,Logan rf		4	0	0	0	0	2	1	0	1	.1	33	Larna	ch, 1	Frevor d	h	3	2	2	1	1	0	0	0	0	.400
Dedelow,Craig If		4	1	1	1	0	2	9	0	2	.1	88	Cary	Ellic	tt cf		4	0	0	0	0	2	2	0	1	.231
Fineman, Ryan c		4	0	0	0	0	2	2	1	3	.4	17	Ande	rson,	Jack rf		3	0	0	0	0	0	2	0	0	.250
Matheny, Jake dh		4	0	0	0	0	1	0	0	0	.2	73	Gre	tler,	Michael	3b	1	0	1	1	0	0	0	1	0	.250
Krupa, Alex pr		0	0	0	0	0	0	0	0	0	.3	33	Gren	er, C	adyn 3t)	3	0	1	0	1	0	2	0	2	.250
Cangelosi, Austin 1b		4	0	0	0	0	1	5	5	0	.1	25	Menc	azon	a, Geor	ge 2b	2	0	0	0	0	0	1	0	1	.000
Butler, Tony 2b		4	0	0	0	0	0	0	2	1	.2	14	Kwa	in, S	teven rf		1	0	0	0	0	0	0	0	0	.300
Houston, Jeremy ss		3	0	2	0	0	0	1	2	0	.3	33	Thom	psor	n, Jake p)	0	0	0	0	0	0	0	1	0	-
Hobbie, Brian p		0	0	0	0	0	0	4	1	0		-	Mul	nolla	nd, Jake	р	0	0	0	0	0	0	0	1	0	-
Littleton, Brad p		0	0	0	0	0	0	1	0	0		-	Eng	elbre	kt, Max	р	0	0	0	0	0	0	0	0	0	-
Beauchamp, Cameron p		0	0	0	0	0	0	0	0	0		-	Total	5			33	4	8	4	2	3	27	6	7	
Krueger, Cal p		0	0	0	0	0	0	0	0	0		-														
Totals	3	3	1	5	1	2	10	24	11	7																
Score by Innings	1	2	3		4	5	6		7	8	9	R	н	E												
Indiana	0	0	0		1	0	0		0	0	0	1	5	2												
Oregon State	2	0	0		1	0	0		0	1	х	4	8	1												

E - Fineman(1); Cangelosi(2); Grenier(2). LOB - IND 7; OSU 7. 2B - Madrigal(1). 3B - Houston(1); Donahue(1); Grenier(2). HR - Dedelow(1); Larnach(1). SB - Grenier(1). CS - Harrison(1).

Indiana	ip	h	r	er	bb	50	ab	bf	np	era	Oregon State	ip	h	r	er	bb	50	ab	bf	np	e
Hobbie, Brian	5.0	6	3	3	1	0	21	22	79	-	Thompson, Jake	5.1	3	1	1	2	8	19	21	90	1.
Littleton, Brad	1.2	1	0	0	0	1	6	6	26	-	Mulholland, Jake	2.0	2	0	0	0	1	8	8	21	0.
Beauchamp,Cameron	1.0	1	1	0	1	2	5	6	28	0.00	Engelbrekt, Max	1.2	0	0	0	0	1	6	6	19	0.
Krueger Cal	0.1	0	0	0	0	0	1	1	2	6 75											

Win - Thompson (2-0). Loss - Hobbie (0-1). Save - Engelbrekt (2).
 WP - Beauchamp(1). BK - Engelbrekt(1). Inherited runners/scored: Beauchamp 1/0; Krueger 2/0; Mulholland 1/0; Engelbrekt 2/0. Pitches/strikes: Hobbie 79/51; Littleton 26/15; Beauchamp 28/17; Krueger 2/1; Thompson 90/60; Mulholland 21/17; Engelbrekt 19/12.

Umpires - HP: Craig Compton 1B: Kellen Levy 2B: Steve Mattingly 3B: Jake Uhlenhopp Start: 10:59am Time: 2:40 Attendance: 2216 Weather: 62 Degrees, Sunny

WP - Day, R.(1); Chillari, B.(1). HBP - by Tweedt (Dutra, C.); by Gambrell (Kone, Z.). BK - Kesterson, Z(1). Inherited runners/scored: Chillari, B. 2/1; Lewallyn, K. 2/2. Pitches/strikes: Day, R. 80/52; Chillari, B. 10/7; Mervis, M. 25/12; Lewallyn, K. 4/4; Kesterson, Z 24/15; Tweedt 81/51; Gambrell 48/30.

Umpires - HP: Kellen Levy 1B: Kenneth Durham 2B: Dominic Geratano 3B: Jake Uhlenhopp Start: 9:30am Time: 2:51 Attendance: 1893 Weather: 61 Degrees, Cloudy

Win - Tweedt (1-0). Loss - Day, R. (0-1). Save - Gambrell (1)

2006 & 2007 NATIONAL CHAMPIONS • 2013, 2014, 2017 PAC-12 CHAMPIONS • 2005, 2006 PAC-10 CHAMPIONS

5 College World Series Appearances: 1952, 2005, 2006, 2007, 2013 | 6 NCAA Super Regional Appearances: 2005, 2006, 2007, 2011 2013, 2017 17 NCAA Regional Appearances: 1952, 1962, 1963, 1983, 1985, 1986, 2005, 2006, 2007, 2009, 2010, 2011, 2012, 2013, 2014, 2015, 2017

 ip
 h
 r
 er
 bs
 so
 ab
 bf
 np
 e

 6.0
 2
 1
 0
 2
 3
 20
 23
 81

 3.0
 3
 1
 0
 2
 1
 10
 14
 48

37 11 14 11

BOX SCORES

2017 Oregon State Baseball
Nebraska vs #7 Oregon State
Feb 23, 2017 at Surprise, Ariz. (Surprise Stadium)

Nebraska 1 (1-2)													Ore	gor	1 Stat	te 10	(5-	0)								
Player		ab	r	h	rbi	bb	50	ро	a	a lo	b		Playe	r				ab	r	h	rbi	bb	so	ро	а	lob
Meyers, Jake cf		5	0	0	0	0	1	1	C)	1		Madri	igal,	Nick se	s/2b		4	3	3	0	1	0	0	3	0
Schreiber, Scott dh		4	0	1	0	0	1	0	C)	0		Dona	hue,	Christi	an 2b/	lf	5	1	1	1	0	1	0	0	0
Klenke, Ben rf		1	0	0	0	0	1	0	C)	0		Atw	ood,	Andy I	f		0	0	0	0	0	0	0	0	0
Miller, Ben 1b		4	0	2	0	0	0	5	3	3	0		Larna	ich, '	Trevor	dh		3	2	1	1	2	1	0	0	0
Roskam, Luke 1b		1	0	1	0	0	0	2	C)	0		Harris	son,	KJ 1b			4	2	3	3	1	0	5	1	1
Alvarado, Luis lf/rf		5	0	1	0	0	0	2	C)	3		Rutso	hma	an, Adle	y c		4	1	2	0	0	1	5	0	0
Wilkening, Jesse c		4	0	0	0	0	1	5	C)	2		Male	one,	Tyler p	h		1	0	0	0	0	0	0	0	0
Raburn, Alex ss		2	0	0	0	1	0	2	2	2	0		Tay	lor, 2	Zak c			0	0	0	0	0	0	1	0	0
Cronenbold, Brison ss		0	0	0	0	1	0	0	C)	0		Cary,	Ellic	ott cf			4	0	1	1	0	0	3	0	1
Waldron, Mike 3b		4	1	1	0	0	1	1	2	2	0		Ande	rson	, Jack r	f		4	0	1	1	0	1	3	0	3
Repinski, Zac rf		1	0	0	0	0	0	0	C)	0		Gre	tler,	Michae	I 3b		1	0	0	0	0	0	1	0	0
Hagge, Mojo rf/lf		2	0	1	0	1	1	2	C)	2		Greni	er, (Cadyn 3	3b/ss		1	1	0	1	2	0	3	3	0
Schleppenbach, Jake 2b		4	0	1	1	0	0	3	5	5	4		Kwan	, Ste	even If/	rf		3	0	0	0	0	1	4	0	4
Waldron, Matt p		0	0	0	0	0	0	1	C)	0		Heim	lich,	Luke p			0	0	0	0	0	0	2	0	0
Curry, Connor p		0	0	0	0	0	0	0	1		0		Brit	ton,	Jordan	р		0	0	0	0	0	0	0	0	0
Frazier, Ethan p		0	0	0	0	0	0	0	C)	0		Total	5				34	10	12	8	6	5	27	7	9
Totals		37	1	8	1	3	6	24	13	3 1	2															
Score by Innings	1	2	3		4	5	6	7	8	9		R	н	E												
Nebraska	0	1	0		0	0	0	0	0	0		1	8	2												
Oregon State	4	2	0		1	2	1	0	0	х	1	10	12	2												

E - Raburn, A.(1); Repinski, Z.(1); Donahue 2(3), DP - NEB 2, LOB - NEB 12; OSU 9, 2B - Alvarado, L.(3); Madrigal(3); Larnach(3); Harrison(2). HBP - Cary; Grenier. SH - Kwan(1). SB - Madrigal(2).

Nebraska	ip h		er	bb	50	ab	bf	np	Oregon State	ip	h	r	er	bb	so	ab	bf
Waldron, Matt	3.1 10	7	7	2	1	19	22	62	Heimlich, Luke	7.0	7	1	1	1	4	30	31
Curry, Connor	1.2 2	3	2	2	1	6	10	33	Britton, Jordan	2.0	1	0	0	2	2	7	9
Frazier, Ethan	2.0 0	C	0	2	3	6	8	36									
Alvarado, Luis	1.0 0	C	0	0	0	3	3	10									

Win - Heimlich (1-0). Loss - Waldron, Ma. (0-2). Save - None.

War Waldron, Ma.(1); Frazier, E.(1). HBP - by Waldron, Ma. (Genier); by Curry, C. (Cary). Inherited runners/scored: Curry, C. 2/0; Frazier, E. 2/1. Pitches/strikes: Waldron, Ma. 62/37; Curry, C. 33/14; Frazier, E. 36/21; Alvarado, L. 10/5; Heimlich 91/65; Britton 44/26.

Umpires - HP: Mike Conlin 1B: Adam Dowdy 2B: Billy Van Raaphorst 3B: Mark Buchanan Start: 12:00pm Time: 2:36 Attendance: 2862 Weather: 60 Degrees, Sunny Curry, C. faced 2 batters in the 6th.

2017 Oregon State Baseball Nebraska vs #7 Oregon State Feb 25, 2017 at Surprise, Ariz. (Surprise Stadium)

Oregon State 5 (6-1)

Nebraska	2	(1-4)
----------	---	-------

Player	ab		r	h	rbi	bb	50	ро	a	lob		avg	1	Playe	r				ab	r	h	rbi	bb	50	ро	al	ob	avg
Meyers, Jake p	3		0	0	0	1	2	0	0	0		.190	1	Madri	gal,	Nick	2b		3	1	1	1	0	0	1	0	0	.423
Hagge, Mojo If	5		0	1	0	0	1	3	0	3		.385	[Dona	hue,	Chr	istian	lf	3	0	0	1	0	1	5	0	1	.269
Miller, Ben 1b	5		0	0	0	0	1	5	2	2		.136	L	arna	ch, '	Trev	or dh		4	0	1	0	0	2	0	0	2	.333
Schreiber, Scott rf	4		1	2	0	0	1	1	0	0		.250		Atw	ood,	And	y pr		0	1	0	0	0	0	0	0	0	.250
Alvarado, Luis cf	4		1	1	0	0	1	6	0	0		.318	ł	larri	son,	KJ 1	b		4	1	2	2	0	0	7	1	0	.346
Altavilla, Angelo 3b	4		0	2	1	0	2	1	1	0		.600	F	Rutso	hma	n, A	dley d	2	4	0	1	0	0	1	10	0	0	.167
Wilkening, Jesse c	4		0	2	0	0	1	6	0	0		.182	- 1	Ande	rson,	Jac	k rf		3	1	1	0	0	0	1	0	0	.273
Schleppenbach, Jake 2b	3		0	0	0	1	0	1	2	4		.111		Car	, Ell	iott	cf		1	0	0	0	0	1	0	0	0	.227
Cronenbold, Brison ss	4		0	1	1	0	1	1	2	1		.250	(Greth	er, M	licha	el 3b		4	1	2	1	0	0	0	2	1	.312
McSteen, Jake p	0		0	0	0	0	0	0	1	0		-	0	Greni	er, C	ady	n ss		4	0	1	0	0	0	0	5	2	.211
Palkert, Robbie p	0		0	0	0	0	0	0	0	0		-	ł	Kwan	, Ste	even	cf		2	0	1	0	1	0	2	0	0	.267
Totals	36		2	9	2	2	10	24	8	10			1	Гwee	dt, S	iam	р		0	0	0	0	0	0	1	0	0	-
														Muli	nolla	nd, .	Jake p	с	0	0	0	0	0	0	0	0	0	-
														Eng	elbre	kt,	Мах р)	0	0	0	0	0	0	0	0	0	
													1	Fotal	5				32	5	10	5	1	5	27	8	6	
Score by Innings	1	2	3		4	5	6		7	8	9		R	н	Е													
Nebraska	0	0	0		0	0	2		0	0	0		2	9	1													
Oregon State	2	2	0		0	0	0		0	1	х		5	10	0													

E - Schreiber, S(1). LOB - NEB 10; OSU 6. 2B - Hagge, M.(2); Wilkening, J(1); Cronenbold,B(1). HR -Harrison(1). HBP - Meyers, J.; Madrigal. SF - Donahue(1). SB - Meyers, J.(2); Madrigal(4); Kwan(1). CS -Grenier(1).

Nebraska	ip	h	r	er	bb	50	ab	bf	np	era	Oregon State	ip	h	r	er	bb	50	ab	bf	np	e
Meyers, Jake	3.1	6	4	4	1	2	15	18	63	10.80	Tweedt, Sam	5.0	7	2	2	0	4	22	23	72	1.6
McSteen, Jake	3.2	2	1	1	0	2	12	12	46	1.42	Mulholland, Jake	3.0	2	0	0	2	3	11	13	53	0.0
Palkert, Robbie	1.0	2	0	0	0	1	5	5	14	0.00	Engelbrekt, Max	1.0	0	0	0	0	3	3	3	12	0.0

Win - Tweedt (2-0), Loss - Meyers, J. (0-1), Save - Engelbrekt (3),

Will - Iweeu (2-0). Loss - Iwejes, J. (0-1). Save - Englancek (3). HBP - by Meyers, J. (Madrigal); by Tweedt (Meyers, J.). Inherited runners/scored: McSteen, J. 1/0; Palkert, R. 1/1; Mulholland 22. Pitches/strikes: Meyers, J. 63/42; McSteen, J. 46/28; Palkert, R. 14/9; Tweedt 72/48; Mulholland 53/28; Engelbrekt 12/9.

Umpires - HP: Mark Buchanan 1B: Mike Conlin 2B: Brent Cunningham 3B: Ramon Armendariz Start: 4:30pm Time: 2:38 Attendance: 2841 Weather: 65 Degrees, Sunny

2017 Oregon State Baseball
Ohio State vs #7 Oregon State
Feb 24, 2017 at Surprise, Ariz. (Surprise Stadium)

Player		ab	r	h	rbi	bb	50	ро	a		ob		Playe	r			ab	r	h	rbi	bb	50	ро	а	lo
Gantt, Tre' cf		4	1	2	0	0	1	5	0		0		Madr	qal,	Nick ss		4	0	1	0	0	0	4	4	
Washington, Jalen ss		3	0	0	0	0	1	0	5		0		Dona	hue,	Christia	in lf/2b	3	0	1	0	1	2	3	1	
McGowan, Noah 2b		4	1	2	0	0	1	3	5		2		Larna	ch, '	Trevor r	f	4	0	1	0	0	1	1	0	
Cowles, Tyler If		3	0	2	2	1	1	0	0		0		Harri	son,	KJ 1b		4	0	0	0	0	1	10	2	
Coolen, Bo 1b		5	0	0	0	0	1	13	1		5		Rutso	hma	n, Adley	/ dh	3	0	0	0	1	1	0	0	
Ratcliff, Zach dh		4	1	2	0	0	0	0	0		0		Gren	er, (Cadyn 3	b	2	0	0	0	1	0	0	0	
Cherry, Brady 3b		4	1	2	2	0	1	0	1		1		Тау	or, 2	Zak ph		1	0	0	0	0	0	0	0	
Murray, Shea rf		4	1	1	0	0	0	2	0		0		Cary,	Ellic	ott cf		4	1	1	0	0	0	3	0	
Barnwell, Jacob c		3	1	2	0	0	0	3	2		0		Gretl	er, №	1ichael c		3	0	1	1	0	0	5	3	
Pavlopoulos, Yianni p		0	0	0	0	0	0	1	0		0		Arms	tron	g, Andy	2b	1	0	0	0	0	0	0	0	
Kinker, Seth p		0	0	0	0	0	0	0	0		0		Men	iazoi	na,Georg	eph/2b	1	0	0	0	0	0	0	0	
Totals		34	6	13	4	1	6	27	14		8		And	erso	n, Jack	ph/lf	0	0	0	0	1	0	0	0	
													Fehm	el, E	Bryce p		0	0	0	0	0	0	0	3	
													Pau	, То	mmy p		0	0	0	0	0	0	1	1	
													Eise	rt, E	randon	р	0	0	0	0	0	0	0	0	
													Total	5			30	1	5	1	4	5	27	14	
Score by Innings	1	2	3		4	5	6	7	8	9		R	н	Е											
Ohio State	1	0	0		0	2	0	1	0	2		6	13	0											
Oregon State	0	0	0		0	0	D	1	0	0		1	5	3											

Ohio State	ip	h	r	er	bb	so	ab	bf	np	Oregon State	ip	h	r	er	bb	50	ab	bf	
Pavlopoulos, Yianni	6.0	3	0	0	3	4	20	23	85	Fehmel, Bryce	5.0	7	3	3	1	4	20	22	
inker, Seth	3.0	2	1	1	1	1	10	11	42	Paul, Tommy	1.2	2	1	1	0	2	5	8	
										Eisert, Brandon	2.1	4	2	1	0	0	9	11	

Win - Pavlopoulos (1-0). Loss - Fehmel (1-1). Save - None.

WP - Fehmel(1). HBP - by Paul (Washington); by Paul (McGowan); by Eisert (Washington). PB - Barnwell 2(2). Inherited runners/scored: Paul 1/0; Eisert 3/1. Pitches/strikes: Pavlopoulos 85/51; Kinker 42/27; Fehmel 90/60; Paul 27/16: Fisert 35/22.

Umpires - HP: Ramon Armendariz 1B: Mik Hendrickson 2B: Timothy Vesey 3B: Brent Cunningham Start: 1:00pm Time: 2:39 Attendance: 2071 Weather: 60 Degrees, Sunny Fehmel faced 1 batter in the 6th.

2017 Oregon State Baseball Ohio State vs #7 Oregon State Feb 26, 2017 at Surprise, Ariz. (Surprise Stadium)

Ohio State 1 (3-5))											Ore	gon	State	e 5 (7	-1)									
Player	ab	r	h	rbi	bb	50	ро	а	lob	av	2	Playe	r			ab	r	h	rbi	bb	so	ро	al	ob	avg
Gantt, Tre' cf	4	1	1	1	0	1	5	0	1	.28)	Madr	gal, I	Nick ss		4	0	0	0	0	0	2	3	2	.367
Washington, Jalen ss	4	0	0	0	0	1	0	1	1	.29	2	Dona	hue,	Christia	n lf	3	0	0	1	1	1	1	0	2	.241
McGowan, Noah 2b	3	0	0	0	1	1	2	5	0	.24)	Larna	ch, T	'revor d	h	3	0	0	0	0	0	0	0	1	.292
Ratcliff, Zach dh	4	0	0	0	0	0	0	0	0	.34	5	Harri	ion, I	KJ 1b		4	1	1	0	0	0	10	1	0	.333
Coolen, Bo 1b	3	0	0	0	1	0	9	1	0	.05	3	Ande	son,	Jack rf		4	1	1	0	0	0	3	0	0	.267
Cherry, Brady 3b	2	0	0	0	2	1	0	0	1	.31	3	Rutso	hmai	n, Adley	с	2	1	1	1	1	0	7	0	0	.192
Canzone, Dominic rf	3	0	0	0	0	0	2	0	1	.15)	Gretl	er, M	ichael 3	b	4	1	2	1	0	0	0	3	4	.350
Cowles, Tyler ph	1	0	0	0	0	0	0	0	2	.20)	Greni	er, C	adyn 21)	3	1	0	1	1	1	0	4	0	.182
Murray, Shea If	3	0	0	0	0	2	3	0	0	.17	5	Cary,	Ellio	tt cf		1	0	0	0	1	1	2	0	0	.217
Barnwell, Jacob c	2	0	1	0	1	1	3	1	0	.26	7	Atw	ood,	Andy cf		2	0	2	1	0	0	1	0	0	.500
Post, Jake p	0	0	0	0	0	0	0	0	0		-	Thom	pson	, Jake p)	0	0	0	0	0	0	1	0	0	-
Calvert, Reece p	0	0	0	0	0	0	0	0	0		-	Eng	elbre	kt, Max	р	0	0	0	0	0	0	0	0	0	
Jourdan, Dustin p	0	0	0	0	0	0	0	0	0		-	Total	5			30	5	7	5	4	3	27	11	9	
Magno, Andrew p	0	0	0	0	0	0	0	0	0		-														
Totals	29	1	2	1	5	7	24	8	6																
Score by Innings	1	2	3	4	5	6		7	8	9	R	н	E												
Ohio State	0	0	0	0	0	0		0	1	0	1	2	1												
Oregon State	0	0	0	3	0	1		0	1	Х	5	7	1												

Dhio State	0	0	0	0	0	0	0	1	0	1	2	1	
Dregon State	0	0	0	3	0	1	0	1	х	5	7	1	

E - Washington(5); Gretler(1). DP - OSU 1. LOB - OHST 6; OSU 9. 2B - Gretler(2); Atwood(1). HR - Gantt(1). HBP - Larnach; Rutschman. SH - Madrigal(2). SF - Donahue(2). SB - Grenler(2).

Ohio State	ip	h	r	er	bb	50	ab	bf	np	era	Oregon State	ip	h	r	er	bb	50	ab	bf	np	е
Post, Jake	4.0	4	3	3	3	2	17	21	72	4.50	Thompson, Jake	8.0	2	1	1	3	7	26	29	97	1.
Calvert, Reece	3.0	1	1	1	1	0	8	12	35	5.40	Engelbrekt, Max	1.0	0	0	0	2	0	3	5	20	0.1
Jourdan, Dustin	0.2	2	1	1	0	0	4	4	17	6.75											
Magno, Andrew	0.1	0	0	0	0	1	1	1	5	0.00											

Win - Thompson (3-0). Loss - Post (0-1). Save - None. WP - Post(1). HBP - by Post (Lamach); by Calvert (Rutschman). PB - Barnwell(3). Inherited runners/scored: Calvert 2/0; Magno 1/0. Pitches/strikes: Post 72/40; Calvert 35/21; Jourdan 17/12; Magno 5/3; Thompson 97/59; Engelbrekt 20/9.

Umpires Start: 8:58am Time: 2:25 Attendance: 1731 Weather: 58 Degrees, Mostly Sunny

BOX SCORES

2017 Oregon State Baseball UC Davis at #7 Oregon State (Game 1) Mar 04, 2017 at Corvallis, Ore. (Goss Stadium)

UC Davis 0 (3-4)												Ore	gon	Stat	e 4 (8-	1)								
Player		ab	r	h	rbi	bb	so	ро	a	lo	b	Playe	r			ab	r	h	rbi	bb	50	ро	a	lob
Aguiar, Alex cf		4	0	0	0	0	2	4	0		1	Madr	gal,	Nick se	5	3	1	2	1	1	0	1	7	0
Thomas, Jacob ss		4	0	0	0	0	2	2	2		0	Kwar	, Ste	even If		2	0	0	0	0	0	0	0	1
Anderson, Ryan If		3	0	2	0	0	0	2	0		0	Harri	son,	KJ 1b		4	0	2	0	0	1	9	0	0
Cardinalli, Mark dh		3	0	0	0	0	1	0	0		0	Rutso	hma	in, Adle	еу с	3	0	0	1	0	0	12	2	1
Olson, Cameron 1b		2	0	0	0	0	2	9	1		0	Larna	ich, '	Trevor	rf	3	1	1	0	1	0	0	0	0
Salazar, Guillermo ph		1	0	0	0	0	0	0	0		1	And	erso	n, Jack	rf	0	0	0	0	0	0	0	0	0
Novak, Mason 1b		0	0	0	0	0	0	1	0		0	Atwo	od, A	Andy cf		3	1	1	1	0	0	2	0	2
Diaz, Ignacio c		3	0	0	0	0	1	2	1		0	Taylo	r, Za	ak dh		3	0	0	0	0	1	0	0	0
Hooper, Ryan rf		2	0	0	0	0	1	4	0		0	Gretl	er, M	lichael	3b	3	1	1	0	0	0	0	2	0
Lara, Alejandro 3b		2	0	0	0	0	2	0	1		0	Gren	er, C	Cadyn 2	2b	3	0	1	1	0	0	3	1	0
Ouellette, Steve ph/2b		1	0	0	0	0	0	0	1		0	Heim	lich,	Luke p		0	0	0	0	0	0	0	0	0
Pluschkell, Brad 2b/3b		3	0	1	0	0	1	0	3		0	Mul	nolla	nd, Jak	(e p	0	0	0	0	0	0	0	0	0
Garcia, Robert p		0	0	0	0	0	0	0	2		0	Total	5			27	4	8	4	2	2	27	12	4
Loar, Connor p		0	0	0	0	0	0	0	0		0													
Totals		28	0	3	0	0	12	24	11		2													
Score by Innings	1	2	3		4	5	6	7	8	9	R	н	Е											
UC Davis	0	0	0		0	0	0	0	0	0	0	3	0											
Oregon State	0	2	0		0	0	1	1	0	х	4	8	0											

DP - UCD 1. LOB - UCD 2; OSU 4. 28 - Madrigal(3); Larnach(3); Atwood(1). HBP - Hooper. SH - Kwan 2(3). SF - Rutschman(1). CS - Anderson(1); Grenier(2).

	n	r	er	bb	50	ab	bf	np	Oregon State	ip	h	r	er	bb	50	ab	bf	
7.0	7	4	4	2	2	24	29	109	Heimlich, Luke	8.0	3	0	0	0	10	25	26	
1.0	1	0	0	0	0	3	3	16	Mulholland, Jake	1.0	0	0	0	0	2	3	3	
									7.0 7 4 4 2 2 24 29 109 1.0 1 0 0 0 3 3 16	7.0 7 4 4 2 2 24 29 109 Heimlich, Luke	7.0 7 4 4 2 2 24 29 109 Heimlich, Luke 8.0	7.0 7 4 4 2 2 24 29 109 Heimlich, Luke 8.0 3	7.0 7 4 4 2 2 24 29 109 Heimlich, Luke 8.0 3 0	7.0 7 4 4 2 2 24 29 109 Heimlich, Luke 8.0 3 0 0	7.0 7 4 4 2 2 24 29 109 Heimlich, Luke 8.0 3 0 0 0	7.0 7 4 4 2 2 24 29 109 Heimlich, Luke 8.0 3 0 0 0 10	7.0 7 4 4 2 2 24 29 109 Heimlich, Luke 8.0 3 0 0 10 25	7.0 7 4 4 2 2 24 29 109 Heimlich, Luke 8.0 3 0 0 0 10 25 26

Win - Heimlich (2-0). Loss - Garcia (0-1). Save - None. WP - Garcia(1). HBP - by Heimlich (Hooper). Inherited runners/scored: None. Pitches/strikes: Garcia 109/64; Loar 16/10; Heimlich 98/68; Mulholland 12/9.

Umpires - HP: Greg Charles 1B: Dan Payne 2B: Jason Kaminsky 3B: Stephen Fritzoni Start: 11:30 am Time: 2:09 Attendance: 2622 Weather: 46 Degrees, Mostly Cloudy

2017 Oregon State Baseball UC Davis at #7 Oregon State (Game 2) Mar 04, 2017 at Corvallis, Ore. (Goss Stadium)

UC Davis 2 (3-5)										Oregon State 14 (9	-1)								
Player	ab	r	h	rbi	bb	so	ро	а	lob	Player	ab	r	h	rbi	bb	so	ро	а	lob
Aguiar, Alex cf	3	0	0	0	0	2	2	0	0	Madrigal, Nick ss	3	2	1	2	2	0	0	1	0
Thomas, Jacob ss	3	1	0	0	1	1	1	3	2	Armstrong, Andy ph/ss	1	0	1	2	0	0	0	0	0
Olson, Cameron 1b	3	0	0	0	0	1	5	1	1	Kwan, Steven cf	5	1	2	0	1	2	4	0	4
Novak, Mason 1b	0	0	0	0	0	0	0	0	0	Harrison, KJ c	5	1	1	0	0	0	7	2	2
Roberts, Houston ph	1	0	0	0	0	0	0	0	0	Taylor, Zak c	0	0	0	0	0	0	1	0	0
Anderson, Ryan If	4	1	2	2	0	0	2	0	0	Larnach, Trevor dh	3	1	0	1	1	2	0	0	0
Cardinalli, Mark dh	4	0	1	0	0	1	0	0	0	Atwood, Andy ph/rf	1	0	0	0	0	0	0	0	0
Salazar, Guillermo rf	4	0	0	0	0	2	4	0	1	Rutschman, Adley 1b	5	2	3	1	0	0	10	0	0
Diaz, Ignacio c	2	0	0	0	0	1	4	0	0	Anderson, Jack rf	4	0	2	1	0	1	3	0	0
Ontiveros, Elijah c	1	0	1	0	0	0	3	0	0	Malone, Tyler ph/dh	0	1	0	0	1	0	0	0	0
Ouellette, Steve 2b	3	0	0	0	0	0	2	1	0	Gretler, Michael 3b	4	2	2	2	1	1	0	1	1
Pluschkell, Brad 3b	2	0	1	0	1	1	0	0	0	Donahue, Christian If	4	2	2	2	1	1	1	0	2
Razo, Orlando p	0	0	0	0	0	0	1	0	0	Grenier, Cadyn 2b	3	1	1	2	1	0	1	3	0
Hannah, Blake p	0	0	0	0	0	0	0	0	0	Mendazona, George ph/2b	0	1	0	0	1	0	0	0	0
Barraza, Daniel p	0	0	0	0	0	0	0	0	0	Tweedt, Sam p	0	0	0	0	0	0	0	0	0
Lara, Andres p	0	0	0	0	0	0	0	0	0	Eisert, Brandon p	0	0	0	0	0	0	0	0	0
Totals	30	2	5	2	2	9	24	5	4	Verburg, Mitchell p	0	0	0	0	0	0	0	0	0
										Totals	38	14	15	13	9	7	27	7	9
Score by Innings	1 2	3		4	56		7	8	9	<u>R H E</u>									
110 P 1				-			-	-	-										

0 0 0 2 0 0 0 0 0 0 0 **2 5 3** 8 0 0 1 0 0 1 4 X **14 15 0** UC Davis Oregon State

E - Anderson(3): Ontiveros(1): Hannah(1), DP - UCD 1, LOB - UCD 4; OSU 9, 2B - Rutschman 2(2), 3B - Grenier(3), HR - Anderson(3); Madrigal(2). SH - Aguiar(1). SB - Anderson(1). CS - Anderson(2).

UC Davis	ip	h	r	er	bb	50	ab	bf	np	Oregon State	ip	h	r	er	bb	so	ab	bf	
Razo, Orlando	4.0	9	9	9	5	4	21	26	98	Tweedt, Sam	5.2	3	2	2	1	5	18	20	_
Hannah, Blake	1.0	1	0	0	1	0	3	4	14	Eisert, Brandon	2.1	1	0	0	1	3	8	9	
Barraza, Daniel	2.2	4	5	1	3	2	12	15	60	Verburg, Mitchel	I 1.0	1	0	0	0	1	4	4	
Lara, Andres	0.1	1	0	0	0	1	2	2	14										

Win - Tweedt (3-0). Loss - Razo (2-1). Save - None.

WP - Lara, An.; Eisert(1). BK - Barraza. Inherited runners/scored: Lara, An. 2/2; Eisert 1/0. Pitches/strikes: Razo 98/56; Hannah 14/6; Barraza 60/28; Lara, An. 14/9; Tweedt 83/49; Eisert 35/24; Verburg 12/7.

Umpires - HP: Dan Payne 1B: Jason Kaminsky 2B: Stephen Fritzoni 3B: Greg Charles Start: 2:25 pm Time: 2:50 Attendance: 2578 Weather: 46 Degrees, Mostly Cloudy

2017 Oregon State Baseball UC Davis at #7 Oregon State Mar 05, 2017 at Corvallis, Ore. (Goss Stadium)

UC Davis 1 (3-6)													Ore	gon State 4 (10-1)								
Player		ab	r	h	rbi	bb	50	ро	a		ob		Playe	er	ab	r	h	rbi	bb	so	ро	a	lob
Aguiar, Alex If		3	1	1	0	1	1	2	0		0		Madr	igal, Nick ss	4	0	1	0	0	0	1	4	1
Thomas, Jacob ss		3	0	0	0	0	0	0	5		0		Dona	ahue, Christian If	3	0	0	0	0	1	2	0	0
Olson, Cameron 1b		3	0	2	1	0	0	11	0		0		Atw	ood, Andy ph/cf	1	0	1	0	0	0	0	0	0
Salazar, Guillermo ph		1	0	0	0	0	0	0	0		0		Harri	ison, KJ 1b	2	1	0	0	2	1	9	0	0
Anderson, Ryan 3b		4	0	2	0	0	1	0	0		1		Larna	ach, Trevor dh	2	1	0	0	2	1	0	0	0
Cardinalli, Mark dh		4	0	0	0	0	1	0	0		1		Rutso	chman, Adley c	4	0	0	0	0	1	5	1	2
Diaz, Ignacio c		3	0	0	0	0	0	5	0		1		Ande	erson, Jack rf	3	1	0	0	1	0	0	0	3
Hooper, Ryan rf		3	0	1	0	0	1	1	0		0		Gretl	ler, Michael 3b	3	1	1	1	0	0	2	3	0
Pluschkell, Brad 2b		3	0	0	0	0	2	1	0		1		Gren	ier, Cadyn 2b	4	0	2	3	0	0	4	2	0
Kelly, Garret cf		3	0	0	0	0	0	4	0		0		Kwar	n, Steven cf/lf	4	0	0	0	0	1	4	1	2
Mullins, Justin p		0	0	0	0	0	0	0	2		0		Thom	npson, Jake p	0	0	0	0	0	0	0	1	0
Brown, Chris p		0	0	0	0	0	0	0	0		0		Mul	Iholland, Jake p	0	0	0	0	0	0	0	1	0
Peters, Blake p		0	0	0	0	0	0	0	2		0		Total	ls	30	4	5	4	5	5	27	13	8
Totals		30	1	6	1	1	6	24	9		4												
Score by Innings	1	2	3		4	5	6	7	8	9		R	н	E									
UC Davis	1	0	0		0	0 0	D	0	0	0		1	6	0									
Oregon State	0	0	0		0	0 4	4	0	0	Х		4	5	0									

DP - OSU 1. LOB - UCD 4; OSU 8. 2B - Olson(1). 3B - Grenier(4). HBP - Gretler. SH - Thomas(3). SB - Hooper(1); Harrison(1).

UC Davis	ip	h	r	er	bb	50	ab	bf	np	Oregon State ip	1	h	r	er	bb	50	ab	bf	np
Mullins, Justin	5.2	1	3	3	5	4	19	24	97	Thompson, Jake 5.0		5	1	1	1	4	18	19	78
Brown, Chris	0.1	3	1	1	0	0	4	5	13	Mulholland, Jake 4.0		1	0	0	0	2	12	13	39
Peters, Blake	2.0	1	0	0	0	1	7	7	22										

Win - Mulholland (1-0). Loss - Mullins (0-1). Save - None. WP - Mullins(1). HBP - by Brown (Gretler). Inherited runners/scored: Brown 3/3; Peters 2/0; Mulholland 1/0. Pitches/strikes: Mullins 97/48; Brown 13/9; Peters 22/14; Thompson 78/50; Mulholland 39/30.

Umpires - HP: Jason Kaminsky 1B: Stephen Fritzoni 2B: Greg Charles 3B: Dan Pavne

Start: 1:05pm Time: 2:34 Attendance: 2535 Weather: 44 Degrees, Mostly Cloudy Thompson faced 1 batter in the 6th. Brown faced 2 batters in the 7th.

2017 Oregon State Baseball Ball State at #4 Oregon State Mar 09, 2017 at Corvallis, Ore. (Goss Stadium)

Ball State 0 (8-5)												o)re	jor	1 Stat	te 2 (11-	1)								
Player	a	6	r	h	rbi	bb	so	ро	a	lo	b	P	laye	r				ab	r	h	rbi	bb	50	ро	a	lob
BAISA, Roman If		1	0	0	0	0	1	1	0		0	M	adri	gal,	Nick s	s		4	0	2	1	0	1	0	5	0
FREED, Seth 2b		1	0	0	0	0	0	3	4		0	K	wan	, Ste	even If			4	0	2	0	0	1	1	0	0
MALONEY, Alex 3b		3	0	0	0	0	1	1	2		0	н	arris	ion,	KJ 1b			3	0	1	0	1	1	11	1	0
KENNEDY, Sean 1b		3	0	0	0	0	1	8	1		0	R	utsc	hma	in, Adl	ey c		3	0	0	0	1	1	6	0	1
THEISEN, Trent c	- 1	2	0	1	0	1	0	6	1		0	G	retle	er, №	1ichael	3b		4	0	1	0	0	0	0	1	3
BROCKHOUSE, Colin pr/c	- 1)	0	0	0	0	0	1	0		0	Ta	aylo	r, Za	ak dh			2	0	0	0	0	1	0	0	0
EPPERS, Matt cf		3	0	0	0	0	0	1	0		0	[Dona	hue,	, Christi	an ph/d	h	0	0	0	0	1	0	0	0	0
RIEDEL, Jeff rf	1	3	0	0	0	0	0	2	1		1	La	arna	ch, ˈ	Trevor	rf		2	0	1	0	2	0	2	0	0
GUNN, Joe dh		3	0	0	0	0	0	0	0		1		And	erso	n, Jack	k rf		0	0	0	0	0	0	0	0	0
KIRKPATRICK, Justin ss		3	0	0	0	0	3	1	3		0	A	two	od, A	Andy c	f		4	1	1	0	0	0	2	0	0
KORSON, Evan p	- 1)	0	0	0	0	0	0	1		0	G	reni	er, (Cadyn	2b		3	1	0	0	1	0	4	2	6
FLOYD, Nick p)	0	0	0	0	0	0	2		0	Fe	ehm	el, E	Bryce p	0		0	0	0	0	0	0	1	2	0
Totals	2	3	0	1	0	1	6	24	15		2	_	Eng	elbre	ekt, Ma	ах р		0	0	0	0	0	0	0	0	0
												Т	otals					29	2	8	1	6	5	27	11	10
Score by Innings 1	. :	2	3		4	56	5	7	8	9		R	н	E												
Ball State 0) ()	0		0	0 0)	0	0	0		0	1	1												
Oregon State 0) :	2	0		0	0 0)	0	0	Х		2	8	0												

E - RIEDEL(1). DP - BALL 2. LOB - BALL 2; OSU 10. 2B - Harrison(3); Larnach(4); Atwood(3). SH - Donahue(2). SB - Madrigal(5); Kwan(2); Donahue(2).

Ball State	ip	h	r	er	bb	so	ab	bf	np
KORSON, Evan	4.0	7	2	2	2	2	18	20	76
FLOYD, Nick	4.0	1	0	0	4	3	11	16	70

Win - Fehmel (2-1). Loss - KORSON (0-1). Save - Engelbrekt (4). WP - KORSON 2(3); FLOYD(2). Inherited runners/scored: FLOYD 2/0. Pitches/strikes: KORSON 76/43; FLOYD 70/37; Fehmel 104/68; Engelbrekt 16/11.

Umpires - HP: Patrick Riley 1B: Kellen Levy 2B: Kevin Walker 3B: Dom Giarratano Start: 5:35pm Time: 2:38 Attendance: 2441 Weather: 58 Degrees, Cloudy KORSON faced 2 batters in the 5th.

17 NCAA Regional Appearances: 1952, 1962, 1963, 1983, 1985, 1986, 2005, 2006, 2007, 2009, 2010, 2011, 2012, 2013, 2014, 2015, 2017

51

BOX SCORES

2017 Oregon State Baseball Ball State at #4 Oregon State (Game 1) Mar 10, 2017 at Corvallis, Ore. (Goss Stadium)

Ball State 0 (8-6)										Oregon State 5 (12	2-1)								
Player	ab	r	h	rbi	bb	so	ро	а	lob	Player	ab	r	h	rbi	bb	50	ро	a	lob
BAISA, Roman If	4	0	0	0	0	2	2	0	2	Madrigal, Nick ss	5	2	2	2	0	0	1	5	3
RIEDEL, Jeff rf	4	0	0	0	0	2	0	0	0	Kwan, Steven cf/lf	4	0	0	0	0	0	1	0	0
MALONEY, Alex 3b	4	0	0	0	0	2	0	0	0	Harrison, KJ 1b	4	0	2	0	1	0	13	1	0
KENNEDY, Sean 1b	4	0	0	0	0	1	12	0	0	Larnach, Trevor dh	2	0	1	1	2	1	0	0	0
EPPERS, Matt cf	4	0	0	0	0	2	5	0	1	Atwood, Andy 2b/cf	4	0	0	0	1	1	0	0	5
THEISEN, Trent dh	3	0	0	0	0	2	0	0	2	Donahue, Christian If	3	1	1	0	0	1	0	0	0
FREED, Seth 2b	3	0	1	0	0	0	0	7	0	Gretler, Michael ph/3b	1	0	0	0	0	0	0	0	3
BOLTON, Erek c	2	0	0	0	0	1	2	2	0	Anderson, Jack rf	2	0	2	0	1	0	0	0	0
MASOTTO, Alex ph	1	0	0	0	0	1	0	0	0	Rutschman, Adley c	4	1	1	0	0	1	11	2	0
HULECKI, Griffin c	0	0	0	0	0	0	0	1	0	Grenier, Cadyn 3b/2b	4	1	2	1	0	0	0	3	1
KIRKPATRICK, Justin ss	2	0	1	0	0	0	3	2	0	Heimlich, Luke p	0	0	0	0	0	0	1	2	0
BUTLER, BJ p	0	0	0	0	0	0	0	3	0	Verburg, Mitchell p	0	0	0	0	0	0	0	0	0
PACHMEYER, Mike p	0	0	0	0	0	0	0	0	0	Totals	33	5	11	4	5	4	27	13	12
Totals	31	0	2	0	0	13	24	15	5										

Score by Innings	1	2	3	4	5	6	7	8	9	R	н	E
Ball State	0	0	0	0	0	0	0	0	0	0	2	0
Oregon State	1	1	0	0	0	0	0	3	Х	5	11	3

E - Madrigal 2(3); Grenier(3). LOB - BALL 5; OSU 12. HR - Madrigal(3). HBP - Larnach. SH - KIRKPATRICK(2); Kwan(4); Anderson(1). SB - Harrison(2).

Ball State	ip	h	r	er	bb	50	ab	bf	np	Oregon State	ip	h	r	er	bb	50	ab	bf
BUTLER, BJ	6.2	9	2	2	3	4	28	32	113	Heimlich, Luke	8.0	2	0	0	0	11	27	28
PACHMEYER, Mike	1.1	2	3	3	2	0	5	9	36	Verburg, Mitchell	1.0	0	0	0	0	2	4	4

Win - Heimlich (3-0). Loss - BUTLER (1-2). Save - None. WP - BUTLER(2); PACHMEYER(1). HBP - by PACHMEYER (Larnach). BK - BUTLER(1). Inherited runners/scored: PACHMEYER 3/0. Pitches/strikes: BUTLER 113/78; PACHMEYER 36/19; Heimlich 108/75; Verburg 18/11.

Umpires - HP: Kellen Levy 1B: Kevin Walker 2B: Dom Giarratano 3B: Patrick Riley Start: 1:35pm Time: 2:12 Attendance: Weather: 58 Degrees, Mostly Sunny

Ball State 4 (8-8)

2017 Oregon State Baseball Ball State at #4 Oregon State (Game 2) Mar 10, 2017 at Corvallis, Ore. (Goss Stadium)

Ball State 1 (8-7)												Ore	gon	State 5	(13-	1)									
Player	ab	r	h	rbi	bb	50	ро	a	lob	av	g	Playe	r			ab	r	h	rbi	ьь	50	ро	a	lob	avg
BAISA, Roman If	4	0	2	0	0	0	2	0	0	.26	7	Madri	gal,	Nick 2b		3	2	2	0	2	0	1	2	0	.404
FREED, Seth 2b	4	0	0	0	0	0	1	1	1	.19	6	Dona	hue,	Christian If	f	5	2	2	1	0	0	3	0	0	.273
MALONEY, Alex 3b	3	0	1	0	0	1	0	2	0	.23	6	Harris	son,	KJ c		4	0	0	0	1	1	7	0	1	.308
THEISEN, Trent dh	4	0	0	0	0	2	0	0	3	.25	0	Larna	ch, 1	Trevor dh		3	0	1	3	0	1	0	0	1	.282
KENNEDY, Sean ss	4	1	3	1	0	0	3	2	0	.29	1	Malor	ie, T	yler 1b		2	0	0	0	1	0	5	0	1	.000
EPPERS, Matt cf	3	0	0	0	1	0	1	0	0	.23	5	Ruts	chm	an, Adley d	2	1	0	0	1	0	0	3	0	0	.196
BACON, Maverick 1b	3	0	0	0	0	3	8	0	0	.10	0	Ande	son,	Jack rf		3	0	1	0	1	1	4	1	0	.333
KIRKPATRICK, Justin ss	1	0	1	0	0	0	0	1	0	.33	3	Gretle	er, M	ichael 3b		3	0	2	0	1	0	0	1	0	.368
HULECKI, Griffin c	3	0	1	0	1	1	6	1	0	.20	0	Kwan	, Ste	even cf		3	1	1	0	1	1	2	0	3	.243
RIEDEL, Jeff rf	4	0	0	0	0	0	2	0	4	.18	6	Greni	er, C	adyn ss		3	0	0	0	0	2	2	4	4	.238
MARQUARDT, Evan p	0	0	0	0	0	0	0	2	0		-	Twee	dt, S	iam p		0	0	0	0	0	0	0	0	0	
BAKER, T.J. p	0	0	0	0	0	0	0	0	0		-	Gan	nbrel	l, Grant p		0	0	0	0	0	0	0	0	0	-
SIMON, Trevor p	0	0	0	0	0	0	1	0	0		-	Mull	nolla	nd, Jake p		0	0	0	0	0	0	0	0	0	-
CURRENT, David p	0	0	0	0	0	0	0	0	0		-	Totals	5			30	5	9	5	7	6	27	8	10	
Totals	33	1	8	1	2	7	24	9	8																
											_		_												
Score by Innings		1 3			5			7	8		R														
Ball State	0 1			0	0	0		0	0	0	1	-	0												
Oregon State	0 0) ()	0	3	0		2	0	х	5	9	1												

E - Tweedt(1). DP - OSU 2. LOB - BALL 8; OSU 10. 2B - HULECKI(1). 3B - Gretler(1). HR - KENNEDY(2). HBP -MALONEY. SH - Grenier(1). SF - Larnach(1). SB - Madrigal(6); Harrison(3); Anderson(2); Kwan(3). CS Anderson(1).

Ball State	ip	h	r	er	bb	50	ab	bf	np	era	Oregon State	ip	h	r	er	bb	so	ab	bf	np	e
MARQUARDT, Evan	5.0	4	3	3	4	3	18	23	91	3.37	Tweedt, Sam	4.1	5	1	1	1	4	17	18	68	2.:
BAKER, T.J.	1.2	4	2	2	1	1	7	9	32	3.37	Gambrell, Grant	1.2	0	0	0	1	1	4	6	25	0.(
SIMON, Trevor	1.0	1	0	0	2	1	4	6	28	0.00	Mulholland, Jake	3.0	3	0	0	0	2	12	12	42	0.(
CURRENT, David	0.1	0	0	0	0	1	1	1	5	1.69											

Win - Gambrell (1-0). Loss - MARQUARDT (2-2). Save - Mulholland (1). HBP - by Gambrell (MALONEY). PB - Harrison(1). Inherited runners/scored: SIMON 1/0; CURRENT 1/0; Gambrell 1/0; Mulholland 1/0. Pitches/strikes: MARQUARDT 91/47; BAKER 32/15; SIMON 28/12; CURRENT 5/4; Tweedt 68/41; Gambrell 25/11: Mulholland 42/29.

Umpires - HP: Kevin Walker 18: Dom Giarratano 28: Patrick Riley 38: Kellen Levy Start: 5:15pm Time: 2:44 Attendance: 2949 Weather: 60 Degrees, Mostly Sunny

2017 Oregon State Baseball Ball State at #4 Oregon State Mar 11, 2017 at Corvallis, Ore. (Goss Stadium)

Oregon State 8 (14-1)	

Player	ab	r	h	rbi	bb	50	ро	а	lob	Player	ab	r	h	rbi	bb	so	ро	а	lob
BAISA, Roman If	3	0	0	1	0	1	3	0	0	Madrigal, Nick ss	4	2	2	0	1	0	1	2	0
EPPERS, Matt cf	4	1	1	0	0	1	1	1	0	Donahue, Christian If	4	2	1	2	1	1	0	0	2
MALONEY, Alex 3b	4	0	1	0	0	0	1	1	0	Harrison, KJ 1b	5	1	1	1	0	2	16	0	1
KENNEDY, Sean 1b/ss	3	0	0	0	1	0	2	2	0	Larnach, Trevor dh	3	1	3	1	2	0	0	0	0
MASOTTO, Alex pr	0	1	0	0	0	0	0	0	0	Gretler, Michael 3b	4	0	2	2	0	0	0	3	1
FREED, Seth 2b	4	1	2	0	0	1	1	3	2	Malone, Tyler ph	1	0	1	0	0	0	0	0	0
RIEDEL, Jeff rf	3	0	0	1	0	2	2	0	1	Armstrong, Andy pr/2b	0	1	0	0	0	0	0	0	0
GUNN, Joe dh	4	0	1	1	0	2	0	0	0	Atwood, Andy cf	2	0	0	0	0	1	0	0	2
HULECKI, Griffin c	2	1	0	0	1	1	8	0	0	Kwan, Steven cf	2	0	0	0	0	0	2	0	1
BOLTON, Erek c	1	0	0	0	0	0	1	0	1	Rutschman, Adley c	4	0	1	1	1	0	4	4	0
KIRKPATRICK, Justin ss	2	0	1	0	0	0	0	2	0	Grenier, Cadyn 2b	3	0	0	0	1	1	2	4	0
BACON, Maverick 1b	0	0	0	0	0	0	4	0	0	Mendazona, George ph/3b	1	0	0	0	0	0	0	0	1
MILAM, Zach ph/1b	1	0	0	0	0	0	1	0	0	Jones, Preston rf	2	0	0	0	0	1	1	0	1
MARNON, Kevin p	0	0	0	0	0	0	0	2	0	Anderson, Jack ph/rf	1	1	0	0	1	1	1	0	3
BAKER, John p	0	0	0	0	0	0	0	0	0	Thompson, Jake p	0	0	0	0	0	0	0	3	0
BURNS, Brendan p	0	0	0	0	0	0	0	0	0	Eisert, Brandon p	0	0	0	0	0	0	0	0	0
Totals	31	4	6	3	2	8	24	11	4	Hickey, Mitch p	0	0	0	0	0	0	0	1	0
										Verburg, Mitchell p	0	0	0	0	0	0	0	0	0
										Totals	36	8	11	7	7	7	27	17	12

1 2 3 4 5 6 7 8 9 R H E 0 0 0 1 0 0 0 3 4 6 3 1 0 1 0 2 2 1 X 8 11 2 Score by Innings Ball State Oregon State

E - MALONEY(5); BACON(2); MARNON(1); Harrison(1); Hickey. DP - OSU 1. LOB - BALL 4; OSU 12. 2B - FREED(5); Donahue(3); Larnach(5). 3B - Gretler(2); Rutschman(1). HR - Harrison(2). SH - BAISA(5); Kwan(5). SF -RIEDEL(1). SB - Madrigal(7); Grenier(3).

Ball State	ip	h	r	er	bb	so	ab	bf	np	Oregon State	ip	h	r	er	bb	50	ab	bf	
MARNON, Kevin	4.0	4	3	2	4	4	18	22	85	Thompson, Jake	7.1	3	1	1	2	8	23	26	
BAKER, John	2.0	2	2	0	2	2	8	11	44	Eisert, Brandon	0.2	0	0	0	0	0	2	2	
BURNS, Brendan	2.0	5	3	3	1	1	10	11	47	Hickey, Mitch	0.1	2	3	1	0	0	4	4	
										Verburg Mitchell	0.2	1	0	0	0	0	2	3	

Win - Thompson (4-0). Loss - MARNON (2-2). Save - None. BK - Thompson(1). PB - BOLTON(2). Inherited runners/scored: BAKER, J. 1/0; Verburg 2/2. Pitches/strikes: MARNON 85/47; BAKER, J. 44/22; BURNS 47/29; Thompson 95/63; Eisert 3/3; Hickey 17/11; Verburg 4/3.

Umpires - HP: Dom Giarratano 1B: Patrick Riley 2B: Kellen Levy 3B: Kevin Walker Start: 1:30pm Time: 2:48 Attendance: 2615 Weather: 5D Seprese, Cloudy MARNON faced 2 batters in the 5th.

2017 Oregon State Baseball #2 Oregon State at Arizona State Mar 16, 2017 at Phoenix, Ariz. (Phoenix Muni Stadium)

Oregon State 2 (15-1,1-0) Arizona State 0 (9-8,0-1)

Player	ab	r	h	rbi	bb	50	ро	а	lob	Player	ab	r	h	rbi	bb	so	ро	а	lo
Madrigal, Nick ss	3	0	1	0	2	0	2	5	0	Canning,Gage rf/lf	4	0	0	0	0	1	3	0	- (
Kwan, Steven cf	3	0	0	0	1	1	3	0	1	Cerbo,Zach c	4	0	0	0	0	2	4	1	- 1
Taylor, Zak ph	1	0	0	0	0	0	0	0	0	Shaps, Andrew cf	4	0	1	0	0	1	2	0	- 1
Cary, Elliott cf	0	0	0	0	0	0	0	0	0	Lin,Lyle 1b	3	0	0	0	1	1	12	1	
Harrison, KJ 1b	4	1	0	0	1	0	7	0	5	Bishop,Hunter dh	3	0	0	0	0	1	0	0	- 1
Larnach, Trevor dh	4	1	2	1	0	0	0	0	0	Aldrete,Carter 2b/3b	2	0	0	0	1	1	0	5	- 1
Atwood, Andy If	4	0	2	1	0	0	1	0	0	Lillard,Ryan If	1	0	0	0	0	1	0	0	- 1
Gretler, Michael 3b	4	0	1	0	0	1	0	0	2	Williams, Tyler ph/lf	2	0	0	0	0	0	3	0	(
Rutschman, Adley c	4	0	0	0	0	0	10	0	2	Willeford, Jackson 3b	1	0	0	0	0	1	0	1	- 2
Anderson, Jack rf	4	0	0	0	0	2	3	0	0	Snow,Andrew ph/2b	2	0	1	0	0	0	0	2	(
Grenier, Cadyn 2b	4	0	2	0	0	1	1	2	0	McCuin,Jeremy ss	3	0	0	0	0	1	2	1	1
Heimlich, Luke p	0	0	0	0	0	0	0	0	0	Lingos,Eli p	0	0	0	0	0	0	0	1	- 1
Engelbrekt, Max p	0	0	0	0	0	0	0	0	0	Hingst,Ryan p	0	0	0	0	0	0	1	0	(
Totals	35	2	8	2	4	5	27	7	10	Higgins,Connor p	0	0	0	0	0	0	0	0	-
										Totals	29	0	2	0	2	10	27	12	

Score by Innings
 1
 2
 3
 4
 5
 6
 7
 8
 9

 2
 0
 0
 0
 0
 0
 0
 0
 0
 0
 0
 0
 0
 0
 0
 0
 0
 0
 0
 0
 0
 0
 0
 0
 0
 0
 0
 0
 0
 0
 0
 0
 0
 0
 0
 0
 0
 0
 0
 0
 0
 0
 0
 0
 0
 0
 0
 0
 0
 0
 0
 0
 0
 0
 0
 0
 0
 0
 0
 0
 0
 0
 0
 0
 0
 0
 0
 0
 0
 0
 0
 0
 0
 0
 0
 0
 0
 0
 0
 0
 0
 0
 0
 0
 0
 0
 0
 0
 0
 0
 0
 0
 0
 0
 0
 0
 0

 R
 H
 E

 2
 8
 0

 0
 2
 0
 Oregon State Arizona State

LOB - OSU 10; ASU 4. 2B - Madrigal(4); Larnach(6). SB - Larnach(1); Atwood(1).

Oregon State	ip	h	r	er	bb	50	ab	bf	ng		Arizona State	ip	h	r	er	bb	50	ab	bf	np
Heimlich, Luke	8.0	2	0	0	2	8	26	28	110)	Lingos,Eli	7.0	6	2	2	3	5	27	30	116
Engelbrekt, Max	1.0	0	0	0	0	2	3	3	14		Hingst,Ryan	1.1	2	0	0	1	0	6	7	21
											Higgins,Connor	0.2	0	0	0	0	0	2	2	

Win - Heimlich (4-0). Loss - Lingos, E (3-1). Save - Engelbrekt (5). WP - Heimlich 2(2). Inherited runners/scored: Higgins, C 2/0. Pitches/strikes: Heimlich 110/73; Engelbrekt 14/11; Lingos, E 116/71; Hingst, R 21/11; Higgins, C 6/4.

Umpires - HP: Joe Burleson 1B: Randy Sutton 2B: Jake Uhlenhopp 3B: Steve Mattingly Start: 6 p.m. Time: 2:36 Attendance: 6010 Weather: 90 degrees, clear

BOX SCORES

2017 Oregon State Baseball #2 Oregon State at Arizona State Mar 17, 2017 at Phoenix, Ariz. (Phoenix Municipal)

Oregon State 10 (1	6-	1,	2-	0 1	Pac	-12	2)						Ariz	ona	Sta	te 1 (9	-9,0-	21	Pad	c-1	2)				
Player	a	ıb	r	h	rbi	bb	50	ро	a	lo	b		Playe	r			ab	r	h	rbi	bb	50	ро	а	lob
Madrigal, Nick 2b		4	4	3	0	2	0	0	3		2		Cann	ing,C	age rf		3	0	0	0	0	0	0	0	0
Donahue, Christian If		5	3	2	2	1	0	3	0		1		Der	son,	Myles	ph/rf	1	0	0	0	0	0	0	0	0
Kwan, Steven If		0	0	0	0	0	0	0	0		0		Snow	,And	rew 2	c	4	0	0	0	0	0	1	2	1
Harrison, KJ 1b		6	1	3	1	0	1	12	0		0		Shap	s,An	drew c	f	4	1	1	0	0	0	2	0	0
Larnach, Trevor dh		2	0	1	3	1	0	0	0		0		Lin,L	yle 1	b		3	0	1	0	0	0	10	1	0
Mendazona, George ph		1	0	0	0	0	1	0	0		0		Will	iams	,Tyler	ph	1	0	0	0	0	1	0	0	0
Atwood, Andy cf		2	0	0	0	0	0	2	0		1		Bisho	p,Hu	nter d	h	2	0	0	0	1	0	0	0	0
Malone, Tyler ph		1	0	0	0	0	1	0	0		0		Aldre	te,Ca	arter s	s	3	0	1	0	0	0	2	4	0
Cary, Elliott cf		3	0	1	0	0	1	2	0		0		Lillar	d,Rya	an If		3	0	0	0	0	1	2	0	2
Gretler, Michael 3b		4	0	2	0	1	1	2	1		2		Cerb	o,Zad	:h c		2	0	0	0	0	0	6	0	0
Anderson, Jack rf		3	0	0	0	1	1	1	0		3		Ferr	i,Sai	n c		1	0	0	0	0	1	3	0	0
Jones, Preston rf		0	0	0	0	0	0	0	0		0		Wille	ford,	Jackso	n 3b	2	0	1	0	0	0	0	2	0
Rutschman, Adley c		5	0	1	0	0	2	2	0		3		Lan	e,Ta	lor ph	/3b	1	0	0	0	0	0	0	0	0
Taylor, Zak c		0	0	0	0	0	0	1	0		0		Van !	Scoy	oc,Spe	ncer p	0	0	0	0	0	0	1	4	0
Grenier, Cadyn ss		5	2	3	1	0	1	2	6		1		Goo	frey,	Jake p)	0	0	0	0	0	0	0	0	0
Fehmel, Bryce p		0	0	0	0	0	0	0	1		0		Rya	n,Jai	nes p		0	0	0	0	0	0	0	0	0
Gambrell, Grant p		0	0	0	0	0	0	0	0		0		Mar	sh,A	ec p		0	0	0	0	0	0	0	0	0
Totals	4	1	10	16	7	6	9	27	11	1	3		Total	s			30	1	4	0	1	3	27	13	3
Score by Innings	1	2	3		4	5	6	7	8	9		R	н	Е											
Oregon State	2	0	1		0	0	4	2	1	0		10	16	0											
Arizona State	0	0	0		0	0	0	1	0	0		1	4	2											

E - Aldrete,C(2); Willeford,J(3). DP - OSU 1; ASU 2. LOB - OSU 13; ASU 3. 2B - Madrigal(5); Donahue 2(5); Willeford,J(2). HR - Grenier(1). HBP - Larnach. SH - Anderson(2). SF - Larnach(2). SB - Harrison 2(5).

Oregon State	ip	h	r	er	bb	50	ab	bf	np	Arizona State	ip	h	r	er	bb	50	ab	bf
Fehmel, Bryce	8.0	4	1	1	1	2	27	28	89	Van Scoyoc, Spencer	4.1	6	3	2	3	0	16	22
Gambrell, Grant	1.0	0	0	0	0	1	3	3	7	Godfrey,Jake	1.1	5	4	3	2	2	10	12
										Ryan, James	1.1	3	2	2	1	4	7	8
										Marsh, Alec	2.0	2	1	1	0	3	8	8

Win - Fehmel (3-1). Loss - Van Scoyoc,S (0-1). Save - None. WP - Fehmel(2); Van Scoyoc,S(2); Godfrey,J 2(5); Marsh,A(3). HBP - by Van Scoyoc,S (Larnach). PB - Rutschman(1). Inherited runners/scored: Godfrey.J 2/0: Rvan.J 3/0. Pitches/strikes: Fehmel 89/58: Gambrell 7/6: Van Scovoc.S 78/43; Godfrey, J 43/25; Ryan, J 39/23; Marsh, A 33/20.

Umpires - HP: Randy Sutton 1B: Jake Uhlenhopp 2B: Steve Mattingly 3B: Joe Burleson Start: 4:05pm Time: 2:43 Attendance: 2704 Weather: 93 Degrees, Sunny

2017 Oregon State Baseball
#2 Oregon State at Arizona State
Mar 18, 2017 at Phoenix, Ariz. (Phoenix Muni Stadium)

Oregon State 4 (17-1,3-0 Pac-12)										Arizona State 0 (9	9-10,0)-3	Pa	ac-	12)				
Player	ab	r	h	rbi	bb	50	ро	a	lob	Player	ab	r	h	rbi	bb	50	ро	а	lob
Madrigal, Nick 2b	5	1	2	0	0	0	0	4	2	Canning,Gage rf	4	0	1	0	0	2	0	0	1
Donahue, Christian If	4	0	1	1	1	2	0	0	2	McCuin,Jeremy ss	0	0	0	0	0	0	0	1	0
Kwan, Steven If	0	0	0	0	0	0	1	0	0	Snow, Andrew 2b	3	0	0	0	0	2	2	2	0
Larnach, Trevor rf	5	0	1	0	0	3	1	0	2	Lane, Taylor pr/2b	1	0	0	0	0	0	2	1	0
Anderson, Jack rf	0	0	0	0	0	0	0	0	0	Shaps, Andrew cf	4	0	0	0	0	2	3	0	1
Harrison, KJ c/1b	4	1	3	0	1	0	12	1	0	Lin,Lyle 1b	4	0	1	0	0	1	8	0	0
Gretler, Michael 3b	5	1	1	0	0	0	0	0	1	Bishop, Hunter dh	3	0	1	0	0	1	0	0	0
Malone, Tyler dh	2	0	0	1	1	0	0	0	3	Williams, Tyler ph	1	0	0	0	0	0	0	0	1
Atwood, Andy ph/dh	2	0	1	0	0	0	0	0	0	Aldrete,Carter ss/3b	3	0	0	0	0	1	1	3	0
Taylor, Zak 1b	3	0	1	0	1	0	4	0	1	Lillard,Ryan If	2	0	0	0	1	0	2	0	0
Jones, Preston pr	0	1	0	0	0	0	0	0	0	Cerbo,Zach c	2	0	0	0	1	2	7	2	2
Rutschman, Adley c	1	0	0	0	0	0	3	1	0	Willeford, Jackson 3b	1	0	0	0	1	0	1	1	0
Cary, Elliott cf	5	0	2	1	0	1	4	0	2	Denson, Myles ph/rf	1	0	0	0	0	1	0	0	0
Grenier, Cadyn ss	4	0	2	1	0	1	2	2	0	Erives,Eder p	0	0	0	0	0	0	0	0	0
Thompson, Jake p	0	0	0	0	0	0	0	1	0	Todd,Reagan p	0	0	0	0	0	0	1	2	0
Mulholland, Jake p	0	0	0	0	0	0	0	0	0	Schneider, Grant p	0	0	0	0	0	0	0	0	0
Totals	40	4	14	4	4	7	27	9	13	Montoya, Chaz p	0	0	0	0	0	0	0	0	0
										Totals	29	0	3	0	3	12	27	12	5

Score by Innings
 1
 2
 3
 4
 5
 6

 0
 0
 1
 1
 0
 0

 0
 0
 0
 0
 0
 0
 R H E 4 14 1 0 3 1
 7
 8
 9

 2
 0
 0

 0
 0
 0
 Oregon State Arizona State

E - Grenier(4); Aldrete,C(3). DP - OSU 1; ASU 1. LOB - OSU 13; ASU 5. 2B - Harrison 2(5); Grenier(1). 3B -Lin,L(1). SB - Madrigal(8); Donahue(3). CS - Donahue(1).

Oregon State	ip	h	r	er	bb	50	ab	bf	np	Arizona State	ip	h	r	er	bb	50	ab	bf	n
Thompson, Jake	7.1	2	0	0	3	10	23	26	96	Erives,Eder	4.2	7	2	2	4	3	21	25	103
Mulholland, Jake	1.2	1	0	0	0	2	6	6	24	Todd, Reagan	1.2	2	1	1	0	1	7	7	23
										Schneider, Grant	0.1	1	1	1	0	0	2	2	14
										Montova, Chaz	2.1	4	0	0	0	3	10	10	3:

Win - Thompson (5-0). Loss - Erives, E (0-1). Save - None. WP - Erives, E 2(3), Inherited runners/scored: Mulholland 1/0: Todd, R 2/0: Schneider, G 1/0: Montova, C 2/2,

Pitches/strikes: Thompson 96/59; Mulholland 24/17; Erives, E 103/60; Todd, R 27/17; Schneider, G 14/9; Montoya, C 31/21.

Umpires - HP: Jake Uhlenhopp 1B: Steve Mattingly 2B: Joe Burleson 3B: Randy Sutton Start: 12:02pm Time: 2:39 Attendance: 2661 Weather: 88 Degrees, Sunny

2017 Oregon State Baseball #9 Arizona at #1 Oregon State Mar 24, 2017 at Corvallis, Ore. (Goss Stadium)

Arizona 3 (16-5,2-2 Pac-12)										Oregon State 4 (1	8-1,4	-0	Pa	ic-3	12)				
Player	ab	r	h	rbi	bb	so	ро	a	lob	Player	ab	r	h	rbi	bb	so	ро	а	lob
Morimoto, Mitchell If	5	0	1	0	0	0	2	0	0	Madrigal, Nick ss	4	0	1	0	1	1	1	2	0
Rivas, Alfonso rf	5	0	0	0	0	2	4	0	1	Donahue, Christian If	4	1	1	0	0	2	3	0	0
Oliva, Jared cf	5	1	2	1	0	1	2	0	0	Kwan, Steven If	1	0	0	0	0	0	0	0	0
Matijevic, JJ 1b	5	1	3	0	0	1	7	1	0	Harrison, KJ dh	4	0	1	1	1	0	0	0	2
Quintana, Nick 3b	3	1	0	0	2	1	0	2	2	Larnach, Trevor rf	3	1	1	1	1	1	1	0	0
Voss, Cory dh	2	0	1	0	2	1	0	0	0	Grenier, Cadyn 2b	2	0	1	1	0	0	1	4	0
Lewis, Kyle ss	4	0	1	1	0	1	4	2	4	Atwood, Andy cf	2	0	0	1	1	0	2	0	0
Salazar, Cesar c	4	0	0	0	0	2	6	0	0	Cary, Elliott cf	0	0	0	0	0	0	0	0	0
Cannon, Cameron 2b	2	0	0	0	1	0	1	2	2	Gretler, Michael 3b	3	0	0	0	1	1	2	0	3
Stevenson, Cal ph	1	0	0	0	0	0	0	0	2	Taylor, Zak 1b	4	0	0	0	0	0	7	0	2
Martinez, Shane 2b	0	0	0	0	0	0	0	0	0	Jones, Preston pr	0	0	0	0	0	0	0	0	0
Cloney, JC p	0	0	0	0	0	0	0	0	0	Rutschman, Adley c	3	2	1	0	1	1	10	1	0
Flynn, Michael p	0	0	0	0	0	0	0	0	0	Heimlich, Luke p	0	0	0	0	0	0	0	0	0
Ming, Cameron p	0	0	0	0	0	0	0	0	0	Gambrell, Grant p	0	0	0	0	0	0	0	0	0
Megill, Tylor p	0	0	0	0	0	0	0	0	0	Eisert, Brandon p	0	0	0	0	0	0	0	0	0
Totals	36	3	8	2	5	9	26	7	11	Tweedt, Sam p	0	0	0	0	0	0	0	0	0
										Mulholland, Jake p	0	0	0	0	0	0	0	0	0
										Totals	30	4	6	4	6	6	27	7	9

Score by Innings 1 2 3 4 5 6 0 1 0 0 0 0 0 1 0 0 0 0 7 8 9 0 2 0 0 2 1 R H E 3 8 1 4 6 2 Oregon State

Note: 2 outs, 2 runners LOB when the game ended.

E - Quintana, N.(10); Heimlich(1); Tweedt(2). LOB - ARIZ 11; OSU 9. 2B - Matijevic(13); Larnach(7). HR - Oliva, J.(4). SH - Grenier(2). SF - Grenier(1); Atwood(1).

Arizona	ip	h	r	er	bb	50	ab	bf	np	Oregon State	ip	h	r	er	bb	so	ab	bf	np
Cloney, JC	7.1	5	3	3	2	5	25	29	108	Heimlich, Luke	6.1	4	1	1	3	8	23	26	105
Flynn, Michael	0.0	0	0	0	1	0	0	1	e	Gambrell, Grant	0.1	0	0	0	1	0	1	2	10
Ming, Cameron	0.1	0	0	0	2	0	0	3	11	Eisert, Brandon	0.2	1	2	1	1	1	3	4	16
Megill, Tylor	1.0	1	1	0	1	1	5	6	20	Tweedt, Sam	0.2	1	0	0	0	0	4	4	14
										Mulholland, Jake	1.0	2	0	0	0	0	5	5	21

Win - Mulholland (2-0). Loss - Megill, T. (0-2). Save - None.

Win - Mulholland (2-0). Loss - Megili, 1. (0-2). Save - none.
WP - Megili, 7.(5); Eisert(2). Inherited runners/scored: Flynn, M. 2/0; Ming, C. 3/2; Megili, T. 3/0; Eisert 1/0;
Tweedt 1/1. Pitches/strikes: Cloney, JC 108/69; Flynn, M. 6/2; Ming, C. 11/3; Megili, T. 20/13; Heimlich 105/61; Gambrell 10/3; Eisert 16/9; Tweedt 14/8; Mulholland 21/14.

Umpires - HP: Billy Speck 1B: Travis Katzenmeier 2B: Jeff Macias 3B: Carl Coles Start: 7:05pm Time: 3:30 Attendance: 2790

Weather: 49 Degrees, Cloudy Flynn, M. faced 1 batter in the 8th

2017 Oregon State Baseball #9 Arizona at #1 Oregon State Mar 25, 2017 at Corvallis, Ore. (Goss Stadium)

Oregon State 5 (19-1,2-3 Pac-12)

Arizona 4 (16-6,5-0 Pac-12)

Player	ab	r	h	rbi	bb	so	ро	a	lob	Player	ab	r	h	rbi	bb	so	ро	а
Morimoto, Mitchell If	4	0	1	0	0	1	1	0	2	Madrigal, Nick ss	4	0	1	0	0	0	1	1
Rivas, Alfonso dh	3	0	0	1	0	0	0	0	0	Cary, Elliott cf	4	0	1	0	0	1	8	0
Oliva, Jared cf	3	1	0	0	1	1	2	0	1	Harrison, KJ dh	3	1	1	1	0	1	0	0
Matijevic, JJ 1b	3	0	0	1	0	1	5	1	0	Larnach, Trevor rf	3	1	1	0	1	2	1	0
Quintana, Nick 3b	4	1	1	1	0	1	0	1	0	Anderson, Jack rf	0	0	0	0	0	0	0	0
Stevenson, Cal rf	2	0	0	0	1	1	2	0	0	Grenier, Cadyn 2b	4	0	2	0	0	2	0	3
Voss, Cory ph/c	1	1	1	1	0	0	0	0	0	Atwood, Andy If	2	0	1	0	0	0	3	0
Lewis, Kyle ss	2	0	0	0	0	0	1	3	1	Donahue, Christian ph/lf	2	1	1	1	0	0	0	0
Salazar, Cesar c	3	1	1	0	0	0	11	1	0	Kwan, Steven If	0	0	0	0	0	0	0	0
Romo, Seve ph/2b	1	0	0	0	0	0	0	0	0	Gretler, Michael 3b	4	0	0	0	0	2	1	0
Cannon, Cameron 2b	1	0	0	0	0	0	2	2	0	Taylor, Zak 1b	4	0	2	2	0	0	7	0
Fraizer, Matt ph	1	0	0	0	0	1	0	0	0	Jones, Preston pr	0	1	0	0	0	0	0	0
Martinez, Shane 2b	0	0	0	0	0	0	0	0	0	Rutschman, Adley c	3	1	0	0	1	2	6	0
Gieseke, Sawyer ph/rf	1	0	0	0	0	0	0	0	1	Fehmel, Bryce p	0	0	0	0	0	0	0	1
Labaut, Randy p	0	0	0	0	0	0	0	0	0	Engelbrekt, Max p	0	0	0	0	0	0	0	1
Schnabel, Austin p	0	0	0	0	0	0	0	0	0	Totals	33	5	10	4	2	10	27	6
Deason, Cody p	0	0	0	0	0	0	0	0	0									
Totals	29	4	4	4	2	6	24	8	5									

1 2 3 4 5 6 7 8 9 R H E 0 0 0 2 1 0 0 1 4 4 1 0 0 1 0 0 3 0 0 1 5 10 2 Score by Innings Oregon State

Note: None out, 1 runner LOB when the game ended.

E - Lewis, K.(3); Rutschman 2(2). LOB - ARIZ 5; OSU 7. 28 - Morimoto, M.(4); Harrison(6); Taylor(2). HR -Quintana, N.(3); Voss, C.(1). HBP - Lewis, K.; Cannon, C.. SF - Rivas, A.(1); Matijevic(2); Harrison(1). SB -Jones(1). CS - Grenier(3). Reached on CI - Lewis, K..

Arizona	ip	h	r	er	bb	so	ab	bf	np	Oregon State ip	h		er	bb	so	ab	bf	np
Labaut, Randy	5.0	7	3	3	2	3	19	22	88	Fehmel, Bryce 8.0	3	3	3	2	6	25	31	108
Schnabel, Austin	1.0	2	1	1	0	1	5	5	12	Engelbrekt, Max 1.0	1	1	1	0	0	4	5	22
Deason, Cody	2.0	1	1	0	0	6	9	9	38									

Win - Engelbrekt (1-0). Loss - Deason, C. (1-1). Save - None. WP - Deason, C.(2); Fehmel(3). HBP - by Fehmel (Cannon, C.); by Fehmel (Lewis, K.). CI - Rutschman. Inherited runners/scored: Schnabel, A. 2/2, Pitches/strikes: Labaut, R. 88/51: Schnabel, A. 12/10: Deason, C. 38/26: Fehmel 108/71; Engelbrekt 22/14.

Umpires - HP: Travis Katzenmeier 1B: Jeff Macias 2B: Carl Coles 3B: Billy Speck Start: 4:05pm Time: 2:58 Attendance: 3190 Weather: 55 Degrees, Mostly Sunny Labaut, R. faced 2 batters in the 6th Deason, C. faced 2 batters in the 9th

5 College World Series Appearances: 1952, 2005, 2006, 2007, 2013 | 6 NCAA Super Regional Appearances: 2005, 2006, 2007, 2011 2013, 2017 17 NCAA Regional Appearances: 1952, 1962, 1963, 1983, 1985, 1986, 2005, 2006, 2007, 2009, 2010, 2011, 2012, 2013, 2014, 2015, 2017

0

0 0 0

BOX SCORES

lob

2

0 0 0

0

С

2017 Oregon State Baseball #9 Arizona at #1 Oregon State Mar 26, 2017 at Corvallis, Ore. (Goss Stadium)

Arizona 7 (16-7,2-4 Pac-12)									Oregon State 11 (20-1	6-	0 F	Pac	-12)				
Player	ab	r	h	rbi	bb	50	ро	a	lob	Player	ab	r	h	rbi	bb	50	ро	а	lot
Morimoto, Mitchell If	2	1	0	0	2	2	1	0	0	Madrigal, Nick 2b	5	1	2	1	0	0	1	3	1
Rivas, Alfonso 1b	5	0	3	4	0	1	9	2	0	Anderson, Jack If	5	3	3	1	0	0	0	0	0
Oliva, Jared cf	3	0	0	0	1	0	3	0	3	Kwan, Steven If	0	0	0	0	0	0	1	0	C
Matijevic, JJ 2b	5	1	2	0	0	3	2	3	2	Harrison, KJ dh	5	2	3	1	0	2	0	0	1
Quintana, Nick 3b	3	1	0	0	2	1	0	0	2	Larnach, Trevor rf	5	1	2	2	0	1	3	0	0
Voss, Cory dh	4	1	0	0	1	4	0	0	0	Jones, Preston rf	0	0	0	0	0	0	0	0	0
Salazar, Cesar c	3	0	0	0	1	1	3	2	0	Grenier, Cadyn ss	3	0	0	0	1	1	3	2	0
Gieseke, Sawyer c	0	0	0	0	0	0	1	0	0	Atwood, Andy 3b	3	0	1	2	0	0	0	0	0
Lewis, Kyle ss	3	1	0	0	0	1	2	1	1	Malone, Tyler ph	1	0	0	0	0	0	0	0	2
Martinez, Shane ss	1	1	1	1	0	0	0	0	0	Gretler, Michael 3b	1	0	0	0	0	1	0	0	0
Stevenson, Cal rf	2	1	1	1	1	1	1	0	0	Taylor, Zak 1b	4	2	1	0	0	0	4	0	3
Gomez, Rio p	0	0	0	0	0	0	1	0	0	Rutschman, Adley c	4	1	1	0	0	1	14	0	0
Faulkner, Landon p	0	0	0	0	0	0	0	0	0	Cary, Elliott cf	4	1	2	3	0	0	1	0	0
Gowens, Ryan p	0	0	0	0	0	0	0	0	0	Thompson, Jake p	0	0	0	0	0	0	0	0	0
Romo, Seve p	0	0	0	0	0	0	1	0	0	Eisert, Brandon p	0	0	0	0	0	0	0	0	0
Totals	31	7	7	6	8	14	24	8	8	Gambrell, Grant p	0	0	0	0	0	0	0	0	0
										Verburg, Mitchell p	0	0	0	0	0	0	0	1	0
										Mulholland, Jake p	0	0	0	0	0	0	0	0	(
										Totals	40	11	15	10	1	6	27	6	1

Score by Innings 123 456 789 R H E 0 0 0 0 0 3 0 0 4 0 **7 7 1** 3 0 0 2 1 3 2 0 X **11 15 0** Oregon State

E - Quintana, N.(11). DP - OSU 2. LOB - ARIZ 8; OSU 7. 2B - Rivas, A.(8); Matijevic(14); Madrigal 2(7) Harrison(7); Larnach(8); Cary(1). 3B - Cary(1). HBP - Morimoto, M.; Oliva, J.; Grenier. SF - Stevenson, Stevenson, C(2) SB - Atwood(2).

Arizona	ip	h	r	er	bb	50	ab	bf	np	Oregon State i	p	h	r	er	bb	so	ab	bf	n
Gomez, Rio	3.2	6	5	3	0	4	18	18	59	Thompson, Jake 4.2	2	4	3	2	4	6	16	21	8
Faulkner, Landon	2.0	4	3	3	0	0	10	11	39	Eisert, Brandon 2.	1	1	2	2	3	5	8	11	4
Gowens, Ryan	0.1	3	2	2	1	0	4	5	25	Gambrell, Grant 0.2	2	1	2	2	1	0	2	5	2
Romo, Seve	2.0	2	1	1	0	2	8	8	33	Verburg, Mitchell 0.	1	1	0	0	0	0	2	2	
										Mulholland, Jake 1.	0	0	0	0	0	3	3	3	1

Oregon State 3 (22-1,7-0 Pac-12)

Win - Eisert (1-0). Loss - Gomez, R. (2-3). Save - None.
WP - Gowens, R.(3); Thompson(1). HBP - by Thompson (Oliva, J.); by Faulkner, L. (Grenier); by Gambrell (Morimoto, M.). P8 - Rutschman(2). Inherted runners/scored: Faulkner, L. 1/0; Gowens, R. 1/1; Romo, S. 1/1; Eisert 3/1; Gambrell 2/2; Verburg 3/2. Hitches/strikes: Gomez, R. 5/49, Faulkner, L. 3/24; Gowens, R. 25/16; Romo, S. 33/20; Thompson 89/53; Eisert 49/28; Gambrell 26/14; Verburg 4/4; Mulholland 13/9.

res - HP: Jeff Macias 1B: Carl Coles 2B: Billy Speck 3B: Travis Katzenmeier Start: 11:05am Time: 3:36 Attendance: 2981 Weather: 53 Degrees, Cloudy Gowens, R. faced 1 batter in the 7th. Eisert faced 2 batters in the 8th

2017 Oregon State Baseball #1 Oregon State at #11 Stanford Mar 31, 2017 at Stanford, Calif. (Sunken Diamond)

Stanford 1 (14-7,2-2 Pac-12)

						-								-					-					
Player		ab	r	h	rbi	bb	so	ро	a	lob		Playe	er			ab	r	h	rbi	bb	50	ро	a	lob
Madrigal, Nick ss		4	1	2	0	0	0	0	4	2		Wina	ker,	, Matt 1t		2	0	0	1	0	0	10	1	0
Cary, Elliott cf		2	1	0	1	1	2	4	0	0		Hoer	ner,	Nico ss		4	0	0	0	0	0	2	1	1
Harrison, KJ dh		4	0	2	1	1	2	0	0	0		Brod	ey,	Quinn If		4	0	1	0	0	1	0	0	1
Larnach, Trevor rf		4	0	1	1	0	1	2	0	0		Caste	ellar	nos, Chri	s dh	0	0	0	0	0	0	0	0	0
Jones, Preston rf		0	0	0	0	0	0	0	0	0		Bak	st,	Daniel pl	n/dh	4	0	1	0	0	0	0	0	0
Gretler, Michael 3b		3	0	0	0	1	0	0	1	2		Dunk	ap,	Alex c		3	0	0	0	1	0	10	0	0
Donahue, Christian If		4	0	0	0	0	1	2	0	4		Kinar	non	, Duke 2	b.	4	0	0	0	0	2	2	7	3
Kwan, Steven If		0	0	0	0	0	0	1	0	0		Diekr	oeg	ger, Mike	y 3b	2	1	0	0	1	0	0	3	0
Grenier, Cadyn 2b		4	0	1	0	0	2	2	6	0		Wulfl	, Br	randon ri		3	0	1	0	0	0	1	0	0
Rutschman, Adley c		3	0	0	0	1	1	2	1	0		Klein	, Ja	ck cf		2	0	1	0	0	0	2	0	0
Taylor, Zak 1b		4	1	1	0	0	1	13	1	1		Bubio	с, К	ris p		0	0	0	0	0	0	0	0	0
Heimlich, Luke p		0	0	0	0	0	0	1	2	0		Mat	thie	essen, W	Пр	0	0	0	0	0	0	0	0	0
Totals		32	3	7	3	4	10	27	15	9		Total	s			28	1	4	1	2	3	27	12	5
Score by Innings	1	2	3		4	5	6	7	8	9	R	н	E											
Oregon State	1	0	0		0	1	0	0	0	1	3	7	0											
Stanford	0	0	0		0	1	0	0	0	0	1	4	2											

Kinamon, D.(2); Bubic, K.(1). LOB - OSU 9; Stanford 5. 2B - Madrigal(8); Harrison(8); Larnach(9); Klein J.(1). SH - Madrigal(3); Cary(1); Winaker, M.(3); Klein, J.(1). SF - Cary(1); Winaker, M.(2). SB - Grenier(4)

Oregon State Heimlich, Luke

ip	h	r	er	bb	so	ab	bf	np	Stanford	ip	h	r	er	bb	50	ab	bf	np
9.0	4	1	1	2	3	28	33	114	Bubic, Kris	5.2	5	2	2	4	6	22	27	118
									Matthiessen, Will	3.1	2	1	1	0	4	10	12	42

Win - Heimlich (5-0). Loss - Bubic, K. (2-4). Save - None (مینام ۲۰ ب), تحکیم - تعلیم (۲۰۰۹). Save - None. WP - Matthiessen(1). Inherited runners/scored: Matthiessen 1/0. Pitches/strikes: Heimlich 114/83; Bubic, K. 118/69; Matthiessen 4/230.

Umpires - HP: Joe Burleson 1B: Jason Rogers 2B: Randy Sutton 3B: Frank Pflugradt Start: 6:05pm Time: 2:43 Attendance: 1653 Weather: Awesome

2017 Oregon State Baseball #1 Oregon State at Saint Mary's Mar 28, 2017 at Moraga, Calif. (Louis Guisto Field)

Oregon State 4 (21	۱-	1)										Sai	nt N	lary'	s 3 (1	7-7)							
Player		ab	r	h	rbi	bb	50	ро	a	lol	b	Play	er				ab	r	h	rbi	bb	50	ро	а
Madrigal, Nick ss		5	0	2	2	0	0	0	3		2	FISH	E, Jo	ey cf			5	0	3	1	0	0	2	0
Anderson, Jack rf		1	0	0	0	0	0	0	0	. (D	RAS	50, E	Brett If			5	0	2	0	0	1	2	1
Kwan, Steven rf		4	1	2	0	0	0	2	0	(D	KIR'	LEY,	Zach	3b		4	0	1	0	1	0	0	1
Donahue, Christian If		3	0	0	0	0	2	4	0	1 3	1	THC	RESC	DN, Jac	kson c		5	0	0	0	0	2	9	1
Larnach, Trevor dh		3	0	0	0	1	2	0	0	. (D	HAU	S, Ed	lward 2	2b/rf		4	0	0	0	0	1	2	4
Gretler, Michael c/1b		4	0	2	1	0	0	3	1	. (D	MIL	м, к	evin d	h/p		3	2	2	1	1	0	0	0
Cary, Elliott cf		2	0	0	0	0	1	0	0	1 3	1	VRA	NESH	i, Joe r	f		4	1	1	0	0	1	0	0
Taylor, Zak ph		1	0	0	0	0	1	0	0	. (D	TH	ANE,	Conor	SS		0	0	0	0	0	0	1	0
Jones, Preston cf		0	0	0	0	0	0	2	0	(D	STE	NBE	RG, Lo	gan 1b		3	0	2	0	0	0	9	1
Rutschman, Adley ph/c		1	1	0	0	0	0	2	0	(D	ZAL	DUMI	S, Cha	rles ss/	2b	3	0	0	1	0	0	1	2
Grenier, Cadyn 2b/3b		4	1	1	0	0	1	4	5	(D	LOE	RICH	H, Con	ner p		0	0	0	0	0	0	1	3
Malone, Tyler 1b		3	0	2	0	1	0	8	1		1	MA	DRIG	GAL, Ty	р		0	0	0	0	0	0	0	0
Armstrong, Andy pr/2b		0	1	0	0	0	0	0	0	. (D	WA	LDIC	HUK, I	Ken p		0	0	0	0	0	0	0	0
Atwood, Andy 3b/cf		3	0	0	1	1	2	0	1	. (D	Tota	s				36	3	11	3	2	5	27	13
Tweedt, Sam p		0	0	0	0	0	0	1	0	. (D													
Britton, Jordan p		0	0	0	0	0	0	0	0	. (D													
Eisert, Brandon p		0	0	0	0	0	0	1	0	(D													
Engelbrekt, Max p		0	0	0	0	0	0	0	0	(D													
Mulholland, Jake p		0	0	0	0	0	0	0	0	. (D													
Totals		34	4	9	4	3	9	27	11		7													
Score by Innings	1	2	3		4	5	6	7	8	9	F	٤н	E											
Oregon State	0	0	0		1	0	0	0	0	3	4	19	1											
Saint Mary's	0	1	0		2	0	0	0	0	0	3	3 11	1											

Tweedt(3); ZALOUMIS(3). LOB - OSU 7; SMC 10. 2B - FISKE(4); STEINBERG(2). HR - MILAM(3). SH - Donahue(3); STEINBERG(1), SF - ZALOUMIS(1), SB - FISKE(8),

Oregon State	ip	h	r	er	bb	50	ab	bf	np	Saint Mary's	ip	h	r	er	bb	50	ab	bf	np
Tweedt, Sam	3.2	7	3	3	1	2	16	19	61	LOEPRICH, Conner 5	5.0	4	1	1	0	4	18	19	73
Britton, Jordan	0.1	1	0	0	0	0	2	2	9	MADRIGAL, Ty	3.0	2	1	1	1	5	11	12	46
Eisert, Brandon	2.0	2	0	0	1	1	8	9	31	MILAM, Kevin (0.2	1	2	2	2	0	3	5	29
Engelbrekt, Max	2.0	1	0	0	0	0	7	7	17	WALDICHUK, Ken (0.1	2	0	0	0	0	2	2	8
Mulholland, Jake	1.0	0	0	0	0	2	3	3	13										

Win - Engelbrekt (2-0). Loss - MILAM (1-1). Save - Mulholland (2). WP - Eisert(3). Inherited runners/scored: Britton 1/0; Eisert 1/0; MILAM 1/1; WALDICHUK 3/2. Pitches/strikes: Tweedt 61/39; Britton 9/6; Eisert 31/18; Engelbrekt 17/13; Mulholland 13/9; LOEPRICH 73/48; MADRIGAL 46/27; MILAM 29/13; WALDICHUK 8/5

Umpires - HP: Sid Aguilar 1B: Barney Navarro 3B: Eric Martinez Start: 3:03 pm Time: 2:59 Attendance: 550 Weather: 70 F, Clear, 10 mph to RC Britton faced 1 batter in the 5th MADRIGAL faced 1 batter in the 9th

2017 Oregon State Baseball #1 Oregon State at #11 Stanford Apr 01, 2017 at Stanford, Calif. (Sunken Diamond)

Oregon State 15 (23-1,8-0 Pac-12)

Stanford 7 (14-8,2-3 Pac-12) ab r hrbi bb so po a lob Player Player ab r hrbi bb so po a lob
 7
 2
 3
 3
 0
 1
 2
 0

 5
 2
 4
 0
 1
 0
 2
 0

 5
 1
 4
 4
 0
 0
 0

 3
 3
 2
 2
 2
 1
 12
 1
 0

 5
 0
 1
 1
 0
 1
 2
 2
 0

 4
 0
 0
 1
 0
 1
 2
 0
 1
 Madrigal, Nick ss 0 0 2 Winaker, Matt 1b Kwan, Steven cf/lf Hoerner, Nico ss Harrison, KJ dh Larnach, Trevor rf Jones, Preston rf Gretler, Michael 3b Brodey, Quinn If/rf

 5
 1
 4
 4

 6
 2
 2
 1

 0
 0
 0
 0

 5
 1
 3
 2

 1
 1
 0
 0

 0
 0
 0
 0

 4 0 0 1 0 0 0 0 4 0 1 0 1 0 0 0 3 1 2 0 1 0 0 0 0 0 1 Bubic, Kris dh Bakst, Daniel ph/dh Decker, Matt ph 3 3 0 0 1 1 0 3 0 0 $\begin{array}{cccc} 0 & 0 \\ 0 & 0 \\ 0 & 0 \\ 0 & 1 \\ 2 & 1 \\ 0 & 1 \\ 0 & 1 \\ 0 & 2 \\ 0 & 0 \\ 0 & 0 \end{array}$ 0 0 0 0 0 4 0 0 3 0 0 3 0 Diekroeger, Mikey 3b Malone, Tyler 1b 1 0 1 0 1 0 Armstrong, Andy ph Stowers, Kyle ph 0 0 0 0 0 0 0 0 1 0 0 0 Taylor, Zak 1b Grenier, Cadyn 2b Anderson, Jack If Cary, Elliott cf Dunlap, Alex c Carter, Bryce ph Kinamon, Duke 2b Wulff, Brandon rf 0 1 5 2 5 3 1 0 8 0 0 0 0 4 0 0 1 1 0 0 4 0 0 0 1 2 0 Rutschman, Adley c Kuet, Jesse ph Fehmel, Bryce p Britton, Jordan p Gambrell, Grant p Daschbach, Andrew If 1 0 Klein, Jack cf Miller, Erik p 2 3 0 0 0 0 0 0 0 2 0 0 0 0 0 0 0 0 0 0 0 0 1 0 0 0 0 0 0 0 Summerville, Andrew p 0 0 Eisert, Brandon p 0 0 0 0 Verburg, Mitchell p Totals 0 0 0 0 0 0 13 Thorne, Tyler p 47 15 25 15 Hock, Colton p 0 0 0 0 0 0 0 0 Weisenberg, Keith p 0000 0 0 0

Score by Innings	1	2	3	4	5	6	7	8	9	R	н	Е	
Oregon State	0	4	0	0	1	1	2	7	0	15	25	0	
Stanford	1	2	1	2	0	0	1	0	0	7	11	2	

E - Winaker, M.(3); Miller, E.(2). DP - Stanford 2. LOB - OSU 13; Stanford 8. 2B - Gretler 2(5); Anderson(1); Winaker, M.(6); Kinamon, D.(6); Klein, J.(2). HR - Dunlap, A.(2). HBP - Malone; Armstrong; Diekroeger,M. SH Kinamon, D.(2). SF - Harrison(2); Grenier(2); Brodey, Q.(3). CS - Malone(1).

Dregon State	ip	h	r	er	bb	50	ab	bf	np	Stanford	ip	h	r	er	bb	50	ab	bf	
Fehmel, Bryce	3.0	6	5	5	2	3	14	18	53	Miller, Erik	1.2	7	4	4	0	1	11	12	
Britton, Jordan	1.0	2	1	1	0	0	5	5	10	Summerville, Andrew	2.2	8	1	1	2	3	15	17	
Gambrell, Grant	1.0	0	0	0	1	1	2	4	13	Thorne, Tyler	2.2	5	4	2	0	0	11	14	
Eisert, Brandon	3.0	3	1	1	1	3	11	12	44	Hock, Colton	0.1	4	6	6	2	0	5	7	
Verburg, Mitchell	1.0	0	0	0	0	2	3	3	13	Weisenberg, Keith	1.2	1	0	0	0	1	5	5	

Win - Eisert (2-0). Loss - Thorne, T. (1-1). Save - None.
WP - Eisert (4). HBP - by Fehmel (Diekroeger,M); by Miller, E. (Malone); by Thorne, T. (Armstrong). Inherited runners/scored: Britton 1/1; Gambrell 1/0; Summerville 2/0; Thorne, T. 3/0; Hock, C. 1/1; Weisenberg 2/2.
Pitches/strikes: Fehmel 5/31; Britton 10/6; Gambrell 13/6; Eisert 44/27; Verburg 13/9; Miller, E. 38/21; Summerville 68/42; Thorne, T. 47/30; Hock, C. 25/15; Weisenberg 17/10.

Umpires - HP: Jason Rogers 1B: Randy Sutton 2B: Frank Pflugradt 3B: Joe Burleson Start: 2:05pm Time: 3:34 Attendance: 1867 Weather: Super Sunny Fehmel faced 1 batter in the 4th. Britton faced 1 batter in the 5th. Thorne, T. faced 1 batter in the 8th.

5 College World Series Appearances: 1952, 2005, 2006, 2007, 2013 | 6 NCAA Super Regional Appearances: 2005, 2006, 2007, 2011 2013, 2017 17 NCAA Regional Appearances: 1952, 1962, 1963, 1983, 1985, 1986, 2005, 2006, 2007, 2009, 2010, 2011, 2012, 2013, 2014, 2015, 2017

54

BOX SCORES

2017 Oregon State Baseball #1 Oregon State at #11 Stanford Apr 02, 2017 at Stanford, Calif. (Sunken Diamond)

Player		ab	r	h	rbi	bb	so	ро	а	lob		Playe	er	ab	r	h	rbi	bb	so	ро	а	lo
Madrigal, Nick ss		4	0	1	0	0	1	1	3	0		Wina	iker, Matt 1b	4	0	2	0	0	0	6	0	
Kwan, Steven cf/lf		4	0	1	1	0	0	4	0	0		Hoer	ner, Nico ss	4	0	2	0	0	0	3	2	
Harrison, KJ dh		4	0	1	0	0	1	0	0	1		Brod	ey, Quinn rf	4	0	1	0	0	0	1	0	
Larnach, Trevor rf		4	0	0	0	0	1	1	0	0		Bubio	c, Kris dh	0	0	0	0	0	0	0	0	
Jones, Preston rf		0	0	0	0	0	0	3	0	0		Bak	st, Daniel ph/dh	4	0	1	0	0	1	0	0	
Gretler, Michael 3b		4	1	1	0	0	0	1	0	0		Diekr	roeger, Mikey 3b	4	0	0	0	0	0	2	1	
Grenier, Cadyn 2b		4	2	2	2	0	1	0	3	0		Dunla	ap, Alex c	4	0	0	0	0	1	4	1	
Anderson, Jack If		2	1	0	0	0	0	1	0	0		Kinar	mon, Duke 2b	4	0	1	0	0	1	5	2	
Cary, Elliott cf		1	0	0	0	0	0	1	0	0		Klein	i, Jack cf	3	0	1	0	0	1	1	0	
Taylor, Zak 1b		3	2	1	1	0	0	10	0	0		Har	ndley, Maverick ph	1	0	0	0	0	0	0	0	
Rutschman, Adley c		1	1	1	3	0	0	5	3	0		Dasc	hbach, Andrew If	4	0	1	0	0	2	5	0	
Thompson, Jake p		0	0	0	0	0	0	0	1	0		Caste	ellanos, Chris p	0	0	0	0	0	0	0	2	
Engelbrekt, Max p		0	0	0	0	0	0	0	1	0		Total	ls	36	0	9	0	0	6	27	8	
Hickey, Mitch p		0	0	0	0	0	0	0	0	0												
Totals		31	7	8	7	0	4	27	11	1												
Score by Innings	1	2	3		4	5 (5	7	8	9	R	н	E									
Oregon State	0	0	1		0	0 3	L	4	0	1	7	8	2									
Stanford	0	0	0		0	0 ()	0	0	0	0	9	2									
E - Gretler(2); Grenier((5); H	loer	ner	, N.	(3)	Cas	tella	anos	(1).	DP	- os	U 1;	Stanford 1. LOB - C	SU 1; 5	Star	nfor	d 9.	2B				
- Kinamon, D.(7). 3B -	Gret	ler(3	3); '	Win	ake	r, M.	(1).	HR	- Gr	renie	r(2)	; Ruts	schman(1). SH - An	derson(3);	Та	ylor((1);				
Rutschman(1), SF - Rut	tschn	nan	(2)	SB	- K	inan	non	D.(1	3). (<u>s</u> -	Mad	rigal(1)									

 ip
 h
 r
 er
 bb
 so
 ab
 bf
 np

 7.0
 7
 0
 0
 0
 6
 29
 29
 94

 1.0
 1
 0
 0
 0
 0
 3
 3
 16

 1.0
 1
 0
 0
 0
 0
 4
 4
 21
 r er bb so ab bf np 8 Thompson, Jake Engelbrekt, Max Hickey, Mitch llanos, Chris 9.0

Win - Thompson (6-0). Loss - Castellanos (4-1). Save - None WP - Castellanos(1). Inherited runners/scored: Engelbrekt 1/0. Pitches/strikes: Thompson 94/67; Engelbrekt 16/12; Hickey 21/12; Castellanos 111/72.

Umpires - HP: Randy Sutton 1B: Frank Pflugradt 2B: Joe Burleson 3B: Jason Rogers Start: 1:05pm Time: 2:31 Attendance: 1867 Weather: So Sunny Thompson faced 1 batter in the 8th.

2017 Oregon State Baseball #1 Oregon State at Portland Apr 04, 2017 at Portland, Ore. (Joe Etzel Field)

Oregon State 4 (25	5-1)									F	Portland 3 (6-22)									
Player	ab	r	h	rbi	bb	50	ро	a	lob	P	layer	ab	r	h	rbi	bb	so	ро	а	lob
Madrigal, Nick ss	3	0	0	0	1	0	1	1	0	ĸ	ELLY, Matt ss	4	0	1	0	0	3	1	1	3
Kwan, Steven cf	3	0	0	0	1	1	2	0	2	B	RUNDAGE, Beau cf	4	0	0	0	0	2	2	0	0
Cary, Elliott cf	0	0	0	0	0	0	1	0	0	K	OPAS, Devin dh	4	0	0	0	0	2	0	0	0
Harrison, KJ dh	4	0	0	0	0	2	0	0	1	V	VADE, Kevin 1b	4	1	1	0	0	1	9	0	1
Larnach, Trevor rf	4	1	1	0	0	0	1	0	0	A	RPAN, Chris rf	3	2	1	1	0	2	3	0	0
Jones, Preston rf	0	0	0	0	0	0	0	0	0	H	IAWKEN, Cody If	4	0	1	1	0	3	2	0	0
Gretler, Michael c/1b	4	1	1	0	0	1	9	1	0	H	IOOGERWERF, Ryan 3b	4	0	0	0	0	3	0	3	0
Donahue, Christian If	2	0	0	0	0	2	1	0	0	E	LSKE, Dutton c	2	0	0	0	1	2	9	0	0
Anderson, Jack ph/lf	2	1	1	0	0	0	0	0	0	F	ORGIONE, Michael 2b	2	0	0	1	1	0	1	2	0
Grenier, Cadyn 2b	3	1	1	2	1	0	1	0	0	B	UDNICK, Tate p	0	0	0	0	0	0	0	1	0
Taylor, Zak 1b	2	0	1	0	0	1	2	0	0		MILLER, Grady p	0	0	0	0	0	0	0	0	0
Rutschman, Adley ph/c	2	0	1	2	0	1	9	0	0		HORAK, Jordan p	0	0	0	0	0	0	0	0	0
Atwood, Andy 3b	4	0	1	0	0	1	0	1	2	_	LUCKENBACH, Marty p	0	0	0	0	0	0	0	0	0
Tweedt, Sam p	0	0	0	0	0	0	0	0	0	Т	otals	31	3	4	3	2	18	27	7	4
Gambrell, Grant p	0	0	0	0	0	0	0	0	0											
Eisert, Brandon p	0	0	0	0	0	0	0	0	0											
Mulholland, Jake p	0	0	0	0	0	0	0	0	0											
Totals	33	4	7	4	3	9	27	3	5											
Score by Innings	1 2	3		4	56		7	8	9	R	<u>H E</u>									
Owners Chaba		~		~			~	~	~		7 0									

Oregon State 0 2 0 0 0 2 0 0 0 **4 7 0** 0 1 0 2 0 0 0 0 0 **3 4 0** Portland

LOB - Oregon State 5; Portland 4. 2B - KELLY, M(6); HAWKEN, C(4). HR - Grenier(3); ARPAN, C(1). HBP - ARPAN, C.

Oregon State	ip	h	r	er	bb	50	ab	bf	np	Portland	ip	h	r	er	bb	50	ab	bf	np
Tweedt, Sam	3.1	3	2	2	0	4	13	13	52	BUDNICK, Tate	5.0	4	2	2	2	4	18	20	90
Gambrell, Grant	0.0	0	1	1	0	0	0	1	2	MILLER, Grady	1.0	3	2	2	1	2	6	7	25
Eisert, Brandon	3.1	1	0	0	2	9	11	13	63	HORAK, Jordan	2.0	0	0	0	0	2	6	6	29
Mulholland, Jake	2.1	0	0	0	0	5	7	7	28	LUCKENBACH, Marty	1.0	0	0	0	0	1	3	3	14

Win - Elsert (3-0). Loss - MILLER, G (1-5). Save - Mulholland (3).
WP - BUDNICK, T(4). HBP - by Gambrell (ARPAN, C). Inherited runners/scored: Gambrell 1/0; Elsert 2/2.
Pitches/strikes: Tweet 52/30. Gambrell 2/0; Elsert 63/36, Mulholland 28/22; BUDNICK, T 90/58; MILLER, G 25/16; HORAK, 1 29/17: LUCKENBACH M 14/11.

Umpires - HP: Brent Cunningham 1B: Joe Penna 3B: Russ Waterman Start: 6:00 PM Time: 3:13 Attendance: 1300 Weather: Clouds, lingering showers Gambrell faced 1 batter in the 4th

2017 Oregon State Baseball Utah at #1 Oregon State Apr 07, 2017 at Corvallis, Ore. (Goss Stadium)

Utah 4 (12-14,3-7	Pa	ic-	12	2)								Ore	gor	state	e 5 (26	-1,1	0-	0 F	Pac	-12)			
Player		ab	r	h	rbi	bb	50	ро	a	a le	ob	Playe	r			ab	r	h	rbi	bb	so	ро	а	lob
Keirsey Jr., DaShawn cf		5	0	2	2	0	1	1	C)	1	Madr	gal,	Nick ss		5	1	1	0	0	1	2	2	0
Dunn, Oliver 2b		5	0	0	0	0	2	2	1	L	3	Ande	rson	, Jack If		4	1	0	0	1	0	2	0	2
Carroll, Dallas 3b		5	0	0	0	0	0	1	3	3	1	Jon	es, P	reston p	r	0	1	0	0	0	0	0	0	0
Simmons, Hunter 1b		2	1	1	0	2	0	7	1	L	0	Harri	son,	KJ dh		5	1	2	0	0	1	0	0	0
Gulden, Wade dh		3	0	0	0	0	3	0	C)	1	Larna	ch,	Trevor r	f	3	0	0	1	0	2	3	0	0
Anderson, Chandler ph		1	0	0	0	0	1	0	C)	0	Kwa	n, S	teven pl	h/rf	2	0	1	1	0	0	0	0	0
Moeller, Zack c		4	0	1	0	0	1	7	1	L	1	Gretl	er, №	1ichael 3	b	4	0	1	0	0	0	1	0	0
McNally, Connor pr		0	1	0	0	0	0	0	C)	0	Gren	er, (Cadyn 21	C	3	0	1	0	0	2	0	2	1
Isola, Alex c		0	0	0	0	0	0	1	C)	0	Cary	Ellio	ott cf		3	1	1	0	0	1	3	0	2
Rose, Josh rf		3	1	1	2	1	0	2	C)	0	Atw	ood,	Andy p	h/cf	1	0	1	1	0	0	0	0	0
Foscalina, Dominic If		4	0	3	0	0	0	3	C)	0	Taylo	r, Za	ak 1b		4	0	1	0	0	2	6	2	2
Kelly, Ellis ss		4	1	2	0	0	2	0	1	L	0	Ruts	hma	n, Adley	C C	4	0	1	0	0	0	10	0	0
Rose, Jayson p		0	0	0	0	0	0	1	C)	0	Heim	lich,	Luke p		0	0	0	0	0	0	0	2	0
Drachler, Dylan p		0	0	0	0	0	0	1	C)	0	Eng	elbre	ekt, Max	р	0	0	0	0	0	0	0	1	0
Totals		36	4	10	4	3	10	26	7	7	8	Ver	ourg	, Mitche	llр	0	0	0	0	0	0	0	0	0
												Mul	nolla	nd, Jake	e p	0	0	0	0	0	0	0	1	0
												Total	5			38	5	10	3	1	9	27	10	9
Score by Innings	1	2	3		4	5	6	7	8	9		RН	Е											
Utah	0	0	0		0	1	0	1	2	0		4 10	4											
Oregon State	2	0	0		1	0	0	0	1	1		5 10	2											

Note: 2 outs, 2 runners LOB when the game ended.

E - Carroll, DIs 2(4); Foscalina(1); Drachler(1); Cary(1); Taylor(1). LOB - UTAH 8; OSU 9. 2B - Moeller, Z.(4); Kelly, Ellis(2); Madrigal(9). HBP - Grenier. CS - Foscalina(1).

Utah	ip	h	r	er	bb	so	ab	bf	np	Oregon State ip	h	r	er	bb	50	ab	bf	n
Rose, Jayson	7.0	5	3	2	1	8	27	29	118	Heimlich, Luke 6.2	6	2	2	2	8	25	27	9
Drachler, Dylan	1.2	5	2	1	0	1	11	11	57	Engelbrekt, Max 0.2	1	0	0	0	0	3	3	1
										Verburg, Mitchell 0.0	0	1	1	1	0	0	1	
										Mulholland, Jake 1.2	3	1	1	0	2	8	8	3

Win - Mulholland (3-0). Loss - Drachler (0-2). Save - None. WP - Rose, Jayson 2(3); Engelbrekt(1). HBP - by Rose, Jayson (Grenier). Inherited runners/scored: Engelbrekt 1/1; Mulholland 1/1. Pitches/strikes: Rose, Jayson 118/73; Drachler 57/37; Heimlich 98/64; Engelbrekt 11/7; Verburg 4/0; Mulholland 32/20.

Umpires - HP: Ramon Aremendariz 1B: Joe Maiden 2B: Jeff Macias 3B: Gary DiFabio Start: 5:40pm Time: 3:25 Attendance: 2912 Weather: 55 Degrees, Cloudy Verburg faced 1 batter in the 8th.

2017 Oregon State Baseball Utah at #1 Oregon State Apr 08, 2017 at Corvallis, Ore. (Goss Stadium)

Oregon State 5 (27-1,11-0 Pac-12)

Utah 4 (12-15,3-8 Pac-12)

 ab
 r
 h
 rbi
 bb
 so

 7
 1
 2
 0
 1
 0

 7
 1
 1
 0
 1
 1

 7
 1
 3
 2
 1
 1

 3
 0
 0
 0
 5
 0

 7
 0
 1
 1
 0
 1
 0 0 0 0 7 <u>Player</u> Madrigal, Nick ss Donahue, Christian If <u>Player</u> Keirsey Jr., DaShawn cf Dunn, Oliver 2b 0 1 0 0 0 1 1 1 90 8 3 0
 ab
 r
 h rbi
 bb
 so
 po

 7
 1
 2
 1
 0
 0
 8

 4
 1
 2
 1
 0
 0
 1

 3
 0
 0
 0
 0
 1
 5
 0 8 5 2 0 4 0 0 Carroll, Dallas 3b Jones, Preston rf 1 0 0 16 1 0 1 8 0 3 2 4 1 2 Jones, Preston rr Harrison, KJ 1b Larnach, Trevor rf Kwan, Steven If Gretler, Michael c/3b Malone, Tyler dh 1 12 0 1 1 4 1 5 0 0 Simmons, Hunter 1b Gulden, Wade dh 6 0 1 2 0 0 1 0 1 1 0 0 8 3 4 3 2 0 1 0 1 2 0 0 2 0 1 0 0 0 0 0 0 10 7 Moeller, Zack c Rose, Josh rf Foscalina, Dominic If 0 0 0 2 0 0 0 0 1 0 0 0 6 5 7 0 0 0 0 0 0 2 0 2 Kelly, Ellis ss 1 4 Armstrong, Andy pr 0 1 1 0 1 0 1 0 0 1 2 0 0 0 0 0 0 0 0 0 8 1 0 0 0 0 Ottesen, Riley p Thomas, Tanner p Bauerle, Chase p Totals 1 0 Anderson, Jack ph/dh 0 0 0 0 0 0 4 10 3 Grenier, Cadyn 2b Cary, Elliott cf Taylor, Zak ph ō 0 0 3 5 0 1 1 0 0 Atwood, Andy 3b 0 4 1 2 Rutschman, Adley c Fehmel, Bryce p Eisert, Brandon p 0 1 0 Mulholland, Jake p Totals 0 0 51 48 17 11 7 8 9 10 11 12 13 14 15 16 RHF 1 2 3

Utah	1	0	0	0	1	0	0	0	1	0	0	0	0	0	0	1	4	10	0	
Oregon State	1	0	0	0	0	1	1	0	0	0	0	0	0	0	0	2	5	10	1	

Note: 2 outs, 2 runners LOB when the game ended.

F - Atwood(2). DP - UTAH 2, LOB - UTAH 15; OSU 11, 2B - Carroll, Dis(11); Madrigal(10); Donahue 2(7); Grenier(2), 38 - Madrigal(1); Anderson(1). HR - Carroll, DIs(3). HBP - Anderson. SH - Moeller, Z.(2); Gretler(1); Grenier(3); Cary(2). SF - Rutschman(3). SB - Carroll, DIs(5).

Utah	ip	h	r	er	bb	50	ab	bf	np	Oregon State	ip	h	r	er	bb	50	ab	bf
Ottesen, Riley	7.0	7	3	3	3	2	26	29	107	Fehmel, Bryce	6.1	4	2	2	5	4	22	28
Thomas, Tanner	4.0	1	0	0	1	5	12	15	58	Eisert, Brandon	3.0	4	1	1	2	1	13	15
Bauerle, Chase	4.2	2	2	2	3	0	13	19	70	Mulholland, Jake	6.2	2	1	1	3	2	21	24

Win - Mulholland (4-0). Loss - Bauerle, C. (0-1). Save - None.

WP - Ottesen, R.(3); Fehmel(4); Elsert(5); Mulholland(1). HBP - by Thomas, T. (Anderson). Inherited runners/scored: Mulholland 1/0. Pitches/strikes: Ottesen, R. 107/63; Thomas, T. 58/36; Bauerle, C. 70/37; Fehmel 97/55; Elsert 65/43; Mulholland 81/52

Umpires - HP: Joe Maiden 1B: Jeff Macias 2B: Gary DiFabio 3B: Ramon Armendariz Start: 1:35pm Time: 4:59 Attendance: 3284 Weather: 55 Degrees, Mostly Cloudy

2006 & 2007 NATIONAL CHAMPIONS • 2013, 2014, 2017 PAC-12 CHAMPIONS • 2005, 2006 PAC-10 CHAMPIONS

BOX SCORES

2017 Oregon State Baseball Utah at #1 Oregon State Apr 09, 2017 at Corvallis, Ore. (Goss Stadium)

Player	a	b	r	h	rbi	bb	so	ро	а	i k	ob	P	aye	r		ab	r	h	rbi	bb	50	ро	а	lo
Keirsey Jr., DaShawn cf		3	0	1	1	1	1	3	0)	0	M	adri	gal, I	Nick ss	4	1	3	1	0	0	3	3	
Dunn, Oliver 2b		4	0	0	0	0	0	1	1		1	K	wan	, Ste	ven If	3	0	0	0	0	0	0	0	
Carroll, Dallas 3b		2	0	0	0	1	0	0	3	3	0	G	reni	er, C	adyn 2b	3	1	1	3	1	2	4	5	
Simmons, Hunter 1b		4	0	0	0	0	1	6	0)	0	н	arris	ion, I	KJ 1b	2	1	1	1	2	0	10	0	
Gulden, Wade dh		4	0	0	0	0	1	0	0)	2	A	woo	od, A	ndy cf	2	0	0	0	1	1	1	0	
Moeller, Zack c		3	0	0	0	0	1	7	1		1		Don	ahue	, Christian ph	1	0	0	0	0	0	0	0	
Rose, Josh rf		2	1	0	0	1	1	3	0)	0		Cary	, Elli	iott cf	0	0	0	0	0	0	0	0	
Anderson, Chandler If		2	0	0	0	0	0	3	0)	0	R	utsc	hma	n, Adley c	4	0	0	0	0	1	7	0	
Kelly, Ellis ss		2	0	0	0	0	2	1	2	2	0	G	retle	er, M	ichael 3b	4	0	1	0	0	0	0	1	
Schuman, Max ph		1	0	0	0	0	1	0	0)	0	Ta	aylo	r, Za	k dh	3	0	0	0	0	1	0	0	
Hoffman, Kyle ss		0	0	0	0	0	0	0	0)	0		arn	ach,	Trevor ph	1	0	0	0	0	1	0	0	
Lapiana, Josh p		0	0	0	0	0	0	0	1		0	A	nder	son,	Jack rf	3	2	2	0	0	0	2	0	
Johnson, SpencerKev. p		0	0	0	0	0	0	0	0)	0	TI	nom	pson	i, Jake p	0	0	0	0	0	0	0	1	
Totals	2	7	1	1	1	3	8	24	8	3	4		Hick	ey, M	Mitch p	0	0	0	0	0	0	0	0	
												Т	otals			30	5	8	5	4	6	27	10	
Score by Innings	1	2	3		4	5 (5	7	8	9		R	н	Е										
Utah	D	0	1		0	0 0)	0	0	0		1	1	0										
Oregon State	D	0	3		1	1 ()	0	0	Х		5	8	0										

er(4); DIs. SH - Anderson, C.(3); Kwan(6). CS - Madrigal(2).

Utah	ip	h	r	er	bb	50	ab	bf	np	Oregon State	ip	h	r	er	bb	50	ab	bf	np
Lapiana, Josh	6.0	7	5	5	2	5	24	27	118	Thompson, Jake	8.1	1	1	1	3	7	25	30	123
Johnson, SpencerKev.	2.0	1	0	0	2	1	6	8	30	Hickey, Mitch	0.2	0	0	0	0	1	2	2	9
Win - Thompson (7-0)	. Los	s - L	.ap	iana	(2-	4).	Sa	ave	- Hi	1).									

WP - Thompson(2). HBP - by Thompson (Carroll, DIs). Inherited runners/scored: Hickey 2/0. Pitches/strikes: Lapiana 118/73; Johnson,S.K. 30/15; Thompson 123/76; Hickey 9/5.

Umpires - HP: Jeff Macias 1B: Gary DiFabio 2B: Ramon Armendariz 3B: Joe Maiden Start: 1:05pm Time: 2:38 Attendance: 3250 Weather: 55 Degrees, Mostly Sunny

2017 Oregon State Baseball #1 Oregon State at #30 Washington Apr 13, 2017 at Seattle, Wash. (Husky Ballpark)

Oregon State 2 (2	8-2,1	2-	1)							Washington 3 (20-	12,7	-3)						
Player	ab	r	h	rbi	bb	50	ро	a	lob	Player	ab	r	h	rbi	bb	50	ро	a	lob
Madrigal, Nick ss	5	2	3	0	0	1	0	3	2	Jordan, Levi 2b	4	0	0	0	0	0	0	4	4
Anderson, Jack rf	5	0	1	0	0	2	0	0	3	Meggs, Jack cf	4	1	1	0	0	1	1	0	1
Harrison, KJ 1b	4	0	2	1	1	1	8	0	0	Hubbs, MJ rf	2	0	1	0	0	1	2	0	0
Jones, Preston pr	0	0	0	0	0	0	0	0	0	Morgan, Joey c	3	1	0	0	1	2	10	1	2
Larnach, Trevor dh	5	0	1	1	0	2	0	0	0	MacIver, Willie 3b	3	1	2	1	1	0	1	0	0
Gretler, Michael 3b	5	0	0	0	0	2	2	2	1	Brady, K.J. pr	0	0	0	0	0	0	0	0	0
Donahue, Christian If	3	0	1	0	1	1	0	0	2	Baird, Ben 3b	0	0	0	0	0	0	0	0	0
Grenier, Cadyn 2b	4	0	1	0	0	1	2	1	3	Kahle, Nick If	3	0	1	0	0	2	1	0	1
Rutschman, Adley c	3	0	1	0	0	0	11	2	0	London, Kyle If	0	0	0	0	0	0	4	0	0
Kwan, Steven cf	3	0	1	0	1	0	1	0	1	Naff, John 1b	3	0	0	0	1	1	7	0	1
Heimlich, Luke p	0	0	0	0	0	0	0	2	0	Cushing, Josh dh	3	0	1	0	0	2	0	0	1
Gambrell, Grant p	0	0	0	0	0	0	0	0	0	Matuszak, Gage ph	1	0	0	0	0	1	0	0	0
Verburg, Mitchell p	0	0	0	0	0	0	0	0	0	Graffanino, AJ ss	3	0	2	0	0	0	0	1	0
Totals	37	2	11	2	3	10	24	10	12	Micheles, Chris p	0	0	0	0	0	0	1	0	0
										Bremer, Noah p	0	0	0	0	0	0	0	1	0
										Totals	29	3	8	1	3	10	27	7	10
Score by Innings	1 2	3		4	56	5	7	8	9	RHE									

Score by Innings	1	2	3	4	5	6	7	8	9	<u>R</u>	H	_ <u>E</u>
Oregon State	1	0	0	0	0	0	0	0	1	2	11	2
Washington	0	0	0	0	0	3	0	0	х	3	8	1

E - Madrigal(4); Verburg(1); Morgan(1). LOB - OSU 12; Washington 10. 2B - Madrigal(12); Lamach(10); Rutschman(3); Meggs(10); MacIver 2(7). 3B - Madrigal(2): HBP - Hubbs:SH - Rutschman(2); Jordan(3); Hubbs(3); London(3); Graffanin(G): SB - Madrigal(9); Kwan(4); Hubbs(7); MacIver(1).

Oregon State	ip	h	r	er	bb	so	ab	bf	np	Washington	ip	h	r	er	bb	so	ab	bf	
Heimlich, Luke	6.1	7	3	1	2	7	23	28	100	Micheles, Chris	1.0	2	1	1	2	1	5	7	
Gambrell, Grant	0.1									Bremer, Noah	8.0	9	1	1	1	9	32	34	
Verburg, Mitchell	1.1	1	0	0	1	2	5	7	31										

Win - Bremer (4-2). Loss - Heimlich (5-1). Save - None WP - Bremer(3). HBP - by Gambrell (Hubbs). Inherited runners/scored: Gambrell 1/0; Verburg 2/0. Pitches/strikes: Heimlich 100/69; Gambrell 11/5; Verburg 31/20; Micheles, C. 24/11; Bremer 134/85

Umpires - HP: Scott Letendre 1B: Shawn Rakos 2B: Kendall Snyder 3B: Will Thornwell Start: 6:48 pm Time: 3:28 Attendance: 1136 Weather: Springy

2017 Oregon State Baseball #1 Oregon State at #30 Washington Apr 14, 2017 at Seattle, Wash. (Husky Ballpark)

Oregon State 5 (29-	-2,1	3-	1)							Washington 2 (20-	13,7	-4)						
Player	ab	r	h	rbi	bb	50	ро	a	lob	Player	ab	r	h	rbi	bb	50	ро	a	lob
Madrigal, Nick 2b	2	0	1	0	1	0	2	2	0	Graffanino, AJ ss	4	0	2	1	0	1	1	4	1
Kwan, Steven cf/lf	5	1	1	0	0	0	1	0	3	Meggs, Jack cf	5	1	2	0	0	0	2	0	4
Donahue, Christian If	4	0	2	0	0	0	2	0	0	Hubbs, MJ rf	3	0	1	0	1	0	2	0	0
Cary, Elliott cf	1	0	1	0	0	0	0	0	0	Morgan, Joey c	4	0	2	0	0	2	7	1	1
Harrison, KJ 1b	5	1	2	0	0	2	12	1	0	MacIver, Willie 3b	4	0	0	1	0	0	2	0	0
Larnach, Trevor dh	4	0	1	1	1	1	0	0	0	Naff, John 1b	4	0	0	0	0	2	10	0	3
Grenier, Cadyn ss	2	1	1	1	2	0	1	3	2	Kahle, Nick dh	4	0	0	0	0	1	0	0	0
Anderson, Jack rf	5	1	1	1	0	2	0	0	3	Jordan, Levi 2b	4	1	1	0	0	1	2	3	0
Gretler, Michael 3b	5	1	2	1	0	1	2	3	3	Brady, K.J. If	2	0	1	0	1	0	1	1	0
Rutschman, Adley c	4	0	3	1	0	0	6	1	0	London, Kyle ph	0	0	0	0	1	0	0	0	0
Fehmel, Bryce p	0	0	0	0	0	0	1	0	0	Nierenberg, Leo p	0	0	0	0	0	0	0	0	0
Eisert, Brandon p	0	0	0	0	0	0	0	0	0	Ecklebarger, B. p	0	0	0	0	0	0	0	1	0
Hickey, Mitch p	0	0	0	0	0	0	0	0	0	Jones, Jordan p	0	0	0	0	0	0	0	3	0
Mulholland, Jake p	0	0	0	0	0	0	0	1	0	Micheles, Chris p	0	0	0	0	0	0	0	0	0
Totals	37	5	15	5	4	6	27	11	12	Hardy, Alex p	0	0	0	0	0	0	0	0	0
										Totals	34	2	9	2	3	7	27	13	9

Score by Innings 123 456 789 R H E Oregon State 1 0 0 2 0 0 1 1 0 **5 15 0** 0 0 0 0 1 1 0 0 1 0 **2 9 1** Washington

E - Jordan(1). DP - OSU 1; Washington 2. LOB - OSU 12; Washington 9. 2B - Cary(2); Grenier(3); Gretier(6); Rutschman(4); Meggs(11); Hubbs(8); Brady(4). HBP - Madrigal. SH - Madrigal(4). SF - Grenier(3); Graffanino(2). SB - Donahue(4).

regon State	ip	h	r	er	bb	50	ab	bf	np
nel, Bryce	6.2	6	1	1	2	5	24	27	106
ert, Brandon	0.1	1	1	1	0	0	2	2	9
key, Mitch	1.0	1	0	0	0	2	4	4	18
holland, Jake	1.0	1	0	0	1	0	4	5	13

Win - Fehrmel (4-1). Loss - Nierenberg (1-2). Save - Mulholland (4).
WP - Jones, J. (3). HBP - by Jones, J. (Madrigal). Inherited runners/scored: Eisert 1/0; Hickey 1/1; Ecklebarger 2/0; Micheles, C. 1/0; Hardy 1/0. Pitches/strikes: Fehrmel 16/71; Eisert 5/71; Eisert

Umpires - HP: Shawn Rakos 1B: Kendall Snyder 2B: Will Thornwell 3B: Scott Letendre Start: 4:05 pm Time: 3:28 Attendance: 2478 Weather: Overcast and April showers

Eisert faced 1 batter in the 8th.

Micheles, C. faced 1 batter in the 9th

2017 Oregon State Baseball #1 Oregon State at #30 Washington Apr 15, 2017 at Seattle, Wash. (Husky Ballpark)

Washington 0 (20-14.7-5)

oregon blate b (b	/-		-,							1100111gton 0 (10	, -		'						
Player	ab	r	h	rbi	bb	so	ро	а	lob	Player	ab	r	h	rbi	bb	50	ро	а	lob
Madrigal, Nick 2b	3	0	0	1	1	0	1	7	0	Graffanino, AJ ss	4	0	2	0	0	0	2	3	0
Kwan, Steven If	4	0	3	2	0	0	2	0	0	Meggs, Jack cf	4	0	0	0	0	2	4	0	1
Donahue, Christian dh	4	0	0	0	0	2	0	0	3	Hubbs, MJ rf	4	0	1	0	0	1	0	0	0
Harrison, KJ 1b	4	0	1	0	0	0	11	0	1	Morgan, Joey c	3	0	1	0	1	2	4	0	1
Gretler, Michael 3b	4	0	2	0	0	0	0	2	0	London, Kyle pr	0	0	0	0	0	0	0	0	0
Larnach, Trevor rf	2	0	0	0	0	0	0	0	0	Baird, Ben 3b	0	0	0	0	0	0	0	0	0
Anderson, Jack ph/rf	2	1	1	0	0	1	0	0	0	MacIver, Willie 3b/c	4	0	0	0	0	1	3	1	3
Grenier, Cadyn ss	4	1	0	0	0	1	2	1	1	Kahle, Nick dh	2	0	1	0	2	0	0	0	0
Rutschman, Adley c	3	1	0	0	1	1	7	2	1	Hassell, Jaden pr	0	0	0	0	0	0	0	0	0
Cary, Elliott cf	3	0	1	0	1	0	4	0	0	Matuszak, Gage 1b	3	0	1	0	0	0	9	1	0
Thompson, Jake p	0	0	0	0	0	0	0	1	0	Cushing, Josh ph	1	0	0	0	0	1	0	0	0
Hickey, Mitch p	0	0	0	0	0	0	0	0	0	Jordan, Levi 2b	4	0	1	0	0	1	1	1	0
Mulholland, Jake p	0	0	0	0	0	0	0	0	0	Brady, K.J. If	3	0	0	0	1	1	3	0	4
Totals	33	3	8	3	3	5	27	13	6	DeMers, Joe p	0	0	0	0	0	0	0	3	0
										Minier, Greg p	0	0	0	0	0	0	1	0	0
										Totals	32	0	7	0	4	9	27	9	9

core by Innings	1	2	3	4	5	6	7	8	9	R	н	_E	
regon State	0	0	0	0	0	0	3	0	0	3	8	0	
/ashington	0	0	0	0	0	0	0	0	0	0	7	0	

DP - OSU 2; Washington 2. LOB - OSU 6; Washington 9. 2B - Kwan(1); Hubbs(9). SB - Graffanino(1).

Oregon State	ip	h	r	er	bb	50	ab	bf	np	Washington	ip	h	r	er	bb	so	ab	bf	np
Thompson, Jake	7.2	6	0	0	3	8	27	30	108	DeMers, Joe	6.1	7	3	3	2	1	24	26	96
Hickey, Mitch	0.0	0	0	0	1	0	0	1	6	Minier, Greg	2.2	1	0	0	1	4	9	10	36
Mulholland, Jake	1.1	1	0	0	0	1	5	5	20										

Win - Thompson (8-0). Loss - DeMers (3-3). Save - Mulholland (5).

Inherited runners/scored: Hickey 2/0; Mulholland 3/0; Minier 3/3. Pitches/strikes: Thompson 108/72; Hickey 6/2; Mulholland 20/14; DeMers 96/59; Minier 36/26.

Umpires - HP: Kendall Snyder 1B: Will Thornwell 2B: Scott Letendre 3B: Shawn Rakos Start: 2:05 pm Time: 3:02 Attendance: 2690 Weather: Cloudy

Hickey faced 1 batter in the 8th.

<u>s</u>

Oregon State 3 (30-2.14-1)

5 College World Series Appearances: 1952, 2005, 2006, 2007, 2013 | 6 NCAA Super Regional Appearances: 2005, 2006, 2007, 2011 2013, 2017

17 NCAA Regional Appearances: 1952, 1962, 1963, 1983, 1985, 1986, 2005, 2006, 2007, 2009, 2010, 2011, 2012, 2013, 2014, 2015, 2017

Twitter.com/BeaverBaseball Instagram.com/BeaverBaseball Facebook.com/OregonStateBaseball

2017 OREGON STATE BASEBALL

BOX SCORES

Player Madrigal, Nick ss		ab 5	r	<u>h</u> 1	0		so	ро 0		10b 2	Player Stephens, Brett If	at				bb		ро ()	a 0	lol (
Madrigal, Nick ss Kwan, Steven rf/lf		4	2		0	-	0	0		0	Ydens, Jeremy ph/lf		0		0	-	0	0	0	0
Harrison, KJ 1b		4	0		1		2	9	-	0	Amaral, Daniel cf	4			0		3	1	0	č
Larnach, Trevor dh		3	0		1	_	2	0	-	2	Bouchard, Sean 1b		0		0		0	8	1	č
Jones, Preston pr		0	0		0		0	0		2	Cuellar, Kyle dh	3			0		1	0	0	- 1
Malone, Tyler dh		0	0	-	0		0	0		0	Strumpf, Chase 2b	4		-	0	-	1	2	3	ć
		0	1		0	_	0	0	-	0		4	-		0	-	1	_	0	
Atwood, Andy pr Gretler, Michael 3b		5	0	-	1		1	1		0	Toglia, Michael rf Stronach, Jack 3b		0		0		1	2	1	ć
		2			1		1	0		0		1	-		2	0	-	0	1	
Donahue, Christian If			0	-	-	-	1	4	-	0	Kern, Nick ph	-	-		2	-	0	0	-	
Anderson, Jack rf		1	0	1	1		0	4		3	Hirabayashi, Jake 3b	C 4	-		0		1	4	0	(
Grenier, Cadyn 2b		-	-	-	-					-	Kreidler, Ryan ss					-	-		_	
Rutschman, Adley c		4	0	0	0		2	13		3 0	Johns, Gavin c	2	0		0		0	10	0	(
Cary, Elliott cf		3	1 0		-		1		1		Clarke, Zander ph	-	-	-	-	-	0		0	ć
Heimlich, Luke p					0	-	-	-	-	-	McInerny, Will c	-	-	0		-	-	-	3	
Verburg, Mitchell p		0	0	0	0	0	0	-	0	0	Canning, Griffin p	C			0		0	0	3	(
Mulholland, Jake p		0 34	0	0	0		13	0	12		Gadsby, Brian p	C	-		0		0	0	2	
Totals		34	4	8	4	8	13	30	12	10	Scheidler, Nick p	-	-	-	-	-	-	-	~	
											Walker, Matt p Bird, Jake p	C	-	-	0	-	0	0	0	(
		_	_			_	_	_			Totals	33	2	4	2	4	12	30	12	
Score by Innings Oregon State	0	2	3			5 (1 (7 0			<u>0 R H E</u> 2 4 8 1									
UCLA	-	0				0 0			0		2 4 8 1 0 2 4 1									
OCEA	0	0	0		0	0 1	,	0	0	2										
		1 - 0 h	Grer	er	2(5 bb		3 - / ab	Ama bf	ral(1 np			. 3B - To ip 7.0	-			bb :		b b 5 29		1 p 21
Kern(1). HBP - Strona Oregon State	ip 7.1	2	υ		~	0	2	2	7		Gadsby, Brian	1.1	0	0	0	2	0	2 !	5	20
Kern(1). HBP - Strona Oregon State Heimlich, Luke					0		7	8	34		Scheidler, Nick	0.1	0	0	0	1	0	1 3	2	7
Kern(1). HBP - Strona Oregon State Heimlich, Luke Verburg, Mitchell	7.1	0	0	0		2							~	0	0	0	1	1 :		4
Kern(1). HBP - Strona Oregon State Heimlich, Luke Verburg, Mitchell	7.1 0.2	0	0	0		2	<i>'</i>				Walker, Matt	0.1	U			~	~		,	30
E - Gretler(3); Boucha Kern(1). HBP - Strona Oregon State Heimlich, Luke Verburg, Mitchell Mulholland, Jake	7.1 0.2	0	0	0		2	<i>'</i>				Walker, Matt Bird, Jake	0.1 1.0			2	2	2	5		50

2017 Oregon State Baseball
#1 Oregon State at UCLA
Apr 23, 2017 at Los Angeles, Calif. (Jackie Robinson Std.)

UCLA 1 (18-18,10-8 Pac-12)

Oregon State 2 (32-3,16-2 Pac-12)

Player	ab	r	h	rbi	bb	so	ро	а	lob	Player	ab	r	h	rbi	bb	so	DO	а	lob
Madrigal, Nick 2b	4	1	1	0	0	0	2	3	1	Stephens, Brett If	2	0	0	0	0	0	2	0	0
Kwan, Steven rf/lf	3	0	2	0	1	0	2	0	0	Amaral, Daniel cf	4	0	0	0	0	1	4	0	0
Malone, Tyler dh	3	0	0	1	0	1	0	0	0	Bouchard, Sean 1b	3	1	1	0	1	1	7	2	1
Harrison, KJ 1b	3	0	0	0	1	0	8	1	1	Cuellar, Kyle dh	3	0	0	0	0	0	0	0	1
Rutschman, Adley c	2	1	1	0	2	1	5	0	2	Strumpf, Chase 2b	4	0	2	0	0	0	3	2	0
Gretler, Michael 3b	3	0	1	1	0	0	0	0	1	Hirabayashi, Jake pr	0	0	0	0	0	0	0	0	0
Donahue, Christian If	1	0	0	0	1	0	1	0	0	Toglia, Michael rf	2	0	0	0	1	0	1	0	0
Atwood, Andy ph/lf	1	0	0	0	0	1	0	0	0	Kern, Nick ph	1	0	0	0	0	1	0	0	0
Grenier, Cadyn ss	3	0	0	0	0	2	4	4	1	Stronach, Jack 3b	3	0	1	1	0	0	1	1	0
Cary, Elliott cf	2	0	0	0	0	1	3	0	0	Clarke, Zander ph	1	0	1	0	0	0	0	0	0
Anderson, Jack ph/rf	2	0	0	0	0	0	2	0	1	Kreidler, Ryan ss	3	0	0	0	1	0	3	4	3
Thompson, Jake p	0	0	0	0	0	0	0	2	0	Johns, Gavin c	3	0	1	0	0	1	5	0	0
Engelbrekt, Max p	0	0	0	0	0	0	0	0	0	Godin, Curtis pr	0	0	0	0	0	0	0	0	0
Verburg, Mitchell p	0	0	0	0	0	0	0	0	0	McInerny, Will c	0	0	0	0	0	0	1	0	0
Mulholland, Jake p	0	0	0	0	0	0	0	0	0	Ydens, Jeremy ph	1	0	0	0	0	1	0	0	3
Tweedt, Sam p	0	0	0	0	0	0	0	0	0	Olsen, Jon p	0	0	0	0	0	0	0	0	0
Hickey, Mitch p	0	0	0	0	0	0	0	0	0	Scheidler, Nick p	0	0	0	0	0	0	0	0	0
Eisert, Brandon p	0	0	0	0	0	0	0	0	0	Burke, Scott p	0	0	0	0	0	0	0	0	0
Totals	27	2	5	2	5	6	27	10	7	Bird, Jake p	0	0	0	0	0	0	0	0	0
										Totals	30	1	6	1	3	5	27	9	8

Score by Innings Oregon State UCLA R H 2 5 1 6 4 5 6 0 0 0 0 0 0 7 8 9 0 1 1 1 0 0 0 0 0

E - Gretler(4). DP - OSU 2; UCLA 1. LOB - OSU 7; UCLA 8. 2B - Madrigal(14); Rutschman(5); Stronach(7). HBP Stephens. SH - Gretler(2); Atwood(1); Grenier(6); Stephens(6); Cuellar(1). SF - Malone(1). SB - Kwan 2(6).

Oregon State	ip	h	r	er	bb	so	ab	bf	np		UCLA	ip	h	r	er	bb	so	ab	bf	n
Thompson, Jake	7.0	3	1	1	2	3	22	26	105	;	Olsen, Jon	6.1	2	0	0	4	4	18	24	9
Engelbrekt, Max	0.1	1	0	0	0	0	1	2	5		Scheidler, Nick	0.1	0	0	0	0	1	1	1	
Verburg, Mitchell	1.0	1	0	0	0	0	4	4	15		Burke, Scott	0.2	2	1	1	0	0	4	4	1
Mulholland, Jake	0.1	0	0	0	0	1	1	1	e		Bird, Jake	1.2	1	1	0	1	1	4	7	2
Tweedt, Sam	0.0	1	0	0	0	0	1	1	- 2	2										
Hickey, Mitch	0.0	0	0	0	1	0	0	1	4											
Eisert, Brandon	0.1	0	0	0	0	1	1	1	5	;										

Win - Verburg (1-0), Loss - Bird (4-2), Save - Eisert (1),

Win Verbuig (120): Loss - bail (42): Jose - Lisk (1): WP - Bird(3), HBP - by Thompson (Stephens). BK - Scheidler(2). PB - McInemy(1). Inherited runners/scored: Verburg 1/0; Mulholland 1/0; Tweedt 1/0; Hickey 2/0; Eisert 3/0; Scheidler 1/0; Burke 1/0; Bird 2/1. Pitches/strikes: Thompson 105/64; Engelbrekt 5/4; Verburg 15/8; Mulholland 6/3; Tweedt 2/2; Hickey 4/0; Eisert 5/3; Olsen 96/58; Scheidler 4/3; Burke 12/8; Bird 2/8/15.

Umpires - HP: Ramon Armendariz 1B: Shawn Rakos 2B: Adam Dowdy 3B: Travis Katzenmeier Start: 1:02 p.m Time: 3:18 Attendance: 1377 Weather: 70's, clear Tweedt faced 1 batter in the 9th. Hickey faced 1 batter in the 9th.

Apr	22,	2	01	7						State at UCLA s, Calif. (Jackie Ro	obii	าร	on	St	:d.))			
Oregon State 1 (31-	-3,1	5-	2 F	ac	-12)				UCLA 7 (18-17,10-	7 Pa	c- 1	12)						
Player	ab	r	h	rbi	bb	50	ро	а	lob	Player	ab	r	h	rbi	bb	50	ро	а	lob
Madrigal, Nick 2b	4	0	1	1	0	1	2	1	1	Stephens, Brett If	4	2	3	0	1	0	2	0	0
Kwan, Steven If/cf	4	0	0	0	0	1	5	0	0	Amaral, Daniel cf	3	0	1	0	0	1	5	0	0
Harrison, KJ 1b	4	0	0	0	0	2	8	1	1	Bouchard, Sean 1b	5	1	2	3	0	1	8	1	5
Gretler, Michael 3b/c	4	0	1	0	0	1	2	1	0	Cuellar, Kyle dh	4	1	1	0	1	1	0	0	0
Grenier, Cadyn ss	2	0	1	0	1	0	0	4	0	Strumpf, Chase 2b	2	0	0	1	0	0	0	5	1
Larnach, Trevor ph	1	0	0	0	0	1	0	0	0	Toglia, Michael rf	4	1	1	0	0	1	0	0	0
Anderson, Jack rf	3	0	0	0	0	1	1	0	2	Stronach, Jack 3b	4	0	1	2	0	0	1	0	2
Malone, Tyler ph	0	0	0	0	1	0	0	0	0	Kreidler, Ryan ss	4	1	1	1	0	0	1	3	1
Taylor, Zak dh	3	0	1	0	0	2	0	0	1	Johns, Gavin c	3	1	2	0	1	0	9	1	0
Cary, Elliott ph	1	0	0	0	0	0	0	0	1	Ceja, Moises p	0	0	0	0	0	0	1	0	0
Rutschman, Adley c	2	0	1	0	0	1	2	0	0	Scheidler, Nick p	0	0	0	0	0	0	0	0	0
Armstrong, Andy 3b	1	0	0	0	0	0	0	0	0	Burke, Scott p	0	0	0	0	0	0	0	0	0
Atwood, Andy cf	2	0	0	0	0	0	3	0	0	Totals	33	7	12	7	3	4	27	10	9
Donahue, Christian ph/lf	1	1	0	0	0	1	0	0	0										
Fehmel, Bryce p	0	0	0	0	0	0	0	1	0										
Gambrell, Grant p	0	0	0	0	0	0	1	1	0										
Tweedt, Sam p	0	0	0	0	0	0	0	0	0										
Totals	32	1	5	1	2	11	24	9	6										

2017 Oregon State Baseball

Score by Innings	1	2	3	4	5	6	7	8	9	R	н	E
Oregon State	0	0	0	0	0	0	0	1	0	1	5	C
UCLA	4	2	1	0	0	0	0	0	х	7	12	1

E - Kreidler(6). DP - UCLA 1. LOB - OSU 6; UCLA 9. 2B - Madrigal(13); Gretler(8); Bouchard(12); Toglia(4); ronach(6). HR - Kreidler(2). HBP - Strumpf. SH - Amaral 2(4). SF - Strumpf(4).

Oregon State	ip	h	r	er	bb	50	ab	bf	np	UCLA ip	h	r	er	bb	50	ab	bf
Fehmel, Bryce	1.1	7	6	6	0	0	8	11	34	Ceja, Moises 6.0	4	0	0	1	6	22	23
Gambrell, Grant	5.2	5	1	1	3	3	22	26	101	Scheidler, Nick 1.0	0	0	0	0	1	2	2
Tweedt, Sam	1.0	0	0	0	0	1	3	3	12	Burke, Scott 2.0	1	1	1	1	4	8	9

Win - Ceja (2-3). Loss - Fehmel (4-2). Save - None. WP - Burke(6). HBP - by Gambrell (Strumpf). PB - Johns(1). Inherited runners/scored: Gambrell 2/2; Scheidler 1/0. Pitches/strikes: Fehmel 34/23: Gambrell 101/61: Tweedt 12/8: Ceia 96/60: Scheidler 10/6: Burke 37/26.

Umpires - HP: Travis Katzenmeier 1B: Ramon Armendariz 2B: Shawn Rakos 3B: Adam Dowdy Start: 6:02 p.m Time: 3:07 Attendance: 1475 Weather: 70's, clear Cegia faced 1 batter in the 7th.

2017 Oregon State Baseball USC at #1 Oregon State Apr 28, 2017 at Corvallis, Ore. (Goss Stadium)

USC 1 (18-21,5-11 Pac-12) Oregon State 3 (33-3,17-2 Pac-12)

 ab
 r
 h
 bb
 so
 po
 a
 lob

 3
 0
 0
 0
 1
 1
 0
 2
 0

 1
 0
 0
 0
 0
 0
 0
 0
 0
 1
 0
 2
 0

 4
 0
 0
 0
 0
 0
 1
 1
 0
 0
 0

 2
 1
 0
 0
 0
 1
 1
 0
 0
 0
 1
 1
 0
 0
 0
 1
 1
 0
 1
 1
 0
 0
 1
 1
 0
 1
 1
 0
 0
 1
 1
 0
 1
 1
 0
 1
 1
 0
 1
 1
 0
 1
 1
 1
 1
 1
 0
 1
 1
 0
 1
 1
 0
 1
 1
 1
 1
 1
 1
 1
 1
 1</ Player Madrigal, Nick 2b Kwan, Steven cf/lf
 ab
 r
 h
 bb
 so
 po
 a
 lob

 4
 1
 2
 0
 0
 0
 2
 1
 2

 3
 0
 2
 0
 0
 0
 3
 0
 2

 3
 0
 1
 0
 1
 0
 0
 0
 0
 Player Acosta, Matthew If Dubb, Stephen ph Nootbaar, Lars 1b Larnach, Trevor dh Dempster, Corey rf Harrison, KJ 1b Anderson, Jack rf Gretler, Michael 3b Rutschman, Adley c Grenier, Cadyn ss Rios, Frankie ss Perez, Brandon 2b Carrillo, Adalberto 3b 3 0 1 1 1 1 2 1 0 0 1 1 0 0 0 0 1 0 0 Perez, Cris c Paulson, Dillon dh 1 Donahue, Christian If Moya, Christian cf Stubbs, CJ p Wegman, Brad p Totals Cary, Elliott cf Heimlich, Luke p Mulholland, Jake p 2 1 0 0 0 26 1 1 1 1 7 24 13 Rasmussen, Drew p 0 0 0 0 0 0 0 0 0 Totals 29 3 9 1 5 4 27 10 <u>s</u>

Score by Innings	1	2	3	4	5	6	7	8	9	R	н	E	
JSC	0	1	0	0	0	0	0	0	0	1	1	1	
Dregon State	0	2	0	0	0	0	0	1	х	3	9	0	

E - Stubbs, C.(1). LOB - USC 2; OSU 10. 2B - Kwan(2); Harrison(9). HBP - Paulson, D.; Madrigal. SH - Carrillo, A.(3); Perez, C.(3); Kwan(7); Gretler(3).

-																		
SC	ip	h	r	er	bb	50	ab	bf	np	Oregon State ip	h	r	er	bb	50	ab	bf	
tubbs, CJ	7.0	7	2	1	4	4	25	31	117	Heimlich, Luke 8.0	1	1	1	1	7	23	27	
Vegman, Brad	1.0	2	1	1	1	0	4	6	25	Mulholland, Jake 0.1	0	0	0	0	0	1	1	
										Rasmussen, Drew 0.2	n	0	0	0	0	2	2	

Win - Heimlich (6-1). Loss - Stubbs, C. (0-3). Save - Rasmussen (1). HBP - by Heimlich (Paulson, D.); by Stubbs, C. (Madrigal). Inherited runners/scored: None. Pitches/strikes: Stubbs, C. 117/69; Wegman, B. 25/13; Heimlich 107/64; Mulholland 6/3; Rasmussen 10/6.

Umpires - HP: William V.Raaphorst 1B: Heath Jones 2B: Randy Sutton 3B: Eric Petersen Start: 5:35pm Time: 2:26 Attendance: 3367 Weather: 60 Degrees, Mostly Sunny

2006 & 2007 NATIONAL CHAMPIONS • 2013, 2014, 2017 PAC-12 CHAMPIONS • 2005, 2006 PAC-10 CHAMPIONS 5 College World Series Appearances: 1952, 2005, 2006, 2007, 2013 | 6 NCAA Super Regional Appearances: 2005, 2006, 2007, 2011 2013, 2017

17 NCAA Regional Appearances: 1952, 1962, 1963, 1983, 1985, 1986, 2005, 2006, 2007, 2009, 2010, 2011, 2012, 2013, 2014, 2015, 2017

BOX SCORES

2017 Oregon State Baseball USC at #1 Oregon State Apr 29, 2017 at Corvallis, Ore. (Goss Stadium)

USC 7 (19-21,6-11	Pac	-12	2)							Oregon State 5 (3	3-4,1	7-	3 P	ac	-12)			
Player	ab	r	h	rbi	bb	50	ро	a	lob	Player	ab	r	h	rbi	bb	50	ро	a	lob
Acosta, Matthew If	6	0	0	0	0	2	0	0	2	Madrigal, Nick 2b	4	0	1	0	0	0	2	4	2
Nootbaar, Lars cf/1b	4	0	0	0	1	1	6	0	0	Donahue, Christian If	3	1	2	1	2	0	3	0	0
Dempster, Corey rf	5	0	1	1	0	1	3	0	0	Larnach, Trevor dh	3	1	1	1	1	1	0	0	0
Rios, Frankie ss	5	2	1	0	0	0	4	5	1	Harrison, KJ 1b	4	0	0	1	0	0	7	1	4
Perez, Brandon 2b	4	3	3	0	1	0	3	4	0	Anderson, Jack rf	5	0	2	1	0	1	1	1	0
Carrillo, Adalberto 3b	3	0	1	0	0	1	0	1	0	Gretler, Michael 3b	4	1	2	1	1	1	1	1	0
Paulson, Dillon 1b	4	0	1	3	0	0	6	1	0	Rutschman, Adley c	5	0	1	0	0	0	7	2	2
Pritchard, Tyler pr	0	0	0	0	0	0	0	0	0	Grenier, Cadyn ss	3	0	1	0	0	2	2	1	0
Moya, Christian cf	0	0	0	0	1	0	1	0	0	Cary, Elliott cf	3	2	0	0	1	1	6	0	0
Perez, Cris c	3	1	2	2	2	0	7	0	2	Fehmel, Bryce p	0	0	0	0	0	0	0	0	0
Edson, David dh	3	1	2	1	0	1	0	0	2	Gambrell, Grant p	0	0	0	0	0	0	0	0	0
Dubb, Stephen ph/dh	2	0	0	0	0	0	0	0	2	Eisert, Brandon p	0	0	0	0	0	0	0	0	0
Clarke, Chris p	0	0	0	0	0	0	0	0	0	Verburg, Mitchell p	0	0	0	0	0	0	0	1	0
Lunn, Connor p	0	0	0	0	0	0	0	0	0	Mulholland, Jake p	0	0	0	0	0	0	1	0	0
Manning, Austin p	0	0	0	0	0	0	0	0	0	Totals	34	5	10	5	5	6	30	11	8
Totals	39	7	11	7	5	6	30	11	9										

Score by Innings 7 8 9 10 4 5 6 0 0 1 2 1 0 0 1 0 2 **7 11 1** 0 0 1 1 2 1 0 0 0 0 **5 10 1** USC Oregon State

E - Dempster, C.(4); Grenier(6). DP - USC 3. LOB - USC 9; OSU 8. 28 - Dempster, C.(11); Carrillo, A.(6); Perez, C.(6); Anderson(2). HR - Gretler(1). HBP - Carrillo, A.; Grenier. SH - Carrillo, A.(4); Madrigal(5). SF - Larnach(3); Harrison(3). CS - Nootbaar, L(4).

USC	ip	h	r	er	bb	50	ab	bf	n	p.	Oregon State	ip	h	r	er	bb	50	ab	bf	np
Clarke, Chris	4.1	8	4	4	2	0	18	23	8	1	Fehmel, Bryce	5.0	6	4	2	1	2	20	22	84
Lunn, Connor	3.2	1	1	1	3	4	10	14	5	9	Gambrell, Grant	0.2	1	0	0	1	0	3	4	12
Manning, Austin	2.0	1	0	0	0	2	6	6	2	8	Eisert, Brandon	1.2	1	1	1	1	2	7	8	46
											Verburg, Mitchell	0.1	0	0	0	1	0	0	1	5
											Mulholland, Jake	2.1	3	2	2	1	2	9	11	38

Win - Manning, A. (2-1). Loss - Mulholland (5-1). Save - None. HBP - by Clarke, C. (Grenier); by Fehmel (Carrillo, A.). BK - Clarke, C.(2). Inherited runners/scored: Lunn, C. 1/0; Eisert 2/0; Verburg 2/0; Mulholland 2/0. Pitches/strikes: Clarke, C. 81/51; Lunn, C. 59/34; Manning, A. 28/19; Fehmel 84/53: Gambrell 12/7: Eisert 46/32: Verburg 5/1: Mulholland 38/23.

Umpires - HP: Heath Jones 1B: Randy Sutton 2B: Fric Petersen 3B: William V. Raanhorst Start: 1:35pm Time: 3:49 Attendance: 3420 Weather: 64 Degrees, Sunny

2017 Oregon State Baseball USC at #1 Oregon State Apr 30, 2017 at Corvallis, Ore. (Goss Stadium)

Player	ab	r	h	rbi	bb	50	ро	а	lob	Player	ab	r	h	rbi	bb	so	ро	а	lo
Acosta, Matthew If/rf	4	0	2	0	0	1	0	0	0	Madrigal, Nick 2b	4	3	2	1	1	0	1	1	
Nootbaar, Lars cf/lf	4	0	0	0	0	0	4	0	1	Kwan, Steven cf/lf	2	1	1	1	3	0	2	0	
Dempster, Corey rf	3	0	0	0	0	3	1	0	0	Larnach, Trevor dh	3	1	1	1	1	0	0	0	
Moya, Christian cf	1	0	0	0	0	1	1	0	0	Harrison, KJ 1b	4	1	2	3	0	1	6	1	
Rios, Frankie ss	3	0	1	0	1	1	2	3	1	Mendazona, George ph/3b	0	0	0	1	0	0	0	0	
Perez, Brandon 2b	3	0	0	0	0	2	2	2	0	Anderson, Jack rf	4	1	1	1	1	0	4	0	
Sabol, Blake ph	0	0	0	0	1	0	0	0	0	Gretler, Michael 3b	3	1	1	0	1	0	0	0	
Carrillo, Adalberto 3b	4	1	2	0	0	0	0	1	1	Malone, Tyler ph	1	0	0	0	0	0	0	0	
Paulson, Dillon 1b	4	0	1	1	0	1	10	1	1	Taylor, Zak 1b	0	0	0	0	0	0	1	0	
Perez, Cris c	4	0	0	0	0	2	4	1	2	Donahue, Christian If	1	0	0	0	1	1	0	0	
Edson, David dh	1	0	0	0	0	1	0	0	0	Cary, Elliott cf	1	0	0	0	0	1	0	0	
Shockey, Brady ph/dh	2	0	0	0	0	1	0	0	1	Rutschman, Adley c	4	1	1	2	0	1	11	2	
Crouse, Marrick p	0	0	0	0	0	0	0	0	0	Grenier, Cadyn ss	3	1	0	0	1	0	1	1	
Wegman, Brad p	0	0	0	0	0	0	0	0	0	Thompson, Jake p	0	0	0	0	0	0	1	0	
Dyrda, Bryce p	0	0	0	0	0	0	0	0	0	Verburg, Mitchell p	0	0	0	0	0	0	0	0	
Larson, Brock p	0	0	0	0	0	0	0	1	0	Engelbrekt, Max p	0	0	0	0	0	0	0	0	
Totals	33	1	6	1	2	13	24	9	7	Totals	30	10	9	10	9	4	27	5	

USC 0 0 0 0 0 0 0 0 1 0 0 **1 6 0** 2 0 0 0 1 1 0 6 X **10 9 0** Oregon State

DP - USC 1. LOB - USC 7; OSU 8. 2B - Acosta, M.(4); Carrillo, A. 2(8); Madrigal(15); Harrison(10). HR -Harrison(4). HBP - Larnach; Mendazona. SH - Donahue(4). SB - Madrigal(10); Gretler(1).

USC	ip	h	r	er	bb	50	ab	bf	np	Oregon State ip	h	r	er	bb	so	ab	bf	np
Crouse, Marrick	5.0	5	4	4	4	2	18	22	79	Thompson, Jake 8.0	5	1	1	1	11	29	30	117
Wegman, Brad	1.0	0	0	0	1	0	2	4	15	Verburg, Mitchell 0.1	1	0	0	1	0	2	3	14
Dyrda, Bryce	1.2	4	6	6	3	2	9	13	59	Engelbrekt, Max 0.2	0	0	0	0	2	2	2	12
Larson, Brock	0.1	0	0	0	1	0	1	3	12									

Win - Thompson (9-0). Loss - Crouse, M. (2-6). Save - None.
WP - Crouse, M.(4); Verburg(1). HBP - by Dyrda, B. (Lamach); by Larson, B. (Mendazona). BK - Crouse, M.(1).
Inherited runners/scored: Wegman, B. 10; Larson, B. 3/2; Engelbrekt 2/0. Pitches/strikes: Crouse, M. 79/38;
Wegman, B. 15/8; Dyrda, B. 59/32; Larson, B. 12/4; Thompson 117/78; Verburg 14/7; Engelbrekt 12/7.

Umpires - HP: Randy Sutton 1B: Eric Petersen 2B: William V. Raaphorst 3B: Heath Jones Umpires - HP: Kandy Sutton 18: Eric Petersen Start: 1:05pm Time: 3:12 Attendance: 3351 Weather: 59 Degrees, Sunny Crouse, M. faced 2 batters in the 6th.

2017 Oregon State Baseball Oregon at #1 Oregon State May 02, 2017 at Corvallis, Ore. (Goss Stadium)

Oregon 1 (25-15)

Oregon 1 (25-15)										Oregon State 4 (35	5-4)								
Player	ab	r	h	rbi	bb	50	ро	a	lob	Player	ab	r	h	rbi	bb	50	ро	а	lob
Kasser, Kyle ss	3	0	0	0	0	1	1	3	0	Madrigal, Nick 2b	3	0	0	1	0	1	1	1	2
Bennett, Jake cf	4	0	0	0	0	0	1	0	0	Kwan, Steven cf/lf	3	1	1	0	1	0	4	0	2
Steer, Spencer 3b	4	0	0	0	0	1	1	0	0	Larnach, Trevor dh	4	0	1	0	0	1	0	0	0
Matthews, Gabe 1b	3	0	1	0	0	0	8	0	0	Harrison, KJ 1b	3	1	2	0	1	0	7	1	0
Dyer, Matthew rf	2	0	0	0	1	1	0	0	0	Anderson, Jack rf	2	1	1	2	1	0	1	0	0
Susnara, Tim c	3	0	0	0	0	2	5	2	0	Gretler, Michael 3b	4	0	0	0	0	2	0	1	4
Yovan, Kenyon dh	3	0	0	0	0	1	0	0	1	Donahue, Christian If	2	1	1	0	0	0	4	0	0
Travess, Taylor If	2	0	0	0	0	0	3	0	1	Cary, Elliott cf	1	0	0	0	0	1	0	0	0
Heggen, Slade ph	1	0	0	0	0	1	0	0	0	Rutschman, Adley c	4	0	2	1	0	0	8	1	0
Balta, A.J. If	0	0	0	0	0	0	0	0	0	Grenier, Cadyn ss	2	0	0	0	1	1	1	1	0
McCullough, Morgan 2b	3	1	1	0	0	1	4	4	0	Britton, Jordan p	0	0	0	0	0	0	0	1	0
Nelson, Ryne p	0	0	0	0	0	0	0	0	0	Eisert, Brandon p	0	0	0	0	0	0	1	2	0
Acuna, James p	0	0	0	0	0	0	0	0	0	Totals	28	4	8	4	4	6	27	8	8
Reta, Joe p	0	0	0	0	0	0	0	0	0										
Stiles, Cooper p	0	0	0	0	0	0	1	0	0										
Zwetsch, Connor p	0	0	0	0	0	0	0	0	0										
Warren, Brac p	0	0	0	0	0	0	0	0	0										
Totals	28	1	2	0	1	8	24	9	2										
Score by Innings	1 2	3		4	5 (5	7	8	9	<u>R H E</u>									

Oregon 0 0 0 0 0 1 0 0 0 **1 2 0** 1 0 0 2 0 0 1 0 X **4 8 0** Oregon State

DP - ORE 2. LOB - ORE 2; OSU 8. 2B - Matthews, G(7); Harrison(11). HBP - Donahue; Grenier. SH - Kasser, K(7). SF - Madrigal(2); Anderson(1). SB - Donahue 2(6); Rutschman(1).

Oregon	ip	h	r	er	bb	50	ab	bf	np	Oregon State	ip	h	r	er	bb	so	ab	bf	
Nelson, Ryne	1.0	1	1	1	2	2	3	6	27	Britton, Jordan	5.2	2	1	1	1	2	18	20	
Acuna, James	2.0	0	0	0	0	1	6	7	21	Eisert, Brandon	3.1	0	0	0	0	6	10	10	
Reta, Joe	1.0	2	2	2	2	1	4	7	27										
Stiles, Cooper	2.0	2	0	0	0	1	7	8	22										
Zwetsch, Connor	1.0	3	1	1	0	0	5	5	22										
Warren, Brac	1.0	0	0	0	0	1	3	3	12										

Win - Britton (1-0). Loss - Nelson, R (0-1). Save - Eisert (2).
WP - Nelson, R(1); Eisert(6). HBP - by Acuna, J (Donahue); by Stiles, C (Grenier). PB - Susnara, T(10). Inherited runners/scored: Eisert 1/1. PHCnes/strikes: Nelson, R 27/13; Acuna, J 21/12; Reta, J 27/15; Stiles, C 22/15; Zwetsch, C 22/13; Warren, B 12/9; Britton 72/44; Eisert 38/28.

Umpires - HP: Heath Jones 1B: Angel Campos 2B: Randy Sutton 3B: Mik Hendrickson Start: 5:35pm Time: 2:32 Attendance: 3316 Weather: 62 Degrees, Cloudy

2017 Oregon State Baseball California at #1 Oregon State May 05, 2017 at Corvallis, Ore. (Goss Stadium)

Oregon State 8 (36-4,19-3 Pac-12)

0

0

California 0 (21-22,12-10 Pac-12)

Player	ab	r	h	rbi	bb	so	ро	a	lob	Player	ab	r	h	rbi	bb	50	ро	a
Grand Pre, Preston 2b	4	0	2	0	0	1	2	2	0	Madrigal, Nick 2b	5	1	3	1	0	0	1	2
Mitchell Jr, Jeffrey rf	4	0	3	0	0	1	1	0	0	Kwan, Steven cf/lf	3	1	1	0	1	0	0	0
Vaughn, Andrew 1b	4	0	1	0	0	2	8	1	4	Harrison, KJ 1b	5	1	2	0	0	0	5	1
Karas, Denis 3b	4	0	0	0	0	3	0	3	1	Taylor, Zak 1b	0	0	0	0	0	0	1	0
Dodson, Tanner cf	4	0	1	0	0	2	2	1	0	Anderson, Jack rf	4	1	1	1	0	0	0	0
Ruff, Matt dh	3	0	0	0	1	2	0	0	0	Mendazona, George ph	1	0	0	0	0	1	0	0
Flower, Max If	3	0	0	0	0	1	3	0	1	Jones, Preston rf	0	0	0	0	0	0	0	0
Lee, Korey c	3	0	0	0	0	0	7	0	0	Larnach, Trevor dh	3	1	1	1	1	1	0	0
Eden, Cameron ss	3	0	0	0	0	2	1	3	0	Gretler, Michael 3b	4	1	3	1	0	1	0	1
Horn, Jared p	0	0	0	0	0	0	0	0	0	Donahue, Christian If	3	1	0	0	1	2	0	0
Shortridge, Aaron p	0	0	0	0	0	0	0	0	0	Cary, Elliott cf	0	0	0	0	0	0	1	0
Cosca, Jack p	0	0	0	0	0	0	0	0	0	Rutschman, Adley c	4	1	2	3	0	1	14	1
Totals	32	0	7	0	1	14	24	10	6	Grenier, Cadyn ss	3	0	0	0	1	1	4	3
										Heimlich, Luke p	0	0	0	0	0	0	1	2
										Gambrell, Grant p	0	0	0	0	0	0	0	0
										Totals	35	8	13	7	4	7	27	10

Score by Innings 1 2 3 4 5 6 7 8 9 0 R H E 0 7 0 8 13 0 California Oregon State

DP - OSU 2. LOB - CAL 6; OSU 8. 2B - Kwan(3); Rutschman(6). HBP - Kwan. SB - Madrigal(11); Harrison(6); Anderson(3); Donahue(7)

California	ip	h	r	er	bb	50	ab	bf	np	Oregon State	ip	h	r	er	bb	50	ab	bf	np
Horn, Jared	2.2	9	6	6	3	3	17	20	76	Heimlich, Luke	8.0	7	0	0	1	12	29	30	107
Shortridge, Aaron Cosca, Jack	3.1 2.0									Gambrell, Grant	1.0	0	0	0	0	2	3	3	14

Win - Heimlich (7-1). Loss - Horn (4-4). Save - None. WP - Horn 3(14); Shortridge 2(2); Heimlich(3). HBP - by Cosca (Kwan). Inherited runners/scored: Shortridge 3/0. Pitches/strikes: Horn 76/44: Shortridge 61/37: Cosca 22/15: Heimlich 107/77: Gambrell 14/9.

Umpires - HP: Angel Campos 1B: Rickey Scarbery 2B: Dan Payne 3B: Scott Letendre Start: 7:05pm Time: 2:41 Attendance: 3423 Weather: 53 Degrees, Mostly Clear

2005, 2006 PAC-10 CHAMPIONS • 2013, 2014, 2017 PAC-12 CHAMPIONS • 2006 & 2007 NATIONAL CHAMPIONS

2017 Oregon State Baseball California at #1 Oregon State May 06, 2017 at Corvallis, Ore. (Goss Stadium)

California 10 (21-2	23,	12	2-1	1	Pad	-1	2)					Ore	goı	n Sta	te 1	1 (3	7-4	,20	-3	Pa	c-1	2)			
Player		ab	r	h	rbi	bł	o so	ро	a	lo	b	Playe	r				ab	r	h	rbi	bb	50	ро	a	lob
Grand Pre, Preston 2b		4	1	2	0	0) 1	3	4		0	Madr	igal,	, Nick	2b		5	3	4	2	0	0	3	3	2
Mitchell Jr, Jeffrey rf		5	1	2	2	0) 1	1	0		0	Kwar	i, St	even (cf/lf		3	1	1	4	1	0	1	0	2
Vaughn, Andrew 1b		4	1	0	0	1	1	8	1		3	Harri	son,	KJ 15			4	1	1	2	0	0	9	1	0
Karas, Denis 3b		5	2	3	6	0	0 (0	2		0	Ande	rsor	n, Jack	rf		2	1	0	1	1	0	4	0	0
Dodson, Tanner cf/p		4	1	1	1	1	0	2	0		0	Larna	ich,	Trevo	r dh		5	0	0	0	0	2	0	0	2
Davis, Jonah dh		2	0	0	0	1	0	0	0		0	Gretl	er, I	Michae	l 3b		2	1	1	0	2	1	1	1	0
Walters, Anthony If		0	0	0	0	0	0 (0	0		0	Dona	hue	, Chris	stian I	f	3	1	0	0	0	1	1	0	0
Bock, Conner ph		1	0	0	0	0	0 (0	0		0	Car	y, El	lliott c	f		0	0	0	0	0	0	0	0	0
Hampton Jr, Lorenzo If		1	0	0	0	0	0 (0	0		0	Atw	ood	, Andy	ph/c	f	0	0	0	0	1	0	0	0	0
Eden, Cameron ss		4	1	2	1	0	0 (4	3		1	Rutso	:hm	an, Ad	ley c		3	1	0	1	1	0	3	3	0
Lee, Korey c		4	1	1	0	0	0 (4	2		1	Gren	ier,	Cadyn	SS		3	2	1	1	1	0	3	3	0
Flower, Max If/cf		3	2	2	0	0	0 (2	0		0	Fehr	nel, I	Bryce	р		0	0	0	0	0	0	1	0	0
Matulovich, Joey p		0	0	0	0	0	0 (0	0		0	Eise	ert, I	Brando	on p		0	0	0	0	0	0	0	1	0
Buckley, Andrew p		0	0	0	0	0	0 (0	0		0	Ras	mus	ssen, D	Drew	c	0	0	0	0	0	0	1	1	0
Martinez, Erik p		0	0	0	0	0	0 (0	1		0	Total	s				30	11	8	11	7	4	27	13	6
Sabouri, Arman p		0	0	0	0	0	0 (0	0		0														
Patino, Zayne p		0	0	0	0	0	0 (0	0		0														
Totals		37	10	13	10	3	3 3	24	13		5														
Score by Innings	1	2	3		4	5	6	7	8	9	R	н	Е												
California	0	0	1		3	0	0	4	2	0	10	13	1												
Oregon State	2	0	2		0	0	4	3	0	х	11	8	1												

E - Karas(7); Rutschman(3). DP - CAL 1. LOB - CAL 5; OSU 6. 2B - Grand Pre(3); Madrigal(16). HR - Karas 2(10); Dodson(3); Eden(5); Kwan(1); Harrison(5). HBP - Harrison; Anderson. SH - Grand Pre(2); Kwan(8); Anderson(4). SB - Madrigal(12). CS - Karas(2); Davis(5). Reached on CI - Flower.

lifornia	ip	h	r	er	bb	so	ab	bf	np	Oregon State	ip	h	r	er	bb	50	ab	bf
latulovich, Joey	3.1	4	4	2	2	2	12	17	60	Fehmel, Bryce	3.2	5	4	4	1	2	15	16
Suckley, Andrew	2.0	0	1	1	2	0	6	8	33	Eisert, Brandon	3.0	3	3	3	2	1	11	14
Martinez, Erik	0.1	2	3	3	1	0	3	4	18	Rasmussen, Drew	2.1	5	3	2	0	0	11	12
Sabouri, Arman	0.1	0	1	1	0	0	1	2	6									
Patino, Zayne	0.1	0	2	2	2	1	1	3	12									
Dodson, Tanner	1.2	2	0	0	0	1	7	7	18									

Win - Rasmussen (1-0), Loss - Sabouri (1-3), Save - None.

on State 6 (20 4 22 2 Rac 12)

Win - Rasmussen (1-1). Loss - Sabouri (1-3). Save - None. HBP - by Matulovich (Harrison); by Sabouri (Anderson). Cl - Rutschman. Inherited runners/scored: Buckley 2/0; Martinez 1/1; Pation 1/0; Dobaon 5/3; Eisert 1/0; Rasmussen 3/3. Pitches/strikes: Matulovich 60/37; Buckley 33/16; Martinez 18/9; Sabouri 6/3; Patino 12/4; Dodson 18/13; Fehmel 51/35; Eisert 41/23; Rasmussen 30/21.

Umpires - HP: Rickey Scarbery 1B: Dan Payne 2B: Scott Letendre 3B: Angel Campos Start: 1:35pm Time: 2:59 Attendance: 3593 Weather: SB Degrees, Mostly Sunny Sabouri faced 1 batter in the 7th.

2017 OREGON STATE BASEBALL

BOX SCORES

2017 Oregon State Baseball California at #1 Oregon State May 07, 2017 at Corvallis, Ore. (Goss Stadium)

Plaver	ab		ь	rbi	bb	e0	ро		lob	Player	ab	r	h	rbi	bb	60	po	а	lob
Grand Pre, Preston 2b	4	0	0	0	0	1	2	4	0	Madrigal, Nick 2b	4	2	1	0	0	1	1	1	2
Swift, Austen ph	1	ō	ō	ō	ō	0	0	0	ō	Kwan, Steven cf/lf	3	2	1	ō	2	0	4	0	0
Mitchell Jr. Jeffrey rf	4	0	1	1	0	1	5	1	1	Harrison, KJ 1b	4	1	1	1	1	0	9	0	0
Vaughn, Andrew 1b	4	1	2	0	0	0	11	0	0	Rutschman, Adley c	4	0	1	2	0	1	7	2	0
Karas, Denis 3b	4	0	0	0	0	1	0	4	2	Anderson, Jack rf	5	1	1	0	0	0	3	0	1
Dodson, Tanner cf	4	0	1	0	0	0	4	0	0	Grenier, Cadyn ss	2	1	1	1	1	0	1	1	2
Davis, Jonah dh	2	0	0	0	1	2	0	0	0	Atwood, Andy If	3	1	1	0	1	0	1	0	0
Ruff, Matt ph	1	0	0	0	0	0	0	0	0	Cary, Elliott cf	0	0	0	0	0	0	1	0	0
Eden, Cameron ss	4	0	2	1	0	1	0	3	1	Gretler, Michael 3b	2	1	1	1	1	0	0	4	0
Lee, Korey c	4	0	3	0	0	1	2	0	2	Armstrong, Andy dh	2	0	0	0	0	0	0	0	2
Flower, Max If	2	1	1	0	0	0	0	0	2	Malone, Tyler ph/dh	2	0	2	2	0	0	0	0	0
Hampton Jr, Lorenzo ph	1	0	0	0	0	1	0	0	0	Jones, Preston pr	0	1	0	0	0	0	0	0	0
Ladrech, Matt p	0	0	0	0	0	0	0	0	0	Thompson, Jake p	0	0	0	0	0	0	0	0	0
Cosca, Jack p	0	0	0	0	0	0	0	0	0	Verburg, Mitchell p	0	0	0	0	0	0	0	0	0
Patino, Zayne p	0	0	0	0	0	0	0	0	0	Engelbrekt, Max p	0	0	0	0	0	0	0	1	0
Martinez, Erik p	0	0	0	0	0	0	0	0	0	Totals	31	10	10	7	6	2	27	9	7
Lutz, Ian p	0	0	0	0	0	0	0	0	0										
Totals	35	2	10	2	1	8	24	12	8										

Score by Innings
 1
 2
 3
 4
 5
 6
 7
 8
 9
 R
 H

 0
 0
 0
 0
 1
 1
 0
 0
 2
 10

 1
 0
 0
 1
 5
 0
 0
 3
 X
 10
 10
 California Oregon State

E - Karas(8); Eden(11). DP - CAL 2. LOB - CAL 8; OSU 7. 2B - Mitchell(9); Vaughn(5); Dodson(13); Eden(8); Flower(5); Harrison(12); Anderson(3). 3B - Grenier(5). HBP - Madrigal; Grenier. SH - Flower(4). SF -Rutschman(4); Gretler(1). SB - Madrigal(13); Atwood(3). CS - Lee(2).

California	ip	h	r	er	bb	50	ab	bf	nj	Oregon State	ip	h	r	er	bb	so	ab	bf	np
Ladrech, Matt	4.2	7	6	6	3	0	18	24	7	Thompson, Jake	6.1	9	2	2	1	6	27	29	103
Cosca, Jack	0.0	0	1	1	2	0	0	2	10	Verburg, Mitchell	1.0	0	0	0	0	0	3	3	15
Patino, Zayne	2.1	1	0	0	0	1	7	8	3	Engelbrekt, Max	1.2	1	0	0	0	2	5	5	21
Martinez, Erik	0.1	2	3	1	1	1	3	4	2										
Lutz, Ian	0.2	0	0	0	0	0	3	3	1										

Win - Thompson (10-0). Loss - Ladrech (2-2). Save - None.
 WP - Martinez(2); Lutz(5). HBP - by Ladrech (Madrigal); by Patino (Grenier). Inherited runners/scored: Cosca 1/0;
 Patino 3/2; Lutz 1/2; Verburg 1/0. Pitches/srthkes: Ladrech 78/48; Cosca 10/2; Patino 33/22; Martinez 20/11; Lutz 11/9; Thompson 103/63; Verburg 15/8; Engelbrekt 21/15.

Umpires - HP: Dan Payne 1B: Scott Letendre 2B: Angel Campos 3B: Rickey Scarbery Start: 12:05pm Time: 3:10 Attendance: 3551 Weather: 60 Degrees, Sunny Cosca faced 2 batters in the 5th.

2017 Oregon State Baseball #1 Oregon State at Oregon May 11, 2017 at Eugene, Ore. (PK Park)

Oregon 1 (26 10 0 12 Dec 12)

Oregon State 6 (3	9-4,2	2-	31	ac	-12)				Oregon 1 (26-19,9	-13	Pa	c-1	2)					
Player	ab	r	h	rbi	bb	so	ро	а	lob	Player	ab	r	h	rbi	bb	so	ро	а	lob
Madrigal, Nick 2b	5	1	1	0	0	0	2	3	0	Kasser, Kyle ss	3	0	3	0	0	0	3	4	0
Kwan, Steven cf/lf	2	0	0	0	2	0	1	0	2	Bennett, Jake cf/rf	3	0	0	1	0	1	3	0	1
Anderson, Jack rf	4	1	2	2	1	0	2	0	0	Steer, Spencer 3b	4	0	0	0	0	1	2	1	3
Harrison, KJ 1b	5	0	1	0	0	1	7	0	4	Matthews, Gabe 1b	4	0	1	0	0	3	8	1	1
Rutschman, Adley c	5	1	3	2	0	0	10	2	1	Dyer, Matthew c	4	0	0	0	0	2	4	0	0
Larnach, Trevor dh	3	0	1	0	1	0	0	0	0	Patzlaff, Daniel dh	3	0	1	0	1	1	0	0	0
Jones, Preston pr/dh	1	1	0	0	0	0	0	0	0	Travess, Taylor If	4	1	2	0	0	1	3	0	1
Grenier, Cadyn ss	4	0	1	0	0	1	3	3	1	Stutzman, Braden rf	2	0	0	0	0	0	1	0	1
Gretler, Michael 3b	4	2	2	2	0	1	0	0	2	Nelson, Ryne ph	1	0	0	0	0	1	0	0	0
Atwood, Andy If	2	0	0	0	0	1	1	0	0	Breshears, Carson cf	0	0	0	0	0	0	0	0	0
Cary, Elliott ph/cf	2	0	1	0	0	0	0	0	0	Yovan, Kenyon ph	1	0	0	0	0	0	0	0	0
Heimlich, Luke p	0	0	0	0	0	0	1	0	0	McCullough, Morgan 2b	4	0	2	0	0	1	3	3	1
Eisert, Brandon p	0	0	0	0	0	0	0	0	0	Stringer, Cole p	0	0	0	0	0	0	0	1	0
Totals	37	6	12	6	4	4	27	8	10	Acuna, James p	0	0	0	0	0	0	0	0	0
										Stiles, Cooper p	0	0	0	0	0	0	0	1	0
										Zwetsch, Connor p	0	0	0	0	0	0	0	0	0
										Totals	33	1	9	1	1	11	27	11	8
Score by Innings	1 2	3		4	5 (5	7	8	9	<u>R H E</u>									

Oregon State 0 0 0 2 1 0 0 3 0 **6 12 0** 0 0 0 0 1 0 0 0 0 **1 9 2** Oregon

E - Kasser, K(2); Steer, S(7). DP - Oregon State 2; Oregon 3. LOB - Oregon State 10; Oregon 8. 2B - Anderson 2(5); Larnach(11); Kasser, K(7); Travess, T(4). HR - Rutschman(2); Gretler(2). HBP - Kwan; Bennett, Jak. SH - Grenier(7); Kasser, K(9). SB - Madrigal(14); Rutschman(2).

egon State	ip	h	r	er	bb	50	ab	bf	np	Oregon	ip	h	r	er	bb	so	ab	,
leimlich, Luke	6.0	7	1	1	1	7	22	25	100	Stringer, Cole	4.0	5	2	2	2	2	18	
Eisert, Brandon	3.0	2	0	0	0	4	11	11	40	Acuna, James	1.0	2	1	1	1	1	4	
										Stiles, Cooper	2.1	4	3	3	0	0	9	
										Zwetsch, Connor	1.2	1	0	0	1	1	6	

Win - Heimlich (8-1). Loss - Stringer, C (4-2). Save - Eisert (3).

Harmanian (1), Loss Johnson (1), Loss Johnson (2), Loss Johnson

Umpires - HP: Adam Dowdy 1B: Jason Venzon 2B: Travis Reininger 3B: Ryan Bleiberg

Start: 6:05 pm Time: 3:21 Attendance: 2209 Weather: Perfect for Ducks and Beavers

2017 Oregon State Baseball #1 Oregon State at Oregon May 12, 2017 at Eugene, Ore. (PK Park)

Oregon 4 (26-20,9-14 Pac-12)

Oregon State 5 (40-4,23-3 Pac-12)

Player	ab	r	h	rbi	bb	50	ро	а	lob	Player	ab	r	h	rbi	bb	50	ро	а	lob
Madrigal, Nick 2b	4	1	2	0	1	1	1	1	0	Kasser, Kyle ss/1b	5	0	1	0	0	1	2	1	1
Kwan, Steven cf/lf	4	1	1	3	0	1	5	0	2	Dyer, Matthew rf	4	1	1	0	1	0	3	0	0
Anderson, Jack rf	5	0	1	0	0	1	0	0	0	Steer, Spencer 3b	3	1	1	0	1	0	0	2	1
Harrison, KJ 1b	2	0	0	1	2	2	8	0	1	Matthews, Gabe 1b	3	1	1	0	1	1	5	2	0
Rutschman, Adley c	3	1	0	0	1	1	9	0	0	Travess, Taylor pr	0	0	0	0	0	0	0	0	0
Larnach, Trevor dh	3	0	0	0	0	2	0	0	3	Susnara, Tim c	4	1	2	1	0	2	12	1	1
Donahue, Christian If	2	0	0	0	1	0	1	0	0	Bennett, Jake cf	3	0	0	0	0	1	1	0	0
Cary, Elliott cf	1	0	0	0	0	1	1	0	0	Patzlaff, Daniel dh/ss	3	0	1	0	1	0	0	0	2
Gretler, Michael 3b	4	0	0	0	0	2	0	3	1	Balta, A.J. If	2	0	0	1	0	1	0	0	0
Grenier, Cadyn ss	2	2	1	0	2	1	2	3	0	Breshears, Carson 2b	2	0	0	0	0	1	3	2	1
Rasmussen, Drew p	0	0	0	0	0	0	0	0	0	Heggen, Slade ph	1	0	0	0	0	1	0	0	0
Britton, Jordan p	0	0	0	0	0	0	0	0	0	McCullough, Morgan 2b	1	0	0	0	0	0	1	0	0
Engelbrekt, Max p	0	0	0	0	0	0	0	0	0	Peterson, David p	0	0	0	0	0	0	0	1	0
Mulholland, Jake p	0	0	0	0	0	0	0	0	0	Warren, Brac p	0	0	0	0	0	0	0	0	0
Verburg, Mitchell p	0	0	0	0	0	0	0	0	0	Nelson, Ryne p	1	0	0	0	0	1	0	1	3
Totals	30	5	5	4	7	12	27	7	8	Totals	32	4	7	2	4	9	27	10	9

Score by Innings	1	2	3	4	5	6	7	8	9	R	н	Е
Oregon State	0	1	1	0	3	0	0	0	0	5	5	1
Oregon	1	0	0	2	0	0	0	1	0	4	7	4

E - Rutschman(4); Steer, S(8); Breshears, C 2(5); Peterson, D(4). LOB - Oregon State 8; Oregon 9. 2B -Madrigal(17); Kwan(4); Dyer, M(8). HBP - Steer, S; Balta, A. SH - Kwan(9); Larmach(1); Bennett, Jak(5). SF -Harrison(4); Balta, A(1). SB - Donahue(8). CS - Harrison(2).

Dregon State	ip	h	r	er	bb	50	ab	bf	np
Rasmussen, Drew	3.0	1	1	0	2	5	10	12	58
Britton, Jordan	0.1	1	2	2	1	0	1	3	17
Engelbrekt, Max	3.2	1	0	0	1	3	11	13	67
Mulholland, Jake	1.1	4	1	1	0	0	8	9	27
Verburg, Mitchell	0.2	0	0	0	0	1	2	3	14

Win - Engelbrekt (3-0). Loss - Peterson, D (10-3). Save - Verburg (2).
WP - Rasmussen(1): Engelbrekt 2(3); Mulholland 2(3); Peterson, D(3); Nelson, R(3). HBP - by Mulholland (Balta, A);
by Verburg (Steer, S). PB - Susnara, T(11). Inherited runners/scored: Engelbrekt 2/2; Verburg 2/0. Pitches/strikes:
Rasmussen 58/34; Britton 17/9; Engelbrekt 67/38; Mulholland 27/17; Verburg 14/7; Peterson, D 85/54; Warren, B 27/12; Nelson, R 49/30,

Umpires - HP: Jason Venzon 1B: Travis Reininger 2B: Ryan Bleiberg 3B: Adam Dowdy Start: 7:05 pm Time: 3:52 Attendance: 2834 Weather: Twin Peaks Visable Thru Haze

2006 & 2007 NATIONAL CHAMPIONS • 2013, 2014, 2017 PAC-12 CHAMPIONS • 2005, 2006 PAC-10 CHAMPIONS

BOX SCORES

2017 Oregon State Baseball #1 Oregon State at Oregon May 13, 2017 at Eugene, Ore. (PK Park)

Oregon State 1 (4	1-4	1,2	4-	3 F	Pac	-12	:)						Ore	gor	n 0 (26-21,	9-15	Pa	c-1	2)					
Player		ab	r	h	rbi	bb	50	ро	a		lob		Playe	r		ab	r	h	rbi	bb	so	ро	а	lob
Madrigal, Nick 2b		4	0	2	0	0	1	3	3	3	0		Kass	er, K	yle ss	3	0	1	0	1	0	1	5	1
Kwan, Steven cf/lf		4	0	0	0	0	0	1	C)	4		Dyer	, Ma	tthew rf	4	0	0	0	0	2	0	0	1
Anderson, Jack rf		2	0	1	0	3	0	4	C)	0		Stee	, Sp	encer 3b	4	0	0	0	0	0	0	1	0
Harrison, KJ 1b		3	0	1	0	0	0	1	C)	1		Matt	news	, Gabe 1b	4	0	0	0	0	0	11	0	1
Taylor, Zak 1b		2	0	0	0	0	2	4	C)	0		Susn	ara,	Tim c	2	0	1	0	1	0	11	0	0
Rutschman, Adley c		3	0	0	0	2	2	6	2	2	2		Benn	ett,	Jake cf	3	0	0	0	0	1	1	0	1
Donahue, Christian If		3	1	0	0	1	2	4	C)	1		Patzl	aff, I	Daniel dh	3	0	0	0	0	2	0	0	0
Atwood, Andy If		0	0	0	0	0	0	1	C)	0		Balta	, A.J	l. If	1	0	0	0	0	1	0	0	0
Malone, Tyler ph		1	0	0	0	0	1	0	C)	3		Nel	son,	Ryne ph	0	0	0	0	1	0	0	0	0
Cary, Elliott cf		0	0	0	0	0	0	0	C)	0		Tra	/ess	, Taylor pr/lf	0	0	0	0	0	0	0	0	0
Larnach, Trevor dh		4	0	2	0	0	0	0	C)	0		Bres	near	s, Carson 2b	1	0	1	0	0	0	3	4	0
Jones, Preston pr/dh		0	0	0	0	0	0	0	C)	0		McCu	llough	n, Morgan ph/2b	1	0	0	0	0	0	0	0	0
Gretler, Michael 3b		4	0	1	0	0	2	1	2	2	0		Merc	er, N	latt p	0	0	0	0	0	0	0	3	0
Grenier, Cadyn ss		4	0	2	1	0	1	2	3	3	3		Stil	es, C	Cooper p	0	0	0	0	0	0	0	1	0
Thompson, Jake p		0	0	0	0	0	0	0	C)	0		Wa	ren,	Brac p	0	0	0	0	0	0	0	0	0
Eisert, Brandon p		0	0	0	0	0	0	0	C)	0		Yov	an, I	Kenyon p	0	0	0	0	0	0	0	1	0
Totals		34	1	9	1	6	11	27	10)	14		Total	s		26	0	3	0	3	6	27	15	4
Score by Innings	1	2	3		4	5	5	7	8	9		R	н	E										
Oregon State	0	0	0		1	0)	0	0	0		1	9	0										
Oregon	0	0	0		0	0)	0	0	0		0	3	0										

DP - Oregon State 2; Oregon 1. LOB - Oregon State 14; Oregon 4. HBP - Madrigal; Balta, A. SH - Kwan(10); Breshears, C(1). SB - Madrigal(15); Harrison(7); Donahue(9); Kasser, K(4). CS - Breshears, C(1).

Oregon State	ip	h	r	er	bb	so	ab	bf	np	Oregon	ip	h	r	er	bb	50	ab	bf	
Thompson, Jake	6.2	3	0	0	2	5	19	23	86	Mercer, Matt	6.0	8	1	1	4	5	24	29	
Eisert, Brandon	2.1	0	0	0	1	1	7	8	35	Stiles, Cooper	1.0	0	0	0	0	2	3	3	
										Warren, Brac	0.2	1	0	0	0	1	3	3	
										Yovan, Kenyon	1.1	0	0	0	2	3	4	7	

Win - Thompson (11-0). Loss - Mercer, M (5-6). Save - Eisert (4). WP - Mercer, M(4). HBP - by Thompson (Balta, A); by Yovan, K (Madrigal). Inherited runners/scored: Eisert 1/0; Yovan, K 1/0. Pitches/strikes: Thompson 86/50; Eisert 35/20; Mercer, M 108/63; Stiles, C 17/10; Warren, B 11/9; Yovan, K 29/15.

Umpires - HP: Travis Reininger 1B: Ryan Bleiberg 2B: Adam Dowdy 3B: Jason Venzon Start: 7:05 pm Time: 3:21 Attendance: 3517 Weather: Paradise - Oregon Style

2017 Oregon State Baseball Portland vs #1 Oregon State May 16, 2017 at Keizer, Ore. (Volcanoes Stadium)

Portland 1 (10-38-	1)									Oregon State 7 (42	-4)								
Player	ab	r	h	rbi	bb	so	ро	a	lob	Player	ab	r	h	rbi	bb	so	ро	a	lob
ROSEN, Jason rf	4	0	0	0	0	0	2	0	0	Grenier, Cadyn ss	4	1	2	1	1	1	4	4	0
BRUNDAGE, Beau cf	4	1	2	0	0	2	3	0	0	Kwan, Steven If	4	2	2	0	1	1	2	0	2
KELLY, Matt ss	3	0	2	1	1	0	2	3	0	Gretler, Michael c	4	1	2	1	0	0	6	1	2
WADE, Kevin 1b	4	0	0	0	0	0	8	2	5	Anderson, Jack rf	3	1	2	2	1	1	3	0	0
HAWKEN, Cody If	4	0	0	0	0	2	1	0	1	Taylor, Zak 1b	4	0	1	0	0	1	8	1	2
HOOGERWERF, Ryan 3b	4	0	2	0	0	1	0	0	0	Larnach, Trevor dh	3	2	2	2	1	0	0	0	0
KOPAS, Devin c	4	0	0	0	0	0	7	0	0	Atwood, Andy 3b	3	0	0	0	0	0	0	1	0
HICKS, Mike dh	3	0	0	0	1	2	0	0	1	Mendazona, George 3b	1	0	0	0	0	0	0	1	2
FORGIONE, Michael 2b	4	0	0	0	0	0	0	3	1	Cary, Elliott cf	4	0	0	0	0	1	3	0	0
BUDNICK, Tate p	0	0	0	0	0	0	1	1	0	Armstrong, Andy 2b	4	0	2	1	0	1	1	1	0
HORAK, Jordan p	0	0	0	0	0	0	0	1	0	Britton, Jordan p	0	0	0	0	0	0	0	1	0
LUCKENBACH, Marty p	0	0	0	0	0	0	0	0	0	Gambrell, Grant p	0	0	0	0	0	0	0	0	0
Totals	34	1	6	1	2	7	24	10	8	Mulholland, Jake p	0	0	0	0	0	0	0	0	0
										Tweedt, Sam p	0	0	0	0	0	0	0	1	0
										Totals	34	7	13	7	4	6	27	11	8
		3			5 (_	7	8	9	R H E									

Portland 0 0 1 0 0 0 0 0 0 0 **1 6 0** 0 1 1 0 4 0 1 0 X **7 13 4** Oregon State

E - Grenier(7); Atwood 2(4); Britton(1). DP - POR 1; OSU 1. LOB - POR 8; OSU 8. 2B - HOOGERWERF,R(12); Kwan(5); Gretler(9); Armstrong(1). 3B - KELLY, M(3); Kwan(1); Gretler(4). HR - Grenier(5); Larnach(2). SF - Gretler(2). CS - FORGIONE, M(2); Grenier(4).

Portland	ip	h	r	er	bb	50	ab	bf	np	Oregon State	ip	h	r	er	bb	50	ab	bf	np
BUDNICK, Tate	4.0	7	4	4	2	4	18	20	80	Britton, Jordan	4.2	5	1	0	0	4	20	20	69
HORAK, Jordan	2.2	5	3	3	1	2	11	13	59	Gambrell, Grant	0.0	0	0	0	1	0	0	1	5
LUCKENBACH, Marty	1.1	1	0	0	1	0	5	6	22	Mulholland, Jake	2.2	0	0	0	1	1	8	9	32
										Tweedt, Sam	1.2	1	0	0	0	2	6	6	23

Win - Mulholland (6-1). Loss - BUDNICK, T (1-9). Save - None.

Win Humonanic (713); HORAK, 3(5); LUCKENBACH, M(2); Weedt(1). Inherited runners/scored: HORAK, J 1/1; LUCKENBACH,M 2/0; Gambrell 2/0; Mulholland 3/0; Tweedt 1/0. Pitches/strikes: BUDNICK, T 80/46; HORAK, J 59/35; LUCKENBACH,M 22/10; Britton 69/46; Gambrell 5/1; Mulholland 32/18; Tweedt 23/16.

Umpires - HP: Jeff Henrichs 1B: Joseph Penna 2B: Erick Holden 3B: Tim Vessey Start: 5:35pm Time: 3:03 Attendance: 3906 Weather: 55 Degrees, Mostly Cloudy Gambrell faced 1 batter in the 5th. BUDNICK, T faced 2 batters in the 5th.

2017 Oregon State Baseball Washington State at #1 Oregon State May 19, 2017 at Corvallis, Ore. (Goss Stadium)

Washington State	e 3	(24	4-2	24,	10	15	Pa	c-1	2))			Ore	g	on State 4 (43	3-4,2	5-	3 F	Pac	-12)			
Player		ab	r	h	rbi	bb	50	ро	a	a lo	b		Playe	er		ab	r	h	rbi	bb	50	ро	а	lob
Alvarez, Andres ss		4	1	0	0	0	1	2	7	7	0		Madr	igi	al, Nick 2b	2	1	0	0	3	0	2	1	0
Plew, Dillon 2b		4	1	3	0	0	1	3	3	3	0		Kwar	h, 1	Steven cf	4	0	2	1	1	0	3	0	3
Matheny, Shane 3b		3	0	2	1	0	0	1	2	2	0		Ande	rs	on, Jack rf	3	0	0	1	1	1	1	0	0
Rudkin, James 1b		3	1	1	1	0	0	10	C)	3		Ruts	chi	man, Adley c	3	1	1	1	0	0	8	2	0
Hancock, J.J. rf		4	0	1	0	0	0	2	C)	0		Gren	ier	, Cadyn ss	3	0	0	0	1	1	0	5	1
Harrer, Justin If		4	0	0	0	0	2	0	1	L	1		Larna	acl	n, Trevor dh	4	0	2	0	0	1	0	0	0
Ramsower, Ryan dh		4	0	1	1	0	2	0	C)	0		Car	у,	Elliott pr	0	1	0	0	0	0	0	0	0
Sinatro, Danny cf		4	0	0	0	0	1	4	C)	2		Gretl	er	Michael 1b	1	0	1	1	2	0	12	0	0
Waterman, Cal c		4	0	0	0	0	1	4	C)	0		Dona	ιhι	ie, Christian If	2	0	1	0	0	0	0	0	1
Jones, Damon p		0	0	0	0	0	0	0	C)	0		Atw	00	id, Andy ph/3b	1	1	0	0	1	0	0	1	0
Nealy, Colby p		0	0	0	0	0	0	0	C)	0		Arms	tr	ong, Andy 3b	2	0	0	0	0	0	1	0	0
Dupre, Trenton p		0	0	0	0	0	0	0	C)	0		Mal	on	e, Tyler ph	1	0	0	0	0	1	0	0	1
Walker, Ryan p		0	0	0	0	0	0	0	C)	0		Jon	es	Preston If	1	0	0	0	0	0	0	0	0
Sunitsch, Scotty p		0	0	0	0	0	0	0	1		0		Heim	lic	h, Luke p	0	0	0	0	0	0	0	2	0
Totals		34	3	8	3	0	8	26	14	1	6		Total	s		27	4	7	4	9	4	27	11	9
Score by Innings	1	2	3		4	5	6	7	8	9		R	н		E									
Washington State	0	0	1		0	0	2	0	0	0		з	8		D									
Oregon State	0	1	0		0	0 0	D	0	1	2		4	7		1									

Note: 2 outs, 3 runners LOB when the game ended.

E - Grenier(8). DP - WSU 2. LOB - WSU 6; OSU 9. 2B - Plew, D(10); Rudkin, J(13); Larnach(12). SH - Matheny, S(3); Rudkin, J(3); Anderson(5); Gretler(4). SF - Rutschman(5).

Washington State	ip	h	r	er	bb	50	ab	bf	np
Jones, Damon	4.1	4	1	1	2	2	15	17	72
Nealy, Colby	2.0	1	0	0	2	0	6	8	28
Dupre, Trenton	0.1	0	0	0	0	0	1	1	2
Walker, Ryan	1.1	1	1	1	1	2	3	6	27
Sunitsch, Scotty	0.2	1	2	2	4	0	2	7	34

Win - Heimlich (9-1). Loss - Sunitsch, S (2-4). Save - None. Inherited runners/scored: Nealy, C 2/0: Dupre, T 1/0: Walker, R 1/0. Pitches/strikes: Jones, D 72/38: Nealy, C 28/16; Dupre, T 2/1; Walker, R 27/15; Sunitsch, S 34/14; Heimlich 105/75.

Umpires - HP: Joe Malden 1B: Heath Jones 2B: Joe Burleson 3B: Kenneth Durham Start: 4:05pm Time: 2:42 Attendance: 3583 Weather: Sunny, 75 Degrees

2017 Oregon State Baseball Washington State at #1 Oregon State May 20, 2017 at Corvallis, Ore. (Goss Stadium)

Oregon State 5 (44-4,26-3 PAC-12)

Washington State 0 (24-25,10-16 PAC-12)

Plaver	ab	r	h	rbi	bb	so	ро	а	lob	Plaver	ab	r	h	rbi	bb	so	po	а	lob
Alvarez, Andres ss	3	0	0	0	1	1	3	2	0	Madrigal, Nick 2b	5	0	2	0	0	0	0	4	2
Plew, Dillon 2b	4	0	1	0	0	0	2	3	1	Kwan, Steven cf	1	0	0	0	0	0	0	0	0
Matheny, Shane 3b	3	0	1	0	1	0	0	3	1	Atwood, Andy cf	3	0	0	0	0	0	3	0	0
Rudkin, James 1b	3	0	0	0	0	0	12	2	1	Gretler, Michael 1b	2	2	1	1	2	0	11	0	0
Hancock, J.J. rf	3	0	0	0	0	0	2	0	0	Rutschman, Adley c	4	1	3	1	0	0	6	0	0
Harrer, Justin If	2	0	0	0	0	2	0	0	0	Anderson, Jack rf	3	1	1	1	1	1	2	0	3
Chapman, Derek ph/lf	1	0	0	0	0	0	1	0	0	Larnach, Trevor dh	4	0	1	2	0	2	0	0	0
Clanton, Blake dh	3	0	0	0	0	2	0	0	0	Grenier, Cadyn ss	3	0	0	0	1	0	2	3	0
Sinatro, Danny cf	3	0	0	0	0	0	2	0	0	Armstrong, Andy 3b	3	0	0	0	1	0	1	3	3
Waterman, Cal c	2	0	0	0	0	0	1	2	0	Jones, Preston If	3	1	1	0	1	0	2	0	0
Meyer, Cory ph/c	1	0	0	0	0	0	1	0	0	Thompson, Jake p	0	0	0	0	0	0	0	0	0
Anderson, Cody p	0	0	0	0	0	0	0	2	0	Totals	31	5	9	5	6	3	27	10	8
Baillie, Davis p	0	0	0	0	0	0	0	1	0										
Dupre, Trenton p	0	0	0	0	0	0	0	0	0										
McFadden, Parker p	0	0	0	0	0	0	0	0	0										
Totals	28	0	2	0	2	5	24	15	3										

1 2 3 4 5 6 7 8 9 R H E 0 0 0 0 0 0 0 0 0 2 2 0 0 0 2 0 1 2 0 X 5 9 0 Score by Inning Washington State Oregon State

E - Alvarez, A 2(15). DP - WSU 3; OSU 1. LOB - WSU 3; OSU 8. 2B - Gretler(10); Larnach(13). SB - Rutschman(3); Grenier(5), CS - Kwan(1),

shington State	ip	h	r	er	bb	so	ab	bf	np
5.0 4 3									
1.0 2 0 0 1	2001	0 0 1	0 1	1		0	4	5	27
1.0 3 2 2 0 1 6 6 23	3 2 2 0 1 6 6 23	2 2 0 1 6 6 23	2 0 1 6 6 23	0 1 6 6 23	1 6 6 23	6 6 23	6 23	23	
1.0 0 0 0 2 1 3 5 24	0 0 0 2 1 3 5 24	0 0 2 1 3 5 24	0 2 1 3 5 24	2 1 3 5 24	1 3 5 24	3 5 24	5 24	24	

- Thompson (12-0). Loss - Anderson, C (5-3). Save - None WP - Dupre, T(6); McFadden, P(12). Inherited runners/scored: Baillie, D 1/1. Pitches/strikes: Anderson, C 89/52; Baillie, D 27/14; Dupre, T 23/13; McFadden, P 24/10; Thompson 104/65.

Umpires - HP: Heath Jones 1B: Joe Burleson 2B: Kenneth Durham 3B: Joe Maiden Start: 1:05pm Time: 2:31 Attendance: 3654 Weather: 66 Degrees, Mostly Sunny Anderson, C faced 1 batter in the 6th

2017 Oregon State Baseball Washington State at #1 Oregon State May 21, 2017 at Corvallis, Ore. (Goss Stadium)

Washington State 3	(24	1-2	26,	10-	17	Pa	c-1	2)		Oregon State 14 (4	5-4,	27	-3	Pa	c-1	2)			
Player	ab	r	h	rbi	bb	so	ро	а	lob	Player	ab	r	h	rbi	bb	50	ро	a	lob
Plew, Dillon 2b	3	1	1	0	2	0	0	4	0	Madrigal, Nick 2b	5	2	2	5	0	0	1	2	2
Alvarez, Andres ss	3	0	0	0	0	1	4	1	1	Anderson, Jack rf	3	2	0	1	2	0	1	0	C
Teegarden, Reagan ph/ss	1	0	1	1	1	0	0	0	0	Rutschman, Adley c/1b	4	2	2	1	0	1	9	3	C
Matheny, Shane 3b	4	0	0	0	1	1	0	2	3	Larnach, Trevor dh	3	2	2	1	1	0	0	0	C
Rudkin, James 1b	4	0	1	1	0	0	5	0	2	Gretler, Michael 1b/c	4	1	3	3	0	0	9	1	1
Hancock, J.J. rf	3	0	1	0	0	0	3	0	0	Grenier, Cadyn ss	4	0	1	1	1	0	4	0	2
Chapman, Derek ph/lf	1	0	0	0	0	1	0	0	2	Donahue, Christian If	2	1	1	1	2	1	0	0	C
Clanton, Blake If	3	0	0	0	0	1	5	1	0	Cary, Elliott cf	2	0	0	0	0	0	1	0	C
Shirer, Dugan cf	1	0	0	0	0	0	1	0	0	Atwood, Andy ph/cf	1	1	0	1	0	0	0	0	C
Ramsower, Ryan dh	4	0	0	0	0	1	0	0	1	Malone, Tyler ph	1	0	1	0	0	0	0	0	C
Sinatro, Danny cf	2	0	0	0	0	1	1	0	0	Jones, Preston pr/cf	1	1	0	0	0	0	0	0	C
Sage, Johnny ph/rf	2	1	1	0	0	1	1	0	0	Mendazona, George 3b	2	0	0	0	0	1	0	1	C
Waterman, Cal c	1	0	0	0	0	0	3	0	0	Armstrong, Andy ph/3b	0	2	0	0	2	0	0	0	C
Meyer, Cory ph/c	2	1	2	0	1	0	1	0	0	Rasmussen, Drew p	0	0	0	0	0	0	1	0	C
Block, A.J. p	0	0	0	0	0	0	0	0	0	Eisert, Brandon p	0	0	0	0	0	0	0	0	C
Dupre, Trenton p	0	0	0	0	0	0	0	0	0	Gambrell, Grant p	0	0	0	0	0	0	0	0	C
Walker, Ryan p	0	0	0	0	0	0	0	0	0	Tweedt, Sam p	0	0	0	0	0	0	0	0	C
Sunitsch, Scotty p	0	0	0	0	0	0	0	1	0	Hickey, Mitch p	0	0	0	0	0	0	0	0	C
Rosenstein, Joe p	0	0	0	0	0	0	0	0	0	Mulholland, Jake p	0	0	0	0	0	0	1	0	C
Mullins, Isaac p	0	0	0	0	0	0	0	0	0	Totals	32	14	12	14	8	3	27	7	6
Totals	34	3	7	2	5	7	24	9	9										

Score by Innings 123 456 789 R H E Washington State 0 0 0 0 0 0 0 0 2 1 **3 7 1** 2 0 1 0 7 0 4 0 X **14 12 1** Oregon State

E - Matheny, S(8); Armstrong(2). DP - WSU 1. LOB - WSU 9; OSU 6. 2B - Hancock, JJ(12); Madrigal(18); Grenier(4); Donahue(8). HR - Madrigal(4). HBP - Rutschman; Larnach. SF - Gretler(3); Donahue(3).

Washington State	ip	h	r	er	bb	50	ab	bf	np	Oregon State	ip	h	r	er	bb	50	ab	bf	np
Block, A.J.	1.0	2	2	2	2	1	4	6	24	Rasmussen, Drew	5.2	3	0	0	1	4	20	21	74
Dupre, Trenton	2.0	2	1	0	1	0	7	9	27	Eisert, Brandon	1.2	0	0	0	0	1	5	5	20
Walker, Ryan	1.1	4	5	5	2	1	7	10	42	Gambrell, Grant	0.0	0	2	1	2	0	0	2	10
Sunitsch, Scotty	1.2	2	2	2	1	0	6	8	25	Tweedt, Sam	0.2	2	0	0	0	2	4	4	10
Rosenstein, Joe	1.0	2	4	4	2	0	5	8	39	Hickey, Mitch	0.2	2	1	1	2	0	4	6	22
Mullins, Isaac	1.0	0	0	0	0	1	3	3	11	Mulholland, Jake	0.1	0	0	0	0	0	1	1	1

Win - Rasmussen (2-0). Loss - Block, A.J. (0-3). Save - None. WP - Rosenstein(9). HBP - by Sunitsch, S (Rutschman); by Rosenstein (Larnach). Inherited runners/scored: Sunitsch, S 2/2; Eisert 2/0; Tweedt 2/2; Mulholland 3/0. Pitches/strikes: Block, A.J. 24/10; Dupre, T 27/16; Walker, R 42/23; Sunitsch, S 25/13; Rosenstein 39/19; Mullins, I 11/7; Rasmussen 74/50; Eisert 20/13; Gambrell 10/2; Tweedt 10/8; Hickey 22/12; Mulholland 1/1.

Umpires - HP: Joe Burleson 1B: Kenneth Durham 2B: Joe Maiden 3B: Heath Jones Start: 12:05pm Time: 2:57 Attendance: 3629 Weather: 72 Degrees, Sunny Gambrell faced 2 batters in the 8th

2017 Oregon State Baseball Abilene Christian at #1 Oregon State May 26, 2017 at Corvallis, Ore. (Goss Stadium)

Oregon State 5 (47-4)

Abilene Christian 4 (13-41)

Player		ab	r		rbi		50					Play							r	h r		bb		ро	а	lo
Russell Crippen 2b		6	0	0	1	0	1	- 2	2 6	1		And	erson	, Jacl	< cf			5 (0	2	1	1	1	5	0	
Derek Scott cf		6	0	2	2	0	0	1	2 0	0		Gret	ler, 1	licha	el 3b	/1b		4 1	D	0	0	1	0	0	5	
Luis Trevino c		6	0	4	0	0			' 0	1		Malo	one, 1	yler	1b				1		0	1	0	10	0	
Anthony Dominguez d	h	6	0	2	0	0	0	0	0 (3		Joi	nes, F	resto	n pr			0 (0	0	0	0	0	0	0	
Aaron Draper rf		4	0	0	0	1	1	- 2	2 0	1		Та	ylor,	Zak 1	b			0 (D	0	0	0	0	0	0	
Koby Claborn 1b		4	0	2	0	1			. 2	1		Ca	ry, El	liott p	bh			0 (0	0	1	1	0	0	0	
Dalon Farkas If		5	1	1	0	0	2	1	. 0	1		Arı	mstro	ng, A	ndy	2b		0 (0	0	0	0	0	0	0	
Cole Solomon 3b		4	2	2	0	1	0	1	2	3		Ruts	schma	an, Ao	lley	2		5	1	1	0	0	1	5	1	
Mark Pearson ss		5	1	2	1	0	1	4	15	0		Larr	ach,	Trevo	or rf			4	1	2	3	1	1	3	0	- 0
Drew Hanson p		0	0	0	0	0	0	0	0 (0		Harr	rison,	KJ di	n			5 (0	1	0	0	1	0	0	
Keaton Brewer p		0	0	0	0	0	0	0	0 (0		Don	ahue	Chri	stiar	lf		5 (0	2	0	0	1	4	0	- (
Brandon Lambright p)	0	0	0	0	0	0	0	0 (0		Grei	nier,	Cadyr	n ss			3 (0	0	0	0	1	1	4	
Cyle Watkins p		0	0	0	0	0	0	() 1	0		Kw	an, S	steve	n ph			0 (0	0	0	1	0	0	0	
Totals		46	4	15	4	3	5	3	16	13		Atı	vood	And	y pr/	3b		1 3	2	1	0	0	0	0	0	
												Men	dazo	na, G	eorg	e 2b		1 (0	0	0	0	0	0	1	
												Ma	driga	I, Nic	k ph	/2b		3 1	0	1	0	0	1	3	0	
												Tho	mpso	n, Jal	ke p			0 0	0	0	0	0	0	1	0	
												Bri	tton,	Jorda	an p			0 (0	0	0	0	0	0	0	
												Eis	ert, E	Brand	on p				0		0	0	0	1	1	
												Tota	ls				3	9	5	11	5	6	7	33	12	1
Score by Innings	1	2	3		4	5	6	7	8	9	10	11	R	н	Е											
Abilene Christian	0	0	2		2	0	0	0	0	0	0	0	4	15	1											
Oregon State	0	0	0		0	0	3	0	0	1	0	1	5	11	0											
Note: 1 out, 1 runner	LOB v	vher	n th	e ga	me	end	ded																			
E - Solomon(7). DP -	ACU 2	. LC)B -	AC	U 13	3: O	su	10.	2B -	Trev	inol	18):	Dom	inaue	z(8)	: Clab	orn()	7): F	ar	kas	(18)	. 3E	3 -			
Solomon(1). HR - Larr																					,					
Abilene Christian	ip	h	r	er	bb	so	ab	bf	np			Ored	ion S	tate			ip	h		re	r bi	bs	oa	b bi	F I	np
Drew Hanson	5.2	4	1	1			20		80					n, Jal	ce		5.0							4 26		83
Keaton Brewer	1.0	4	2	2	0	1	7	7	24			Britt	on, J	ordar			1.0	2		0 () (0 0	0	5 5		12
Brandon Lambright	2.1	0	1	1	5	5	7	12	56			Eise	rt, Br	ando	n		5.0	3		0 () :	1 :	3 1	7 19		87
				1																						

WP - BLambright 2(9); Thompson(3). Inherited runners/scored: Brewer 1/1; BLambright 2/0; Eisert 1/0. Pitches/strikes: Hanson 80/51; Brewer 24/17; BLambright 56/27; Watkins 17/9; Thompson 83/54; Britton 12/11; Eisert 87/56

Umpires - HP: Blake Jensen 1B: Barry Larson 2B: Mik Hendrickson 3B: Chuck Lyon Start: 5:35pm Time: 3:52 Attendance: 3605

Weather: 76 Degrees, Sunny Britton faced 1 batter in the 7th

BOX SCORES

2017 Oregon State Baseball Abilene Christian at #1 Oregon State May 25, 2017 at Corvallis, Ore. (Goss Stadium)

Player	ab	r	h	rbi	bb	so	ро	а	lob	Player	ab	r	h	rbi	bb	so	ро	а	lo
Russell Crippen 2b	4	0	0	0	0	1	0	2	0	Madrigal, Nick 2b	4	1	0	0	0	0	1	4	
Derek Scott cf	4	0	0	0	0	1	4	0	0	Anderson, Jack rf	5	0	2	2	0	1	2	0	
Luis Trevino c	4	0	2	0	0	0	7	2	0	Rutschman, Adley c	3	1	0	0	2	1	4	3	
Anthony Dominguez dh	3	0	1	0	1	0	0	0	2	Gretler, Michael 1b	3	0	0	0	1	0	13	0	
Aaron Draper rf	3	0	1	0	0	0	1	0	0	Larnach, Trevor dh	2	1	0	1	1	1	0	0	
Koby Claborn 1b	3	0	1	0	0	1	8	1	1	Grenier, Cadyn ss	2	1	0	0	2	1	4	3	
Dalon Farkas If	3	0	0	0	0	1	1	0	0	Atwood, Andy cf	3	1	1	0	0	2	0	0	
Cole Solomon 3b	3	0	0	0	0	2	2	2	1	Cary, Elliott cf	1	1	1	0	0	0	0	0	
Mark Pearson ss	3	0	0	0	0	0	1	2	0	Armstrong, Andy 3b	1	1	0	1	2	1	0	2	
Lambright p	0	0	0	0	0	0	0	0	0	Malone, Tyler ph	1	0	0	0	0	0	0	0	
Blake Bouffard p	0	0	0	0	0	0	0	1	0	Mendazona, George 3b	0	0	0	0	0	0	0	0	
Totals	30	0	5	0	1	6	24	10	4	Jones, Preston If	3	2	2	3	1	0	3	0	
										Heimlich, Luke p	0	0	0	0	0	0	0	2	
										Engelbrekt, Max p	0	0	0	0	0	0	0	0	
										Totals	28	9	6	7	9	7	27	14	

Score by Innings	1	2	3	4	5	ь		8	9	к		_ E
Abilene Christian	0	0	0	0	0	0	0	0	0	0	5	2
Oregon State	0	5	0	0	1	0	0	3	х	9	6	0

- Farkas; Pearson. DP - ACU 1; OSU 1. LOB - ACU 4; OSU 6. 2B - Cary(3); Jones(1). 3B - Jones(1). HBP -Madrigal. SF - Larnach(4). SB - Rutschman(4). CS - Claborn; Gretler(1).

Abilene Christian	ip	h	r	er	bb	50	ab	bf	np	Oregon State ip	h	r	er	bb	50	ab	bf	np
Lambright	5.0	2	6	5	9	6	15	25	110	Heimlich, Luke 8.0	4	0	0	1	6	26	27	88
Blake Bouffard	3.0	4	3	2	0	1	13	14	56	Engelbrekt, Max 1.0	1	0	0	0	0	4	4	13

Win - Heimlich (10-1). Loss - Lambright (0-4). Save - None. WP - Lambright 4. HBP - by Bouffard (Madrigal). Inherited runners/scored: None. Pitches/strikes: Lambright 110/53; Bouffard 56/33; Heimlich 88/64; Engelbrekt 13/9.

Umpires - HP: Chuck Lyon 1B: Blake Jensen 2B: Barry Larson 3B: Mik Hendrickson Start: 5:35pm Time: 2:29 Attendance: 3432 Weather: 72 Degrees, Sunny

2017 Oregon State Baseball Abilene Christian at #1 Oregon State May 27, 2017 at Corvallis, Ore. (Goss Stadium)

Abilene Christian 0 (13-42)

Oregon State 11 (48-4) ab r h rbi bb so po a lob Plaver ah r h rhi bh so no a lob

Russell Crippen 2b		3	0	0	0	0	1	1	5	0	Grenier, Cadyn ss	3	2	1	2	1	1	2	2	0
Derek Scott p/dh		1	0	0	0	0	1	0	1	0	Anderson, Jack rf	4	1	1	3	0	0	0	0	1
Dalon Farkas ph/dh		2	0	0	0	0	1	0	0	1	Rutschman, Adley c/1b	3	0	1	1	0	0	7	2	0
Luis Trevino c		3	0	0	0	0	0	1	0	1	Larnach, Trevor dh	3	0	1	2	0	0	0	0	0
Lane Bourland c		0	0	0	0	0	0	0	0	0	Gretler, Michael 3b	3	0	0	0	0	0	1	0	1
Anthony Dominguez If		3	0	1	0	0	0	3	0	0	Engelbrekt, Max ph	1	0	0	0	0	0	0	0	1
Aaron Draper rf		3	0	0	0	0	1	1	0	0	Mendazona, George 3b	0	0	0	0	0	0	0	1	0
Koby Claborn 1b		3	0	0	0	0	0	8	2	0	Malone, Tyler 1b	2	2	0	0	1	0	5	2	0
Myles Paschall cf		2	0	0	0	0	2	2	0	1	Taylor, Zak c	0	0	0	0	0	0	0	0	0
Cole Solomon 3b		2	0	1	0	0	1	0	0	0	Jones, Preston If	1	3	1	0	2	0	2	0	0
Mark Pearson ss		1	0	0	0	1	1	1	0	0	Armstrong, Andy 2b	2	1	2	0	0	0	2	0	0
David Ruot p		0	0	0	0	0	0	0	1	0	Cary, Elliott cf	2	2	1	2	1	0	0	0	0
Caleb Dougherty p		0	0	0	0	0	0	1	0	0	Rasmussen, Drew p	0	0	0	0	0	0	2	1	0
Ryan Kotulek p		0	0	0	0	0	0	0	0	0	Mulholland, Jake p	0	0	0	0	0	0	0	0	0
Totals		23	0	2	0	1	8	18	9	3	Totals	24	11	8	10	5	1	21	8	3
Score by Innings	1	2	3		4	5 (5	7	R	н	E									
Abilene Christian	0	0	0		0	0 ()	0	0	2	2									

0 0 1 0 5 5 X **11 8 1** Oregon State

E - Crippen(12); Ruot(2); Gretler(5). LOB - ACU 3; OSU 3. 2B - Dominguez(9). SH - Armstrong(1). SF -Rutschman(6); Larnach(5). SB - Malone(1).

bilene Christian	ip	h	r	er	bb	so	ab	bf	np
k Scott									12
t	3.1	4	6	- 3	2	- 1	14	17	70
			-	-	_	_			
v	1.1	4	5	- 5	- 3	0	6	11	40
eb Dougherty									
n Kotulek	0.1	0	0	0	0	0	1	1	3

Win - Rasmussen (3-0). Loss - Ruot (0-5). Save - None. WP - Ruot(4). Inherited runners/scored: Dougherty 1/1; Kotulek 1/0. Pitches/strikes: Scott 12/6; Ruot 70/39; Dougherty 40/23; Kotulek 3/2; Rasmussen 84/57; Mulholland 12/8

Umpires - HP: Barry Larson 1B: Mik Hendrickson 2B: Chuck Lyon 3B: Blake Jensen Start: 1:35pm Time: 2:18 Attendance: 3563 Weather: 78 Degrees, Sunny

BOX SCORES

2017 Oregon State Baseball Abilene Christian at #1 Oregon State May 28, 2017 at Corvallis, Ore. (Goss Stadium)

Abilene Christian	2 ((13	-4	3)								Ore	on State 4 (4	9-4)								
Player		ab	r	h	rbi	bb	50	ро	a	lob		Playe	r	ab	r	h	rbi	bb	50	ро	a	lob
Aaron Draper rf		5	0	0	0	0	3	1	0	3		Greni	er, Cadyn ss	5	0	1	0	0	1	1	3	1
Anthony Dominguez If		3	0	1	0	1	0	4	0	0		Jones	, Preston cf	3	1	1	0	1	0	5	0	2
Russell Crippen 2b		4	0	0	0	0	1	3	3	2		Larna	ch, Trevor rf	3	0	1	1	1	0	1	0	1
Koby Claborn 1b		4	1	1	0	0	1	8	0	1		And	erson, Jack rf	0	0	0	0	0	0	1	0	0
Lane Bourland c		4	0	0	0	0	2	4	1	1		Rutsc	hman, Adley dh/c	3	0	0	0	1	0	1	0	1
Dalon Farkas dh		3	1	0	0	1	1	0	0	0		Gretle	er, Michael c/3b	3	1	0	0	1	1	7	0	1
Bradley Lewis cf		3	0	1	1	1	0	1	0	0		Dona	nue, Christian If	3	1	1	0	1	0	3	0	0
Cole Solomon 3b		3	0	1	1	0	0	2	1	1		Taylo	r, Zak 1b	3	0	1	0	1	1	4	1	0
Hillin Warren ph		1	0	1	0	0	0	0	0	0		Atwo	od, Andy 3b	3	1	1	2	1	1	0	1	1
Mark Pearson ss		3	0	1	0	0	0	1	4	0		Armst	rong, Andy 2b	3	0	1	0	0	0	3	0	2
Nick Skeffington p		0	0	0	0	0	0	0	0	0		Malo	ne, Tyler ph	1	0	1	0	0	0	0	0	0
Jonah Smith p		0	0	0	0	0	0	0	0	0		Mad	rigal, Nick pr/2b	0	0	0	0	0	0	0	0	0
Keaton Brewer p		0	0	0	0	0	0	0	0	0		Britto	n, Jordan p	0	0	0	0	0	0	0	1	0
Totals		33	2	6	2	3	8	24	9	8		Fehr	nel, Bryce p	0	0	0	0	0	0	1	0	0
												Mult	olland, Jake p	0	0	0	0	0	0	0	0	0
												Totals	;	30	4	8	3	7	4	27	6	9
Score by Innings	1	2	3		4	5	6	7	8	9	R	н	E									
Abilene Christian	0	0	0		1	0	0	1	0	0	2	6	1									

Score by minings	1	- 2	<u> </u>	- 4	5	0		0	9	<u></u>	<u></u>	-
Abilene Christian	0	0	0	1	0	0	1	0	0	2	6	1
Oregon State	1	1	2	0	0	0	0	0	Х	4	8	2

E - Solomon(8); Armstrong(3); Britton(2). DP - ACU 2. LOB - ACU 8; OSU 9. 2B - Lewis(1); Jones(2); Larnach(14). HR - Atwood(1). SH - Pearson(9). SB - Farkas(4). CS - Pearson(3); Larnach(1).

Abilene Christian	ip	h	r	er	bb	50	ab	bf	np	Oregon State	ip	h	r	er	bb	so	ab	bf	np
Nick Skeffington	2.2	5	4	2	6	0	11	17	64	Britton, Jordan	6.0	3	2	2	2	7	21	24	85
Jonah Smith	4.1	2	0	0	1	1	15	16	59	Fehmel, Bryce	1.0	1	0	0	0	0	4	4	16
Keaton Brewer	1.0	1	0	0	0	3	4	4	16	Mulholland, Jake	2.0	2	0	0	1	1	8	9	30

Win - Britton (2-0). Loss - Skeffington (1-6). Save - Mulholland (6). WP - Smith(5); Britton(1). PB - Bourland(14). Inherited runners/scored: Smith 3/1; Fehmel 1/1. Pitches/strikes: Skeffington 64/28; Smith 59/34; Brewer 16/14; Britton 85/53; Fehmel 16/10; Mulholland 30/20.

Umpires - HP: Mik Hendrickson 1B: Chuck Lyon 2B: Blake Jensen 3B: Barry Larson Start: 12:05pm Time: 2:35 Attendance: 3547 Weather: 71 Degrees, Sunny Britton faced 1 batter in the 7th.

2017 Oregon State Baseball Holy Cross at #1 Oregon State Jun 02, 2017 at Corvallis, Ore. (Goss Stadium)

Player	ab	r	h	rbi	bb	50	po	а	lob	Player	ab	r	h	rbi	bb	so	ро	а	lob
Hassell, Josh rf	4	0	1	0	1	2	2	0	0	Madrigal, Nick 2b	5	1	1	1	0	0	0	0	1
Schlich,Bill If	4	0	0	0	1	0	2	0	4	Kwan, Steven cf/lf	2	1	1	0	2	0	3	0	0
Masel, Austin cf	4	0	0	0	0	1	0	0	3	Cary, Elliott pr/cf	0	0	0	0	0	0	0	0	0
Critelli,Anthony 1b	4	0	1	0	0	1	8	0	0	Larnach, Trevor dh	5	0	2	1	0	2	0	0	2
O'Neill,Cam 2b	3	0	0	0	1	2	4	3	0	Gretler, Michael 3b	3	1	1	1	1	0	0	1	1
Enders, Jared pr	0	1	0	0	0	0	0	0	0	Anderson, Jack rf	3	1	1	1	1	0	4	0	0
Russo, Thomas 3b	2	0	0	0	1	2	2	1	0	Harrison, KJ 1b	4	1	2	0	0	1	5	0	2
Volpi,Alex ph	1	0	0	0	0	1	0	0	0	Taylor, Zak 1b	0	0	0	0	0	0	0	0	0
Voitik,Alex c	4	1	1	0	0	1	4	2	2	Rutschman, Adley c	4	2	2	1	0	0	12	1	0
Cloney, Travis pr	0	0	0	0	0	0	0	0	0	Donahue, Christian If	2	0	0	0	0	1	1	0	1
McCormick, Kellen dh	4	0	2	1	0	1	0	0	0	Malone, Tyler ph	0	0	0	0	1	0	0	0	0
Rinaldi,Chris ss	4	0	1	1	0	1	2	4	0	Jones, Preston pr/cf	1	0	1	1	0	0	0	0	0
King,Brendan p	0	0	0	0	0	0	0	1	0	Grenier, Cadyn ss	3	1	2	1	0	0	2	3	0
Capen,George p	0	0	0	0	0	0	0	0	0	Thompson, Jake p	0	0	0	0	0	0	0	1	0
Cronin,Declan p	0	0	0	0	0	0	0	0	0	Mulholland, Jake p	0	0	0	0	0	0	0	1	0
White,Ben p	0	0	0	0	0	0	0	0	0	Totals	32	8	13	7	5	4	27	7	7
Escobar, Jon p	0	0	0	0	0	0	0	1	0										
Totals	34	2	6	2	4	12	24	12	9										

Holy Cross	0	0	0	0	1	0	0	0	1	2	6	1
Oregon State	0	0	2	0	0	3	2	1	х	8	13	2

E - Critelli(6); Donahue(5); Jones(1). DP - HC 2. LOB - HC 9; OSU 7. 2B - Critelli(13); Larnach(15); Rutschman(7); Jones(3); Grenier(5). HR - Gretler(3). SH - Kwan(11). SF - Grenier(4). CS - Grenier(5).

Holy Cross	ip	h	r	er	bb	50	ab	bf	np
ling,Brendan	5.1	8	5	5	4	4	21	26	109
apen,George	1.1	3	2	2	0	0	5	6	30
ronin,Declan	0.1	0	0	0	0	0	1	1	2
Vhite,Ben	0.2	2	1	1	0	0	4	4	14
Escobar, Jon	0.1	0	0	0	1	0	1	2	7

.....

1

Win - Thompson (13-0). Loss - King (5-7). Save - None. WP - King(6); Capen(4); Escobar(5). BK - Capen(2). Inherited runners/scored: Capen 3/2; Escobar 1/0. Pitches/strikes: King 109/66: Capen 30/19: Cronin 2/1: White 14/7: Escobar 7/3: Thompson 117/73: Mulholland 30/18.

Umpires - HP: Joe Cruz 1B: Don Goller 2B: Chris Griffith 3B: Darrell Arnold Start: 8:04pm Time: 3:08 Attendance: 3508 Weather: 66 Degrees, Clear

2017 Oregon State Baseball #1 Oregon State at Yale Jun 03, 2017 at Corvallis, Ore. (Goss Stadium)

Yale 0 (33-17)

Player	ab	r	h	rbi	bb	50	ро	а	lob	Player	ab	r	h	rbi	bb	50	ро	а	lob
Kwan, Steven If	5	1	4	1	0	0	0	0	0	DeGraw, Tim cf	3	0	0	0	1	2	4	0	0
Jones, Preston pr/lf	1	0	0	0	0	0	0	0	0	Stiegler, Alex 2b	3	0	1	0	0	2	0	1	0
Madrigal, Nick 2b	3	0	0	2	0	0	1	1	2	Hoeschel, Alec 2b	1	0	0	0	0	0	0	1	0
Mendazona, George ph/3b	1	0	0	0	0	1	0	0	0	Slenker, Richard 3b	4	0	1	0	0	1	3	0	0
Anderson, Jack rf	5	2	1	1	1	0	3	0	2	Wanger, Benny dh	3	0	0	0	0	2	0	0	0
Larnach, Trevor dh	4	2	2	1	1	0	0	0	0	Dey, Griffin 1b	3	0	0	0	0	1	9	0	2
Rutschman, Adley c	4	2	2	2	1	0	8	0	0	White, Harrison rf	3	0	0	0	0	0	1	0	1
Taylor, Zak c	0	0	0	0	0	0	3	0	0	Brown, Derek If	3	0	0	0	0	2	4	0	0
Harrison, KJ 1b	3	1	2	3	1	0	4	0	1	Herrera, Andrew c	1	0	0	0	0	0	3	0	0
Armstrong, Andy pr/3b	0	0	0	0	0	0	0	1	0	Boos, Alex c	1	0	0	0	0	1	1	0	0
Gretler, Michael 3b/1b	5	0	1	1	0	0	2	2	1	Otaka, Dai Dai ss	3	0	0	0	0	0	2	4	0
Grenier, Cadyn ss	3	2	1	0	1	2	0	2	1	Brodkowitz, Eric p	0	0	0	0	0	0	0	2	0
Cary, Elliott cf	5	1	3	0	0	0	6	0	3	Duncan, Tyler p	0	0	0	0	0	0	0	0	0
Heimlich, Luke p	0	0	0	0	0	0	0	1	0	Boies, Sam p	0	0	0	0	0	0	0	0	0
Tweedt, Sam p	0	0	0	0	0	0	0	0	0	Scott, Drew p	0	0	0	0	0	0	0	0	0
Totals	39	11	16	11	5	3	27	7	10	Totals	28	0	2	0	1	11	27	8	3

1 2 3 4 5 6 7 8 9 R H F 2 0 2 1 0 6 0 0 0 11 16 1 0 0 0 0 0 0 0 0 0 0 2 1 Score by Innings Oregon State Yale

E - Rutschman(5); White(3). DP - OSU 1; YALE 1. LOB - OSU 10; YALE 3. 2B - Larnach(16); Cary(4); Stiegler(4). HR - Anderson(1); Harrison(6). HBP - Grenier. SH - Madrigal(7). SF - Madrigal(3); Harrison(5). Reached on CI Herrera.

regon State	ip	h	r	er	bb	so	ab	bf	np	Yale	ip	h	r	er	bb	S 0	ab	bf	
leimlich, Luke	7.0	2	0	0	1	8	22	24	88	Brodkowitz, Eric	5.1	10	9	9	4	1	24	30	
weedt, Sam	2.0	0	0	0	0	3	6	6	24	Duncan, Tyler	0.1	3	2	1	0	0	3	4	
										Boies, Sam	1.2	3	0	0	1	1	7	8	
										Scott, Drew	1.2	0	0	0	0	1	5	6	

Win - Heimlich (11-1). Loss - Brodkowitz (6-3). Save - None. WP - Brodkowitz(5). HBP - by Scott (Grenier). BK - Brodkowitz(2). CI - Rutschman. Inherited runners/scored: Duncan 2/2; Boles 1/0; Scott 2/0. Pitches/strikes: Heimlich 88/62; Tweedt 24/17; Brodkowitz 107/63; Duncan 12/7; Boles 35/20; Scott 19/11.

Umpires - HP: Don Goller 1B: Darrell Arnold 2B: Greg Street 3B: Joe Cruz Start: 8:04pm Time: 2:49 Attendance: 3474 Weather: 64 Degrees, Mostly Clear

2017 Oregon State Baseball Yale at #1 Oregon State Jun 04, 2017 at Corvallis, Ore. (Goss Stadium)

Yale 1 (34-18)									Oregon State 8 (52-4)										
Player	ab	r	h	rbi	bb	50	ро	а	lob	Player	ab	r	h	rbi	bb	50	ро	а	lob
DeGraw, Tim cf	5	1	2	0	0	0	2	0	4	Kwan, Steven If	4	2	3	1	1	0	3	0	0
Stiegler, Alex If	3	0	2	1	0	0	3	0	0	Madrigal, Nick 2b	4	1	4	0	1	0	1	0	0
Brown, Derek ph/lf	2	0	1	0	0	0	0	0	0	Anderson, Jack rf	4	0	0	0	0	1	3	0	2
Slenker, Richard 3b	4	0	1	0	0	1	0	0	0	Larnach, Trevor dh	4	1	1	1	1	0	0	0	0
Ronai, Brian ph	1	0	0	0	0	0	0	0	0	Rutschman, Adley c	4	1	0	0	0	0	10	0	6
Wanger, Benny dh	2	0	0	0	1	1	0	0	1	Harrison, KJ 1b	5	1	2	0	0	0	7	0	0
Hoeschel, Alec ph/1b	2	0	0	0	0	1	3	0	1	Taylor, Zak 1b	0	0	0	0	0	0	0	0	0
Dey, Griffin 1b/p	3	0	1	0	1	1	8	0	0	Gretler, Michael 3b	5	1	2	3	0	1	0	4	0
Fuller, Tom ph	1	0	0	0	0	1	0	0	1	Grenier, Cadyn ss	3	1	0	0	2	0	1	2	2
White, Harrison rf	4	0	0	0	0	2	2	0	4	Cary, Elliott cf	4	0	0	0	0	3	2	0	2
Whiteman, Simon 2b	4	0	1	0	0	1	0	5	0	Rasmussen, Drew p	0	0	0	0	0	0	0	0	0
Herrera, Andrew c	3	0	1	0	1	1	4	1	0	Eisert, Brandon p	0	0	0	0	0	0	0	1	0
Otaka, Dai Dai ss	4	0	1	0	0	1	2	5	2	Mulholland, Jake p	0	0	0	0	0	0	0	0	0
Espig, Thomas p	0	0	0	0	0	0	0	1	0	Engelbrekt, Max p	0	0	0	0	0	0	0	0	0
Sapsford, Tyler p	0	0	0	0	0	0	0	0	0	Totals	37	8	12	5	5	5	27	7	12
Boies, Sam p	0	0	0	0	0	0	0	0	0										
Duncan, Tyler p	0	0	0	0	0	0	0	0	0										
Totals	38	1	10	1	3	10	24	12	13										

Score by Innings	1	2	3	4	5	6	7	8	9	R	н	E
Yale	1	0	0	0	0	0	0	0	0	1	10	2
Oregon State	1	0	5	0	2	0	0	0	х	8	12	1

E - Slenker(18); Dey(3); Gretler(6). LOB - YALE 13; OSU 12. 2B - DeGraw(10); Stiegler(7); Brown(5); Dey(10); Whiteman(7); Harrison(13). HR - Gretler(4). HBP - Rutschman. SH - Anderson(6). SB - Kwan(7); Rutschman(5); Grenier(6).

Yale	ip	h	r	er	bb	50	ab	bf	np
Espig, Thomas	2.2	5	6	1	2	2	14	17	58
apsford, Tyler	4.0	7	2	2	2	3	19	22	67
oies, Sam	0.0	0	0	0	1	0	0	1	4
Duncan, Tyler	0.1	0	0	0	0	0	1	1	2
Dey, Griffin	1.0	0	0	0	0	0	3	3	13

Win - Eisert (5-0). Loss - Espig (1-1). Save - None.

WP - Sapsford(6); Eisert(7). HBP - by Sapsford (Rutschman). Inherited runners/scored: Sapsford 1/0; Boies 2/0; Duncan 3/0; Mulholland 3/0; Engelbrekt 1/0. Pitches/strikes: Espig 58/37; Sapsford 67/42; Boies 4/0; Duncan 2/2; Dey 13/8; Rasmussen 73/47; Eisert 70/38; Mulholland 14/8; Engelbrekt 7/5.

Umpires - HP: Darrell Arnold 1B: Joe Cruz 2B: Craig Barron 3B: Don Goller Start: 7:04pm Time: 3:19 Attendance: 3456

Weather: 66 Degrees, Mostly Sunny Boies faced 1 batter in the 7th.

17 NCAA Regional Appearances: 1952, 1962, 1963, 1983, 1985, 1986, 2005, 2006, 2007, 2009, 2010, 2011, 2012, 2013, 2014, 2015, 2017

Twitter.com/BeaverBaseball Instagram.com/BeaverBaseball Facebook.com/OregonStateBaseball

2017 OREGON STATE BASEBALL 2013 TRIP TO OMAHA



2013 CWS Participants Beavers Return To Omaha

The Oregon State baseball team returned to Omaha in 2013 after a five-year hiatus from the College World Series. The Beavers made the trip on the strength of an incredibly strong pitching staff and a balanced offense.

Much like past seasons, the Beavers relied heavily on a Northwest flavor with its roster. Twenty players on the team's 35-man roster hailed from either Washington or Oregon, including all three of the team's weekend starters, Matt Boyd, Ben Wetzler and Andrew Moore.

The Beavers broke the school record for victories with 52, won the Pac-12 Conference with a 24-6 record and advanced to the World Series after hosting both the Corvallis Regional and Corvallis Super Regional.

• Oregon State played its first ever games at TD Ameritrade Park Omaha, going 2-2. The two victories gave the Beavers 13 all-time wins in Omaha, with each belonging to head coach Pat Casey.

• Oregon State batted .290 during the postseason and finished with a 3.00 earned run average. Kavin Keyes paced OSU with a .357 batting average and Michael Conforto set the OSU single postseason record with six doubles. Ben Wetzler was stellar for the Beavers on the mound, posting a 3-0 record and 2.74 ERA. He, Matt Boyd and Andrew Moore combined to pitch in 76 of the team's 90 postseason innings (84.4 percent) and tallied a 6-2 record.

• Matt Boyd recorded the Beavers' first-ever complete-game effort at the College World Series in his last collegiate appearance when he shut out Indiana in a 1-0 win over June 19. It was just the 18th all-time 1-0 game at the College World Series, and the first since 1985.

• Oregon State's 52 victories surpassed the 2006 club's school-record 50-win season. The Beavers' 2013 winning percentage of .800 was the best mark in modern OSU history and led the Pac-12 Conference. The 52 wins is also the most by a Pac-12 school since Arizona State won 52 in 2010.

• The Beavers stretched their program record postseason appearances to five and in eight of the last nine seasons. Oregon State has made four NCAA College World Series appearances during that stretch.

• Oregon State won its third league title under head coach Pat Casey and did so with a 24-6 record. The 24 wins is the most by a league team since the then-Pac-10 unified prior to the 1999 season. The 24 wins is the most since USC won the Pac-10 South in 1996.

• Michael Conforto was named the Pac-12's Player of the Year and Andrew Moore earned Freshman of the Year honors. Both were also named All-Americans, as was Matt Boyd, giving the Beavers three in a year for just the second time in school history (the first coming in 2006).

• Moore was named a first-team All-American, becoming the first true freshman in OSU history to pick up the honor. Conforto, meanwhile, became just the fifth player in school history to record back-to-back All-American seasons.

• The Beavers lost consecutive games just once, in a doubleheader against Washington on April 20. Oregon State opened the year with 15 consecutive wins, and later had a 12-game win streak that began the day after the doubleheader loss. Oregon State headed into the postseason with 16 wins in its last 18 games.

• OSU finished with the nation's second-lowest ERA at 2.28, which also led the Pac-12 and set a new school record for best ERA. The Beavers also led the Pac-12 with a .217 batting average against and were second in fewest hits allowed at 454 and fifth in fewest walks allowed at 173, just 15 behind the Pac-12's leader.

• Oregon State found itself in the top 10 every weekend according to Baseball America. The Beavers were outside the top 10 just twice according to the other four major polls.

2013 Roster

No.	Pitchers	Yr.	B-T	Ht.	Wt.	Hometown
29	Clay Bauer	Jr.	R-R	6-6	211	Livermore, Calif.
31	Matt Boyd	Sr.	L-L	6-3	217	Mercer Island, WA
22	Cole Brocker	Sr.	R-R	6-2	219	Appleton, Wis.
36	Tony Bryant	Sr.	R-R	6-7	221	Kennewick, Wash.
41	Dan Child	Jr.	R-R	6-5	225	Rocklin, Calif.
19	Max Engelbrek		L-L	6-3	197	Seattle, Wash.
11	Jace Fry	So.	L-L	6-0	194	Beaverton, Ore.
18	Brandon Jackson		R-R	6-0	185	Roseburg, Ore.
23	Andrew Moore		R-R	5-11 6-4	180	Eugene, Ore.
25 44	Tyler Painton Zack Reser	Jr. So.	L-L L-L	6-4 6-1	201 201	Bakersfield, Calif. Beaverton, Ore.
37	Carlos Rodriguez		L-L	6-1	205	Kapolei, Hawaii
24	Scott Schultz	Jr.	R-R	6-3	205	Gig Harbor, Wash.
26	Taylor Starr	Sr.	R-R	6-2	210	Longview, Wash.
28	Ben Wetzler	Jr.	L-L	6-1	209	Clackamas, Ore.
No.	Catchers	Yr.	B-T	Ht.	Wt.	Hometown
50	Beau Day	Jr.	R-R	6-0	230	Gresham, Ore.
6	Nate Esposito	So.	R-R	5-10	190	Granite Bay, Calif.
13	Jake Rodriguez	Jr.	R-R	5-9	200	Elk Grove, Calif.
No.	Infielders	Yr.	B-T	Ht.	Wt.	Hometown
15	Jerad Casper	Jr.	R-R	6-0	204	Maple Valley, WA
16	Gabe Clark	Fr.	R-R	6-0	210	Riverside, Calif.
9	Danny Hayes	Sr.	L-R	6-4	209	Rancho Murieta, CA
З	Kavin Keyes	Jr.	S-R	5-11	200	Sandy, Utah
7	Paul Martinez	Fr.	L-R	5-10	170	Riverside, Calif.
14	Andy Peterson	Jr.	R-R	5-10	170	La Palma, Calif.
1	Tyler Smith	Sr.	R-R	6-0	194	Thousand Oaks, CA
No.	Outfielders	Yr.	B-T	Ht.	Wt.	Hometown
33	Ryan Barnes	Sr.	R-R	5-11	205	West Linn, Ore.
8	Michael Conforto	So.	L-R	6-2	215	Woodinville, Wash.
10	Dylan Davis	So.	R-R	6-0	210	Redmond, Wash.
4	Max Gordon	Sr.	L-L	5-8	170	Ashland, Ore.
40	Jeff Hendrix	Fr.	L-R	5-11	181	Corvallis, Ore.
30	Ryan Howell	So.	R-R	5-10		Brentwood, Calif.
17	Joey Jansen	So.	L-L	5-11	175	Kennewick, Wash.
35	Joey Matthews		R-R	5-10	193	Vacaville, Calif.
12	Nick Rulli	Jr.	R-R	6-1	185	Lake Oswego, Ore.
20	Zane Yanzick	So.	R-R	6-3	198	Beaverton, Ore.
	Coach: Pat Cas	-				
	stant Coach: Pa					
	stant Coach: An stant Coach: Na			j.		
				ahaa	Dall	as Buck, Dylan Jones
	tor of Operatio					as Duck, Dyian Jones
	stant Director o					Met aughlin
	tic Trainer: Day				atrioi	Inocadginin
					stellu	um, Brian Richardson
	tic Communica					
Radio	o Broadcaster:	Mike	Parke	er		
Video	: Jeff Taylor					
1				1	1000	
-			-		Car and	- Y -
	-				1	



2006 & 2007 NATIONAL CHAMPIONS • 2013, 2014, 2017 PAC-12 CHAMPIONS • 2005, 2006 PAC-10 CHAMPIONS 5 College World Series Appearances: 1952, 2005, 2006, 2007, 2013 | 6 NCAA Super Regional Appearances: 2005, 2006, 2007, 2011 2013, 2017 17 NCAA Regional Appearances: 1952, 1962, 1963, 1983, 1985, 1986, 2005, 2006, 2007, 2009, 2010, 2011, 2012, 2013, 2014, 2015, 2017

2013 TRIP TO OMAHA

Corvallis Regional	2012 Destances Statistics									
May 31 • Corvallis, Ore.	2013 Postseason Statistics									
UTSA 4	Player AVG G/GS AB R H RBI 2B 3B HR BB SO SB-ATT SLG OBA									
Oregon State 5	Matthews, Joey .500 2/0 2 1 1 0 1 0 0 0 0 0-0 1.000 .000									
UTSA 1 0 0 0 0 1 1 1 0 - 4 6 1 Oregon State 0 0 0 1 0 2 0 0 2 - 5 9 2 WP-Engelbrekt, Max (5-1) LP-Sims, Matt (6-3) T-3:37 A-3222	Keyes, Kavin .357 10/10 42 6 15 4 1 1 0 1 6 1-1 .429 .364 Smith, Tyler .318 10/10 44 6 14 5 3 0 5 4 1-1 .429 .364 Barnes, Ryan .317 10/10 44 6 14 5 3 0 1 2 4 1-1 .415 .364 Conforto, Michael .310 10/10 42 6 13 5 6 0 2 4 10 0-1 .595 .396 Peterson, Andy .293 10/10 41 8 12 2 0 0 0 4 3-3 .293 .310 Davis, Dylan .286 10/10 42 7 12 8 2 0 1 3 7 1-2 .405 .362 Hayes, Danny .263 10/10 38 5 10 8 3 0 1 6 8 0-0 </th									
June 1 • Corvallis, Ore.	Rodriguez, Jake .235 10/10 34 1 8 4 2 0 0 6 10 0-1 .294 .357 Gordon, Max .167 9/9 24 3 4 3 0 0 0 3 3 1-1 .167 .286									
Oregon State 3	Jansen, Joey									
UC Santa Barbara 2	Totals .290 10/10 355 49 103 43 19 1 5 30 57 7-10 .392 .359									
Oregon State O 1 O O O 1 O O 1 - 3 10 O UCSB O 1 1 O O 0 0 0 - 2 5 2 WP-Moore, Andrew (13-1) SV-Engelbrekt, Max (5) LP-Mahle, Greg (7-5) T-3:23 A-3535 HR OSU - Barnes, Ryan	Pitcher ERA W-L SV G/GS CG SH IP H R ER BB SO AVG HR Engelbrekt, Max 0.00 1-0 1 3/0 0 0 3.0 0 0 2 3 .000 0 Starr, Taylor 0.00 0-0 1/0 0 0 2.1 0 0 1 0 500 0 Schultz, Scott 1.69 0-0 5/0 0 0 5.1 2 1 0 0 3 .292 0 Boyd, Matt 1.80 1-1 1 5/3 1 1 25.0 17 5 5 9 24 .202 0 Wetzler, Ben 2.74 3-0 0 3/3 1 0 23.0 21 7 7 11 21 .256 0 Moore, Andrew 3.86 2-1 0 4/4 0									
June 2 • Corvallis, Ore.										
Oregon State 6 Texas A&M 1	College World Series									
Oregon State 0 0 0 0 1 0 2 0 3 - 6 14 0 Texas A&M 1 0 0 0 0 0 0 0 0 - 1 4 2 WP-Wetzler, Ben (8-1) LP-Jester, Jason (3-4) T-3:02 A-3362	June 15 • Omaha, Neb. Mississippi State 5 Oregon State 4 Miss. State 0 3 0 0 0 0 0 2 0 - 5 8 2									
Corvallis Super Regional	Oregon State 2 0 0 1 1 0 0 0 0 - 4 10 1 WP-Mitchell, Ross (13-0)									
June 8 • Corvallis, Ore.	SV-Holder, Jonathan (19) LP-Boyd, Matt (10-4)									
Kansas State 6	T-3:10 A-24473									
Oregon State 2	lune 17 - Omeka Nak									
10 Innings	June 17 • Omaha, Neb. Louisville 4									
Kansas State 0 0 0 0 1 0 0 1 4 - 6 13 1 Oregon State 0 0 0 2 0 0 0 0 0 0 - 2 7 2	Oregon State 11									
WP-Matthys, Jake (9-1)										
LP-Fry, Jace (O-1) T-3:48 A-3574	Louisville 0 0 0 0 1 0 3 0 0 - 4 12 4 Oregon State 0 0 3 7 0 0 1 0 X - 11 11 1									
	WP-Wetzler, Ben (10-1)									
June 9 • Corvallis, Ore.	LP-Thompson, Jeff (11-2)									
Oregon State 12 Kansas State 4	T-3:30 A-18980 Above: Jake Rodriguez Below: Michael Conforto									
	June 19 • Omaha, Neb.									
Oregon State 5 2 2 0 1 0 1 0 1 -12 21 1 Kansas State 0 1 0 2 0 0 0 0 1 - 4 6 1 WP-Moore, Andrew (14-1) LP-McFadden, Blake (6-3) T-3:28 A-3602	Oregon State 1 Indiana O Oregon State 0 0 1 0 0 Indiana 2 0 0 0 0 0									
HR OSU-Conforto, Michael (11); Davis, Dylan (5) HR KSU-King, Jared (7)	WP-Boyd, Matt (11-4) LP-Slegers, Aaron (9-2) T-2:45 A-26035									
June 10 • Corvallis, Ore. Oregon State 4										
Kansas State 3	June 21 • Omaha, Neb. Oregon State 1									
Oregon State 0 2 0 1 1 0 0 0 0 - 4 6 0	Mississippi State 4									
Kansas State 0 0 0 0 0 1 0 0 2 - 3 11 2	Oregon State 0 0 0 0 1 0 0 0 - 1 8 1									
WP-Wetzler, Ben (9-1)	Miss. State 0 0 0 1 3 0 0 0 0 - 4 11 0									
SV-Boyd, Matt (1) LP-Matthys, Jake (9-2)	WP-Graveman, Kendall (8-5)									
T-3:25 A-3564	SV-Holder, Jonathan (21) LP-Moore, Andrew (14-2)									
HR OSU-Hayes, Danny (6)	T-2:32 A-18868 HR MSU-Renfroe, Hunter									

Corvallis Super R

June 8 • Corvallis, Ore.

June 9 • Corvallis,	, Ore.	
Oregon State	12	
Kansas State	4	

June 10 • Corvallis, Ore.

Oregon State	4
Kansas State	3

> 2005, 2006 PAC-10 CHAMPIONS • 2013, 2014, 2017 PAC-12 CHAMPIONS • 2006 & 2007 NATIONAL CHAMPIONS 5 College World Series Appearances: 1952, 2005, 2006, 2007, 2013 | 6 NCAA Super Regional Appearances: 2005, 2006, 2007, 2011 2013, 2017 17 NCAA Regional Appearances: 1952, 1962, 1963, 1983, 1985, 1986, 2005, 2006, 2007, 2009, 2010, 2011, 2012, 2013, 2014, 2015, 2017

2017 OREGON STATE BASEBALL 2007 NATIONAL CHAMPIONS



2007 National Champions Beavers Go Back-To-Back

The 2007 season was a special year for the Oregon State baseball team. The Beavers became just the fifth NCAA team to win back-to-back titles, and did so on the heels of their third consecutive trip to the College World Series in Omaha.

Oregon State was led by two of the most recognizable players in school history in Mitch Canham and Darwin Barney. OSU was buoyed on the mound by Mike Stutes, who ended the season with 12 victories - three came in the postseason, including two in the College World Series. The Beavers were blessed with a cast of players that included Joe Paterson, Daniel Turpen, Eddie Kunz, Jordan Lennerton, John Wallace, Joey Wong and others, who truly embraced the team concept and helped deliver spectacular performances throughout the College World Series and the postseason.

The Beavers swept through the postseason, going 11-1 en route to their second straight national championship.

• Oregon State trailed for just one inning during the College World Series, which consisted of a little less than 45 full innings for the Beavers. North Carolina held a 1-0 lead after one inning in the final game, but the Beavers answered back with three runs in the second to help boost them to the 9-3 win.

• Oregon State became the first team ever to win four straight CWS games by at least six runs. The Beavers' closest victory came in their first game, a 3-2 victory over Cal State Fullerton.

• Oregon State became just the sixth NCAA team to sweep its way through the College World Series. And OSU was the back-to-back title holder since the NCAA went to a best-of-three championship series.

• Jorge Reyes was named the College World Series Most Outstanding Player. Reyes went 2-0 at the World Series, defeating Cal State Fullerton and North Carolina.

• Oregon State opened the postseason as the No. 3 seed at the Charlottesville Regional on the campus of the University of Virginia. By winning the College World Series, Oregon State became the first No. 3 seed to do so.

• The Beavers opened postseason play by defeating Rutgers, 5-1. They lost their next game in 13 innings to Virginia, 7-4, but then went on win their next 10 games, the final one coming in Omaha.

• Oregon State came from a 3-0 deficit in the final game of the Charlottesville Regional to advance to a Super Regional against Michigan. Against UVA, OSU scored four runs in the final two innings and held on through a Joe Paterson victory to advance.

• The Beavers one-hit Michigan in the first game of the Super Regional at Goss Stadium, and scored a run in the ninth for the win. OSU dominated the second game, 8-2, to advance to the College World Series.

• Oregon State pitchers posted an incredible 2.57 earned run average through the postseason. Opponents hit just .210 against them and collected only 83 hits in 112 innings.

• Oregon State returned to Parker Plaza on the OSU campus after returning from Omaha and celebrated the second title in front of an estimated crowd of 6,000.

• Fifteen players on the championship squad would end up being drafted by Major League clubs at some point during their tenure at Oregon State. Two more ended up signing contracts as undrafted free agents.

• OSU finished the season with 49 victories, one off tying the school record.

2007 Roster

No.	Pitchers	Yr.	B-T	Ht.	Wt.	Hometown		
32	Reed Brown	Jr.	R-R	6-4	210	Edmonds, Wash.		
24	Brian Budrow	So.	R-R	6-3	220	Glendale, Ariz.		
36	Bryn Card	Fr.	L-L	6-3	195	Klamath Falls, Ore.		
30	Kyle Foster	Jr.	L-L	6-2	190	Castle Rock, Wash.		
18	Mark Grbavac	So.	R-R	6-0	180	Portland, Ore.		
	Chad Hegdahl	So.	L-L	6-2	180	Ashland, Ore.		
4	Greg Keim	Sr.	R-R	5-11	175	Ontario, Ore.		
2	Blake Keitzman		L-L	5-11	170	Roseburg, Ore.		
38	Josh Keller	So.	R-R	6-4	240	Portland, Ore.		
	Eddie Kunz	Jr.	R-R	6-6	250	Portland, Ore.		
17	Anton Maxwell	Sr.	L-L R-R	5-9 6-3	185 220	Anchorage, AK		
19	Jake McCormic	кы. Fr.	R-R	6-3 6-5	220	Marysville, Calif.		
26	Chad Nading Joe Paterson	гı. Jr.	n-n L-L	6-1	205	Anchorage, AK McMinnville, Ore.		
20	Tyrell Poggeme				180	Lowell, Ore.		
23	Jorge Reves	Fr.	R-R	6-2	175	Warden, Wash.		
20	Kraig Sitton	Fr.	L-L	6-5	170	McMinnville, Ore.		
31	Alex Sogard	Fr.	L-L	6-3	210	Phoenix, Ariz.		
33	Mike Stutes	Jr.	R-R	6-1	185	Lake Oswego, Ore.		
28	Daniel Turpen	Jr.	R-R	6-4	215	McMinnville, Ore.		
No.	Catchers	Yr.	B-T	Ht.	Wt.	Hometown		
12	Erik Ammon	Jr.	B-R	5-11	195	Salem, Ore,		
11	Mitch Canham		L-R	6-2		Lake Stevens, Wash.		
27	Rvan Ortiz	Fr.	R-R	6-3	185	San Diego, Calif.		
39	Dale Solomon	Fr.	R-R	5-11	220	Moreno Valley, CA		
No.	Infielders	Yr.	В-Т	Ht.	Wt.	Hometown		
6	Darwin Barney	Jr.	R-R	5-10	173	Beaverton, Ore.		
	Hunter Beaty	Fr.	S-R	6-0	155	Mercer Island, WA		
14	Brett Casey	Fr.	S-R	6-1	180	Corvallis, Ore.		
16	Jackson Evans	Fr.	R-L	6-1	170	Vancouver, Wash.		
29	Drew George	Jr.	S-R	6-2	181	Lebanon, Ore.		
34	Joey Lakowske	Fr.	L-R	6-2	195	Corvallis, Ore.		
15	Lonnie Lechelt		R-R	6-0	195	Kennewick, Wash.		
37	Jordan Lenner				230	Langley, B.C.		
8	Jason Ogata	So.	R-R	6-0	190	Portland, Ore.		
	Joe Pratt	Fr.	R-R	6-0	190	Monmouth, Ore.		
1	Joey Wong	Fr.	L-R	5-10		Salem, Ore.		
No.	Outfielders	Yr.	B-T	Ht.	Wt.	Hometown		
	Scott Berke	Fr.	R-R	5-11	180	Las Vegas, Nev.		
20	Chris Hopkins	Jr.	R-R	5-11	170	Oakland, Calif.		
22	Koa Kahalehoe	50. Sr.	L-L R-L	5-9	185 215	Las Vegas, Nev.		
3 21	Mike Lissman Scott Santschi		R-L L-R	6-0 6-0	215 190	Ontario, Ore. Vancouver, Wash.		
35	John Wallace	So.	L-R	6-0	205	Reno, Nev.		
9	Braden Wells	зо. Jr.	R-R	6-0	205	Glendale, Ariz.		
	d Coach: Pat Cas		n-n	0-0	203	Gieriuale, Ariz.		
	ciate Head Coa		Jan Si	hence	r			
				501100				
Assistant Coach: Marty Lees Assistant Coach: David Wong								
Undergraduate Assistant Coach: Kurt Steele								
Athletic Trainer: David Stricklin								
Assi	stant Athletic T	raine	er: Kei	ita Sh	imada	3		
Man	agers: Peter Hug	hes,	, Briar	1 Pecc	r			
Adm	inistrative Assi	stan	ts: St	ephar	nie Ko	ndos, Lexi Crawford		
Head Groundskeeper: Al Kirk								
	rts Information:							
Radio Broadcaster: Mike Parker								



2007 NATIONAL CHAMPIONS

1 0

2 2

0 2

June 1 • Charlottesville, Va. Oregon State 5	-
Rutgers 1	
Oregon State O 1 1 0 3 0 0 0 0 - 5 11 Rutgers 1 0 0 0 0 0 0 0 0 - 1 7 WP-Paterson, Joe (8-6) SV-Turpen, Daniel (1) LP-Healing, Steve (10-4) T-2:23 A-2097	1
June 2 • Charlottesville, Va.	_
Virginia 7 Oregon State 4	
<i>13 Innings</i> Virginia 1000101001003-7110 Oregon State2000010001000400 WP-Lambert, Casey (3-2) LP-Kunz, Eddie (2-1) T-4:53 A-3212 HR OSU - Barney, Darwin	
June 4 • Charlottesville, Va.	
Rutgers 2	_
Oregon State 5	
3	3 4
June 4 • Charlottesville, Va.	
Oregon State 5	-
Virginia 3	
	1 4
<u>June 5 • Charlottesville, Va.</u> Virginia 3	-
Oregon State 7	
Virginia 0 3 0 0 0 0 0 0 0 - 3 7 Oregon State 2 3 0 0 0 2 0 0 X - 7 12 WP-Kunz, Eddie (3-1) SV-Paterson, Joe (1) LP-Lambert, Casey (3-3) T-3:04 A-2389 HR OSU - Lechelt, Lonnie	1
Corvallis Super Regional	
	-
June 10 • Corvallis, Ore.	-
Oregon State 1	
<u>Oregon State 1</u> Michigan O	
Michigan O	

 Oregon State 0
 0
 0
 0
 0
 1
 1
 1
 0

 Michigan
 0
 0
 0
 0
 0
 0
 0
 0
 4
 0

 WP-Paterson, Joe (10-6)
 SV-Kunz, Eddie (11)
 LP-Putnam, Zach (8-5)
 T-2:32
 A-3284
 T-2:32
 A-3284

2007 Postseason Statistics												
		20	U 7	PO	stsei	asor	1 51	atis	STIC	S		
Player Santschi, Scott Wallace, John Barney, Darwin Wong, Joey Ogata, Jason Hopkins, Chris Lissman, Mike Wells, Braden Lechelt, Lonnie Canham, Mitch Lennerton, Jorda	AVG .417 .364 .347 .340 .308 .294 .294 .279 .263 .256 .250	G/GS 9/8 9/6 12/12 12/12 9/6 12/12 12/12 12/4 12/12 12/11 12/12	AB 24 22 49 47 26 51 43 19 43 48 45	4 1 6 10 1 8 1 0 1 14 1 9 1 4 7 4 1	H RBI 0 7 8 6 17 11 6 7 8 7 15 4 12 8 5 0 11 3 12 6 11 6	2 (1 2 2 (2 (3 (1 (0 (4 (0 () 1 2 0) 2) 0) 0	7 3 7 4 2 6 10 1 2 4	SO 2 8 4 11 7 6 7 7 7 17 12 14	BB-ATT 0-0 2-2 3-3 0-0 1-1 4-5 2-2 2-3 3-3 1-1 0-0	SLG .625 .591 .383 .308 .412 .442 .263 .535 .313 .533	0BA .548 .423 .431 .415 .345 .390 .426 .333 .304 .339 .339 .333
Ammon, Erik Kahalehoe, Koa	.000.	2/1 5/0	1	0) ()	1	0	0-0	.000.	.500
Ortiz, Ryan Totals	.000 .298	1/0 12/12	0 419	0 77 12	0 0 5 65	0 (16 ;) () 3 13		0 95	0-0 18-20	.000 .444	1.000 .389
Pitcher Grbavac, Mark Maxwell, Anton Keim, Greg Paterson, Joe Turpen, Daniel Reyes, Jorge Kunz, Eddie Stutes, Mike Keitzman, Blake Totals	ERA 0.00 0.00 1.11 1.96 2.13 3.24 4.50 9.00 2.57	0-0 3-0 1-0 3-0 1-1 3-0 0-0	SV 0 0 2 2 0 2 0 0 6	G/GS 4/C 2/C 1/C 9/ 4/2 4/4 5/C 5/E 2/C			8.1 10.0 1.0	3 0 16 12 20 7 22 1 3	0 (4 (4 4 6 (4 (5 1)	3 1 1 2 3 2 4 6 5 7 3 3 5 17 1 0	4 .: 0 .(1 .: 20 14 11 .: 3 28 .: 1 .:	AVG H 250 333 .190 .188 220 .241 202 500 210
Totais	2.57	11-1	6	12/12			2.0	83 3	4 3/	2 39	82 .	210
lichigan regon State ichigan O C regon State O 4 (P-Stutes, Mike (2-Wilson, Mike (3:00 A-3178 R MICH - Rose, E	(10-4) 7-1)			- 2 - 8	4 0 8 0	UC- Oreg WP- LP-E T-2:	Irvine gon S Turpe Bergn 59 A-	Stat C tate C en, Da nan, C 2992) () () () () () () () () () () () () () () () () () () (an (0-4)	D 1 1	
Colle	ge Wo	orld S	erie	S		Jur	e 23	l • Or	naha	, Neb.		
une 16 • Omal	ha. Ne	b.									-	
	,					ION	th C	aroli Stat			4 11	
regon State al-State Fulle regon State 1 1 SF Fullerton 0 C /P-Reyes, Jorge V-Kunz, Eddie (12 P-Roemer, Wes (-2:59 A-26559	erton 1 0 0 0 1 0 (6-3) 2) (11-7)	3 2 0 0 1 0 0 0	1 0	- 2	7 1 6 1	Nor Ore VP- SV-I LP-\ T-3: HR (th C gon ch Car gon S Reye Paters Vhite 17 A-2 JSU -	Stat colinal tate C s, Jor son, J , Alex 2688 Lenn	e) 0 () 2 ⁻ ge (7- oe (2) (6-7) 7	, Jordan	11 1 1 1 2 4 1	0 - 4 X - 11
al-State Fulle regon State 1 1 SF Fullerton 0 C /P-Reyes, Jorge V-Kunz, Eddie (12 P-Roemer, Wes (2:59 A-26559 R OSU - Lissmar	erton 1 0 0 1 0 (6-3) 2) (11-7) n, Mike;	3 2 0 0 1 0 0 0	1 0	- 2		Nor Ore VP- SV-I LP-\ T-3: HR (HR (Jur	th C gon Car gon S Reye Paters Vhite I7 A-2 JNC - JNC -	Stat colinal tate C s, Jor son, J Alex 2688 Lenn John	2 0 0 9 2 ⁻¹ ge (7- oe (2) (6-7) 7 erton son, E maha	1 0 1 2 3) , Jordan	11 1 1 1 2 4 1	
al-State Fulle regon State 1 1 SF Fullerton O C /P-Reyes, Jorge V-Kunz, Eddie (12 P-Roemer, Wes (erton 1 0 0 1 0 (6-3) 2) (11-7) n, Mike; , Nick	3 2 0 0 1 0 0 0	1 0	- 2		Nor Ore VP- SV-I LP-\ T-3: HR (HR (Jur Ore	th C gon ch Car gon S Reye Paters Vhite 17 A-2 JSU - JNC - JNC - e 24 gon	Stat rolina(tate C s, Jor son, J , Alex 2688 Lenn John	2 0 0 9 2 7 9e (7- 0e (2) (6-7) 7 erton son, E maha 8	I O 1 2 3) Jordan Benji	11 1 1 1 2 4 1	

2005, 2006 PAC-10 CHAMPIONS • 2013, 2014, 2017 PAC-12 CHAMPIONS • 2006 & 2007 NATIONAL CHAMPIONS 5 College World Series Appearances: 1952, 2005, 2006, 2007, 2013 | 6 NCAA Super Regional Appearances: 2005, 2006, 2007, 2011 2013, 2017 17 NCAA Regional Appearances: 1952, 1962, 1963, 1983, 1985, 1986, 2005, 2006, 2007, 2009, 2010, 2011, 2012, 2013, 2014, 2015, 2017

Twitter.com/BeaverBaseball Instagram.com/BeaverBaseball Facebook.com/OregonStateBaseball

2017 OREGON STATE BASEBALL 2006 NATIONAL CHAMPIONS



2006 National Champions **OSU Wins Its First Title**

Oregon State went to the 2006 College World Series in Omaha as veterans after the Beavers made their second all-time appearance at the CWS in 2005.

The Beavers returned a number of players who made the 2005 appearance, and who were bounced after two games. That left them hungry, knowing they wanted more. And in 2006, they did not disappoint as Oregon State went 6-2 over eight games in Omaha to claim its first national championship.

The Beavers dispatched of North Carolina in the national title series. Oregon State lost to the Tar Heels, 4-3, in the first game, and saw itself behind UNC, 5-0, after three-and-a-half innings, but the Beavers scored seven in the bottom of the fourth and forced a third game after an 11-7 victory. A North Carolina error in the eighth gave the Beavers a run, breaking a 2-2 tie in the deciding game, and ultimately, the victory.

That national championship victory made the Beavers the first NCAA title holder from the Pacific-10 Conference since USC in 1998.

• Oregon State became the first team from the Pacific Northwest to win the national title, and the first from the northern part of the country to win it in 40 years.

• The Beavers were the first team to ever face six elimination games at the College World Series. And OSU became the first national championship club to win despite losing two games in Omaha.

• Oregon State opened its trip in Omaha by losing to Miami, 11-1. By virtue of that loss, the Beavers became just the second team in the last 25 years to win the title after losing their first game.

• Right-handed starter Jonah Nickerson was named the Most Oustanding Player of the College World Series. He made three CWS appearances, throwing 21 2/3 innings, allowing just four runs (two earned), 12 hits and four walks. Nickerson struck out 19.

• Nickerson ended the postseason with a 4-0 record, winning at least one game in the NCAA Regional, NCAA Super Regional and College World Series. He threw 36 2/3 innings over five games and allowed just 20 hits to go along with 34 strikeouts and a 1.23 ERA.

• Nickerson paced the Oregon State pitching staff, which saw eight pitchers contribute in the postseason run. Only one pitcher had an ERA above 5.00, and the team combined to limit opponents to a .219 batting average.

• Offensively, the Beavers finished with a .302 average as a team through 13 postseason games. Tyler Graham paced the way for the Beavers with a .426 batting average while Bill Rowe was close behind with a .419 mark. His 18 runs batted in led the team.

• Oregon State opened the postseason by hosting an NCAA Regional and the Beavers outscored their opponents - Wright State, Kansas and Hawaii - by a combined 28-9 mark. Oregon State never trailed during regional play.

• The Beavers defeated Stanford, 4-3, to open Super Regional play at Goss in the next round, then shut out the Cardinal, 15-0, in the second game to advance to Omaha. The 15-run win marked the second-biggest in the school's postseason history and was just the second shutout ever thrown, at the time, by OSU pitchers in NCAA play.

• Oregon State advanced to the postseason by winning the Pac-10 title and was named a No. 1 seed at its own regional.

• The Beavers ended the 2006 season with 50 victories, a school-record. It eclipsed the previous record of 46 set in 2005.

2006 Roster

No.	Pitchers	Yr.	В-Т	Ht.	Wt.	Hometown		
42	Bret Bochsler	Fr.	L-L	6-1	170	Redmond, Wash.		
32 2	Reed Brown Dallas Buck	So.	R-R R-R	6-4	210	Edmonds, Wash.		
2 24	Brian Budrow	Jr. Fr.	R-R	6-3 6-4	210 215	Newberg, Ore. Glendale, Ariz.		
24 46	Bryn Card	FI. Fr.	n-n L-L	6-3	175	Klamath Falls, Ore.		
40 18	Mark Grbavac	FI. Fr.	R-R	6-0	180	Portland. Ore.		
6	Kevin Gunderso			5-10	165	Portland, Ore.		
4	Greg Keim	Jr.	R-R	5-11	175	Ontario, Ore.		
36	Jon Koller	Sr.	R-R	6-6	230	Carlsbad, Calif.		
44	Eddie Kunz	So.	R-R	6-5	250	Portland, Ore.		
17	Anton Maxwell		L-L	5-9	180	Anchorage, Alas.		
34	Jonah Nickerso			6-1	195	Oregon City, Ore.		
26	Joe Paterson	So.	L-L	6-1	195	McMinnville, Ore.		
31	Alex Sogard	Fr.	L-L	6-3	200	Phoenix, Ariz.		
33	Mike Stutes	So.	R-R	6-1	185	Lake Oswego, Ore.		
27	Rob Summers	Fr.	R-R	6-0	188	Beaverton, Ore.		
28	Daniel Turpen	So.	R-R	6-4	215	McMinnville, Ore.		
No.	Catchers	Yr.	B-T	Ht.	Wt.	Hometown		
12	Erik Ammon	So.	R-R	5-11	195	Salem, Ore.		
11	Mitch Canham	So.	L-R	6-2	212	Lake Stevens, Wash.		
1	Casey Prisema	n So.	R-R	6-1	195	Woodinville, Wash.		
39	Dale Solomon	Fr.	R-R	5-11	205	Moreno Valley, Calif.		
No.	Infielders	Yr.	B-T	Ht.	Wt.	Hometown		
10	Darwin Barney	So.	R-R	5-10	175	Beaverton, Ore.		
30	Brett Casey	Fr.	S-R	6-0	170	Corvallis, Ore.		
16	Cory Ellis	Fr.	R-R	5-7	160	Portland, Ore.		
14	Ryan Gipson	Sr.	R-R	5-11	182	Central Point, Ore.		
3	Chris Kunda	Sr.	R-R	6-0	175	Philomath, Ore.		
15	Lonnie Lechelt		R-R	6-0	193	Kennewick, Wash.		
29	Shea McFeely	Sr.	R-R	6-1	210	Federal Way, Wash.		
41	Sean Rockey	Fr.	R-R	6-0	180	Sammamish, Wash.		
38	Bill Rowe	Sr.	L-L	6-3	230	Ashland, Ore.		
No. 40	Outfielders Derek Engelke	Yr. So.	B-T L-L	Ht. 5-10	Wt. 175	Hometown Newberg, Ore.		
9	Cole Gillespie	Jr.	R-R	6-1	200	West Linn, Ore.		
21	Tyler Graham	Jr.	R-R	6-1	185	Great Falls, Mont.		
22	Koa Kahalehoe	Fr.	L-L	5-10	195	Las Vegas, Nev.		
45	Joey Lakowske		L-R	6-2	195	Corvallis, Ore.		
20	Greg Laybourn		R-R	5-10	190	Portland, Ore.		
8	Mike Lissman	Jr.	R-R	6-0	200	Ontario, Ore.		
19 23	Jake McCormic Scott Santschi		R-R L-R	6-3 6-0	225 190	Marysville, Calif. Vancouver, Wash.		
37	Geoff Wagner	Sr.	L-L	6-2	215	Redmond, Ore.		
35	John Wallace	Fr.	L-R	6-0	200	Reno, Nev.		
Head	I Coach: Pat Cas	sey						
Asso	ciate Head Coa	ich: [)an S	pence	r			
	stant Coach: Ma							
	nteer Assistant							
	tor of Operatio					ne		
Athletic Trainers: David Stricklin, Travis Tims Managers: Peter Hughes, Brian Pecor								
Administrative Assistant: Stephanie Kondos								
Academics: Ardell Bailey								
Equipment: Tom Williams								
	l Groundskeepe							
	ts Information: n: .leff Taylor	κiμ t	diiSC					
	Video: Jeff Taylor Radio Broadcaster: Mike Parker							



2006 NATIONAL CHAMPIONS

Corvallis Regional

June 2 • Corvallis, Ore.	
Wright State 3	Player AVG
Oregon State 5	Graham, Tyler .426
oregon state s	Rowe, Bill .419
Wright State 0 0 0 0 2 1 0 0 0 - 3 7 1	Gillespie, Cole .388
Oregon State 1 0 0 2 0 0 0 2 X - 5 9 2	Lissman, Mike .313 Wallace, John .293
WP-Kunz, Eddie (2-0)	Canham, Mitch .289
SV-Gunderson, Kevin (16)	Barney, Darwin .259
LP-Smith, Joe (3-1)	McFeely, Shea .250
T-2:39 A-2587	Kunda, Chris .229
HR OSU - Gillespie, Cole	Gipson, Ryan .200 Santschi, Scott .154
	Wagner, Geoff .000
June 3 • Corvallis, Ore.	Ammon, Erik .000
Kansas 3	Kahalehoe, Koa .000 Totals .302 1
Oregon State 11	
	Pitcher ERA
Kansas 000010020-341	Grbavac, Mark 0.00
Oregon State 0 7 0 2 0 0 0 2 X - 11 11 1	Turpen, Daniel 0.87 Nickerson, Jonah 1.23
WP-Nickerson, Jonah (10-4)	Paterson, Joe 1.69
LP-Land, S. (5-7) T-2:34 A-2967	Gunderson, Kevin 1.88
HR OSU - Kunda, Chris 2	Stutes, Mike 4.80
HR KU - Simpson; Price, Ry.	Kunz, Eddie 4.91 Buck, Dallas 5.40
nn Ro-Bimpaon, rnee, rry.	Totals 2.95
June 4 • Corvallis, Ore.	
Oregon State 12	T-2:42 A-25417
Hawaii 3	HR UM - Raben, Dennis
	THEOM HOUSEN, DENNIS
Oregon State 1 0 3 0 1 0 3 4 0 -12 13 1	June 19 • Omaha, Neb
Hawaii 000201000-392	Oregon State
WP-Stutes, Mike (7-2)	Georgia
LP-Daly, Matt (6-2)	Georgia
T-3:23 A-2783	Oregon State 0 1 1 2 C
	Georgia 0 0 1 0
Corvallis Super Regional	WP-Nickerson, Jonah (12-
	SV-Gunderson, Kevin (18)
June 10 • Corvallis, Ore.	LP-Westphal, Mickey (7-3)
Stanford 3	
	T-2:45 A-17135
Oregon State 4	
	T-2:45 A-17135 HR UG - Wyatt, Jonathan
Stanford 0 0 2 0 1 0 0 0 - 3 8 3	T-2:45 A-17135 HR UG - Wyatt, Jonathan June 20 • Omaha, Ne
Stanford 0 2 0 1 0 0 - 3 8 3 Oregon State 1 0 2 0 0 1 0 - 3 8 3	T-2:45 A-17135 HR UG - Wyatt, Jonathan June 20 • Omaha, Ne Oregon State
Stanford 0 2 0 1 0 0 - 3 8 3 Oregon State 1 0 2 0 0 1 0 X - 4 7 0 WP-Buck, Dallas (12-2) 0 0 1 0 X - 4 7 0	T-2:45 A-17135 HR UG - Wyatt, Jonathan June 20 • Omaha, Ne
Stanford 0 2 0 1 0 0 - 3 8 3 Oregon State 1 0 2 0 0 1 0 X - 4 7 0 WP-Buck, Dallas (12-2) SV-Gunderson, Kevin (17) 1	T-2:45 A-17135 HR UG - Wyatt, Jonathan June 20 • Omaha, Nel Oregon State Miami
Stanford 0 2 0 1 0 0 - 3 8 3 Oregon State 1 0 2 0 0 1 0 X - 4 7 0 WP-Buck, Dallas (12-2) SV-Gunderson, Kevin (17) LP-Reynolds, Greg (7-6) -	T-2:45 A-17135 HR UG - Wyatt, Jonathan June 20 • Omaha, Ne Oregon State Miami Oregon State 1 O 4 1
Stanford 0 0 2 0 1 0 0 - 3 8 3 Oregon State 1 0 2 0 0 1 0 X - 4 7 0 WP-Buck, Dallas (12-2) SV-Gunderson, Kevin (17) LP-Reynolds, Greg (7-6) T-2:46 A-3173	T-2:45 A-17135 HR UG - Wyatt, Jonathan June 20 • Omaha, Nel Oregon State Miami Oregon State 1 0 4 1 Miami 0 0 0 0 0 0
Stanford 0 2 0 1 0 0 - 3 8 3 Oregon State 1 0 2 0 0 1 0 X - 4 7 0 WP-Buck, Dallas (12-2) SV-Gunderson, Kevin (17) LP-Reynolds, Greg (7-6) -	T-2:45 A-17135 HR UG - Wyatt, Jonathan June 20 • Omaha, Nel Oregon State Miami Oregon State 1 0 4 1 Miami 0 0 0 0 0 WP-Stutes, Mike (8-2)
Stanford 0 0 2 0 1 0 0 - 3 8 3 Oregon State 1 0 2 0 0 1 0 X - 4 7 0 WP-Buck, Dallas (12-2) SV-Gunderson, Kevin (17) LP-Reynolds, Greg (7-6) -	T-2:45 A-17135 HR UG - Wyatt, Jonathan June 20 • Omaha, Nel Oregon State Miami Oregon State 1 0 4 1 Miami 0 0 0 0 0 0
Stanford 0 0 2 0 1 0 0 - 3 8 3 Oregon State 1 0 2 0 0 1 0 X - 4 7 0 WP-Buck, Dallas (12-2) SV-Gunderson, Kevin (17) LP-Reynolds, Greg (7-6) -	T-2:45 A-17135 HR UG - Wyatt, Jonathan June 20 • Omaha, Nel Oregon State Miami Oregon State 1 0 4 1 Miami 0 0 0 0 0 WP-Stutes, Mike (8-2) LP-Gutierrez, Carlos (9-7)
Stanford 0 0 2 0 0 0 - 3 8 3 Oregon State 1 0 2 0 0 1 0 X - 4 7 0 WP-Buck, Dallas (12-2) SV-Gunderson, Kevin (17) LP-Reynolds, Greg (7-6) -	T-2:45 A-17135 HR UG - Wyatt, Jonathan June 20 • Omaha, Nel Oregon State Miami Oregon State 1 0 4 1 1 Miami 0 0 0 0 0 0 WP-Stutes, Mike (8-2) LP-Gutierrez, Carlos (9-7) T-3:03 A-26241
Stanford 0 0 2 0 1 0 0 - 3 8 3 Oregon State 1 0 2 0 0 1 0 X - 4 7 0 WP-Buck, Dallas (12-2) SV-Gunderson, Kevin (17) LP-Reynolds, Greg (7-6) -	T-2:45 A-17135 HR UG - Wyatt, Jonathan June 20 • Omaha, Nel Oregon State Miami Oregon State 1 O 4 1 1 Miami O 0 0 0 0 WP-Stutes, Mike (8-2) LP-Gutierrez, Carlos (9-7) T-3:03 A-26241 HR OSU - McFeely, Shea HR UM - Raben, Dennis
Stanford 0 0 2 0 0 0 - 3 8 3 Oregon State 1 0 2 0 0 1 0 X - 4 7 0 WP-Buck, Dallas (12-2) SV-Gunderson, Kevin (17) LP-Reynolds, Greg (7-6) -	T-2:45 A-17135 HR UG - Wyatt, Jonathan June 20 • Omaha, Nel Oregon State Miami Oregon State 1 0 4 1 1 Miami 0 0 0 0 0 WP-Stutes, Mike (8-2) LP-Gutierrez, Carlos (9-7) T-3:03 A-26241 HR OSU - McFeely, Shea HR UM - Raben, Dennis June 21 • Omaha, Nel
Stanford 0 2 0 1 0 0 - 3 8 3 Oregon State 1 0 2 0 0 1 0 X - 4 7 0 WP-Buck, Dallas (12-2) SV-Gunderson, Kevin (17) LP-Reynolds, Greg (7-6) T-2:46 A-3173 HR STAN - Rapaport, Jim June 11 • Corvallis, Ore. Oregon State 15 Stanford 0 0	T-2:45 A-17135 HR UG - Wyatt, Jonathan June 20 • Omaha, Nel Oregon State Miami Oregon State 1 0 4 1 1 Miami 0 0 0 0 0 WP-Stutes, Mike (8-2) LP-Gutierrez, Carlos (9-7) T-3:03 A-26241 HR OSU - McFeely, Shea HR UM - Raben, Dennis June 21 • Omaha, Nel Rice
Stanford 0 0 2 0 0 0 - 3 8 3 Oregon State 1 0 2 0 0 1 0 X - 4 7 0 WP-Buck, Dallas (12-2) SV-Gunderson, Kevin (17) LP-Reynolds, Greg (7-6) T-2:46 A-3173 HR STAN - Rapaport, Jim June 11 • Corvallis, Ore. Oregon State 15 Stanford 0 0 0 0 Oregon State 4 0 6 0 2 1 -15 19 0	T-2:45 A-17135 HR UG - Wyatt, Jonathan June 20 • Omaha, Nel Oregon State Miami Oregon State 1 0 4 1 1 Miami 0 0 0 0 0 WP-Stutes, Mike (8-2) LP-Gutierrez, Carlos (9-7) T-3:03 A-26241 HR OSU - McFeely, Shea HR UM - Raben, Dennis June 21 • Omaha, Nel
Stanford 0 0 1 0 0 - 3 8 3 Oregon State 1 0 2 0 0 1 0 X - 4 7 0 WP-Buck, Dallas (12-2) SV-Gunderson, Kevin (17) LP-Reynolds, Greg (7-6) T-2:46 A-3173 HR STAN - Rapaport, Jim June 11 • Corvallis, Ore. Oregon State 15 Stanford 0 Oregon State 4 0 6 2 2 1 -15 19 0 Stanford 0 0 0 0 0 0 5 1	T-2:45 A-17135 HR UG - Wyatt, Jonathan June 20 • Omaha, Nel Oregon State Miami Oregon State 1 0 4 1 Miami 0 0 0 0 0 WP-Stutes, Mike (8-2) LP-Gutierrez, Carlos (9-7) T-3:03 A-26241 HR OSU - McFeely, Shea HR UM - Raben, Dennis June 21 • Omaha, Nel Rice Oregon State
Stanford 0 2 0 1 0 0 - 3 8 3 Oregon State 1 2 0 0 1 0 X - 4 7 0 WP-Buck, Dallas (12-2) SV-Gunderson, Kevin (17) LP-Reynolds, Greg (7-6) 1	T-2:45 A-17135 HR UG - Wyatt, Jonathan June 20 • Omaha, Nel Oregon State Miami Oregon State 1 0 4 1 1 Miami 0 0 0 0 0 0 WP-Stutes, Mike (8-2) LP-Gutierrez, Carlos (9-7) T-3:03 A-26241 HR OSU - McFeely, Shea HR UM - Raben, Dennis June 21 • Omaha, Nel Rice Oregon State Rice 0 0 0 0 0 0
Stanford 0 2 0 1 0 0 - 3 8 3 Oregon State 1 0 2 0 0 1 0 X - 4 7 0 WP-Buck, Dallas (12-2) SV-Gunderson, Kevin (17) LP-Reynolds, Greg (7-6) T-2:46 A-3173 HR STAN - Rapaport, Jim June 11 • Corvallis, Ore. O O O O June 11 • Corvallis, Ore. O O O O O Stanford 0 Oregon State 15 Stanford O O O 0 0 0 0 0 0 15 1 WP-Nickerson, Jonah (11-4) LP-Gallagher, Nolan (5-5) S 1	T-2:45 A-17135 HR UG - Wyatt, Jonathan June 20 • Omaha, Nel Oregon State Miami Oregon State 1 0 4 1 Miami O 0 0 0 0 WP-Stutes, Mike (8-2) LP-Gutierrez, Carlos (9-7) T-3:03 A-26241 HR OSU - McFeely, Shea HR UM - Raben, Dennis June 21 • Omaha, Neb Rice Oregon State Rice 0 0 0 0 0 Oregon State 0 0 3 0 0
Stanford 0 2 0 1 0 0 - 3 8 3 Oregon State 1 2 0 0 1 0 X - 4 7 0 WP-Buck, Dallas (12-2) SV-Gunderson, Kevin (17) LP-Reynolds, Greg (7-6) 1	T-2:45 A-17135 HR UG - Wyatt, Jonathan June 20 • Omaha, Nel Oregon State Miami Oregon State 1 0 4 1 1 Miami Oregon State 2 Miami Oregon State 3 Oregon State 4 Miami Oregon State 5 Miami Oregon State 6 Miami O 0 0 0 0 WP-Stutes, Mike (8-2) LP-Gutierrez, Carlos (9-7) T-3:03 A-26241 HR OSU - McFeely, Shea HR UM - Raben, Dennis June 21 • Omaha, Net Rice Oregon State Rice 0 0 0 0 0 Oregon State 0 0 3 0 0 WP-Turpen, Daniel (3-0)
Stanford 0 2 0 1 0 0 - 3 8 3 Oregon State 1 2 0 0 1 0 X - 4 7 0 WP-Buck, Dallas (12-2) SV-Gunderson, Kevin (17) LP-Reynolds, Greg (7-6) 1	T-2:45 A-17135 HR UG - Wyatt, Jonathan June 20 • Omaha, Nel Oregon State Miami Oregon State 1 0 4 1 1 Miami 0 0 0 0 0 0 WP-Stutes, Mike (8-2) LP-Gutierrez, Carlos (9-7) T-3:03 A-26241 HR 0SU - McFeely, Shea HR UM - Raben, Dennis June 21 • Omaha, Net Rice Oregon State Rice 0 0 0 0 0 0 WP-Turpen, Daniel (3-0) LP-Crow, Craig (8-3)
Stanford 0 0 2 0 1 0 0 - 3 8 3 Oregon State 1 0 2 0 0 1 0 X - 4 7 0 WP-Buck, Dallas (12-2) SV-Gunderson, Kevin (17) LP-Reynolds, Greg (7-6) T-2:46 A-3173 HR STAN - Rapaport, Jim June 11 • Corvallis, Ore. O O O 0 June 11 • Corvallis, Ore. O Oregon State 15 Stanford 0 Oregon State 15 Stanford 0 O 0 1 1 1 1 1	T-2:45 A-17135 HR UG - Wyatt, Jonathan June 20 • Omaha, Nel Oregon State Miami Oregon State 1 0 4 1 1 Miami Oregon State 2 Miami Oregon State 3 Oregon State 4 Miami Oregon State 5 Miami Oregon State 6 Miami O 0 0 0 0 WP-Stutes, Mike (8-2) LP-Gutierrez, Carlos (9-7) T-3:03 A-26241 HR OSU - McFeely, Shea HR UM - Raben, Dennis June 21 • Omaha, Net Rice Oregon State Rice 0 0 0 0 0 Oregon State 0 0 3 0 0 WP-Turpen, Daniel (3-0)
Stanford 0 0 2 0 1 0 0 - 3 8 3 Oregon State 1 0 2 0 0 1 0 X - 4 7 0 WP-Buck, Dallas (12-2) SV-Gunderson, Kevin (17) LP-Reynolds, Greg (7-6) T-2:46 A-3173 HR STAN - Rapaport, Jim June 11 • Corvallis, Ore. O O O 0 June 11 • Corvallis, Ore. Oregon State 15 Stanford O Oregon State 15 Stanford O O Stanford O Oregon State 4 0 6 2 0 2 1 - 15 19 O Stanford 0 0 0 0 0 0 0 0 1 - 15 19 O Stanford 0 0 0 0 0 0 0 0 1 - 15 19 0 Stanford 0 0 0 0 0 0 0 - 15 1 VP-Nickerson,	T-2:45 A-17135 HR UG - Wyatt, Jonathan June 20 • Omaha, Nel Oregon State Miami Oregon State 1 0 4 1 1 Miami 0 0 0 0 0 0 WP-Stutes, Mike (8-2) LP-Gutierrez, Carlos (9-7) T-3:03 A-26241 HR 0SU - McFeely, Shea HR UM - Raben, Dennis June 21 • Omaha, Net Rice Oregon State Rice 0 0 0 0 0 0 WP-Turpen, Daniel (3-0) LP-Crow, Craig (8-3) T-2:54 A-30335
Stanford 0 0 2 0 1 0 0 - 3 8 3 Oregon State 1 0 2 0 0 1 0 X - 4 7 0 WP-Buck, Dallas (12-2) SV-Gunderson, Kevin (17) LP-Reynolds, Greg (7-6) T-2:46 A-3173 H F 7 0 June 11 • Corvallis, Ore. Oregon State 15 5 1 0 Oregon State 15 5 5 1 0 0 0 0 0 0 0 0 1	T-2:45 A-17135 HR UG - Wyatt, Jonathan June 20 • Omaha, Nel Oregon State Miami Oregon State 1 0 4 1 1 Miami 0 0 0 0 0 0 WP-Stutes, Mike (8-2) LP-Gutierrez, Carlos (9-7) T-3:03 A-26241 HR 0SU - McFeely, Shea HR UM - Raben, Dennis June 21 • Omaha, Net Rice Oregon State Rice 0 0 0 0 0 0 WP-Turpen, Daniel (3-0) LP-Crow, Craig (8-3) T-2:54 A-30335
Stanford 0 0 2 0 1 0 0 - 3 8 3 Oregon State 1 0 2 0 0 1 0 X - 4 7 0 WP-Buck, Dallas (12-2) SV-Gunderson, Kevin (17) LP-Reynolds, Greg (7-6) T-2:46 A-3173 HR STAN - Rapaport, Jim June 11 • Corvallis, Ore. O O O 0 June 11 • Corvallis, Ore. Oregon State 15 Stanford O Oregon State 15 Stanford O O Stanford O Oregon State 4 0 6 2 0 2 1 - 15 19 O Stanford 0 0 0 0 0 0 0 0 1 - 15 19 O Stanford 0 0 0 0 0 0 0 0 1 - 15 19 0 Stanford 0 0 0 0 0 0 0 - 15 1 VP-Nickerson,	T-2:45 A-17135 HR UG - Wyatt, Jonathan June 20 • Omaha, Nel Oregon State Miami Oregon State 1 0 4 1 1 Miami 0 0 0 0 0 0 WP-Stutes, Mike (8-2) LP-Gutierrez, Carlos (9-7) T-3:03 A-26241 HR 0SU - McFeely, Shea HR UM - Raben, Dennis June 21 • Omaha, Net Rice Oregon State Rice 0 0 0 0 0 0 WP-Turpen, Daniel (3-0) LP-Crow, Craig (8-3) T-2:54 A-30335
Stanford 0 0 2 0 1 0 0 - 3 8 3 Oregon State 1 0 2 0 0 1 0 X - 4 7 0 WP-Buck, Dallas (12-2) SV-Gunderson, Kevin (17) LP-Reynolds, Greg (7-6) T-2:46 A-3173 HR STAN - Rapaport, Jim June 11 • Corvallis, Ore. Oregon State 15 Stanford 0 0 0 0 0 0 Oregon State 15 Stanford 0 1 1 1 1 1 1 1 1 1 1 1 1 1 1 1 1	T-2:45 A-17135 HR UG - Wyatt, Jonathan June 20 • Omaha, Nel Oregon State Miami Oregon State 1 0 4 1 1 Miami 0 0 0 0 0 0 WP-Stutes, Mike (8-2) LP-Gutierrez, Carlos (9-7) T-3:03 A-26241 HR 0SU - McFeely, Shea HR UM - Raben, Dennis June 21 • Omaha, Net Rice Oregon State Rice 0 0 0 0 0 0 WP-Turpen, Daniel (3-0) LP-Crow, Craig (8-3) T-2:54 A-30335
Stanford 0 0 2 0 1 0 0 - 3 8 3 Oregon State 1 0 2 0 0 1 0 X - 4 7 0 WP-Buck, Dallas (12-2) SV-Gunderson, Kevin (17) LP-Reynolds, Greg (7-6) T-2:46 A-3173 H F 7 0 June 11 • Corvallis, Ore. Oregon State 15 5 1 0 Oregon State 15 5 5 1 0 0 0 0 0 0 0 0 1	T-2:45 A-17135 HR UG - Wyatt, Jonathan June 20 • Omaha, Nel Oregon State Miami Oregon State 1 0 4 1 1 Miami 0 0 0 0 0 0 WP-Stutes, Mike (8-2) LP-Gutierrez, Carlos (9-7) T-3:03 A-26241 HR 0SU - McFeely, Shea HR UM - Raben, Dennis June 21 • Omaha, Net Rice Oregon State Rice 0 0 0 0 0 0 WP-Turpen, Daniel (3-0) LP-Crow, Craig (8-3) T-2:54 A-30335
Stanford 0 0 2 0 1 0 0 - 3 8 3 Oregon State 1 0 2 0 0 1 0 X - 4 7 0 WP-Buck, Dallas (12-2) SV-Gunderson, Kevin (17) LP-Reynolds, Greg (7-6) T-2:46 A-3173 HR STAN - Rapaport, Jim June 11 • Corvallis, Ore. Oregon State 15 Stanford 0 0 0 0 0 0 0 Oregon State 15 Stanford 0 1 0 1 0 1 1 1 1 1 1 1 1 1 1 1 0	T-2:45 A-17135 HR UG - Wyatt, Jonathan June 20 • Omaha, Nel Oregon State Miami Oregon State 1 0 4 1 1 Miami 0 0 0 0 0 0 WP-Stutes, Mike (8-2) LP-Gutierrez, Carlos (9-7) T-3:03 A-26241 HR 0SU - McFeely, Shea HR UM - Raben, Dennis June 21 • Omaha, Net Rice Oregon State Rice 0 0 0 0 0 0 WP-Turpen, Daniel (3-0) LP-Crow, Craig (8-3) T-2:54 A-30335

1																
		20)06	i Po	st	tse	as	on	St	ati	sti	CS				
Plaver	AVG	G/GS	AB	R	н	RBI	2B	3B	HR	вв	SO	SB-ATT	SL	GO	ва	
Graham, Tyler	.426	13/13	47	13	20	9	2	1	0	З	7	6-7	.5	11 .5	00	
Rowe, Bill	.419	13/13	43	15	18	18	4	1	1	7	6	0-0	.62	8.5	09	
Gillespie, Cole	.388	13/13	49	14	19	7	5	2	2	7	10	1-1	.69	4.5	00	
Lissman, Mike	.313	6/5	16	2	5	2	1	0	Ο	1	2	2-2	.37	5.3	89	
Wallace, John	.293	11/11	41	7	12	4	0	0	Ο	З	13	2-2	.29	З.З	56	
Canham, Mitch	.289	13/13	45	З	13	11	4	0	0	З	10	3-3	.37	В.3	40	
Barney, Darwin	.259	13/13	54	7	14	7	0	0	Ο	6	6	2-4			28	
McFeely, Shea	.250	13/13	48	5	12	8	2	0	2	З	8	0-0	.41	7.3	321	
Kunda, Chris	.229	13/13	48	13	11	11	З	0	2	8	4	0-0	.41	7.3	28	
Gipson, Ryan	.200	3/2	5	2	1	1	1	0	0	2	1	0-0	.40		29	
Santschi, Scott	.154	10/8	26	4	4	2	1	0	1	7	8	0-0			33	
Wagner, Geoff	.000	3/0	З	0	Ο	0	Ο	0	Ο	0	2	0-0			00	
Ammon, Erik	.000	3/0	1	0	Ο	0	Ο	0	Ο	0	1	0-0	.00		00	
<u>Kahalehoe, Koa</u>	.000	3/0	1	0	0	0	0	0	0	0	0	0-0	.00		00	
Totals	.302	13/13	427	85 1	129	80	23	4	8	50	78	16-19	.43	31 .3	191	
Pitcher	ERA	W-L	sv	G/0	ss	CG	SH	I	Р	н	RE	R BB	so	AVG	HR	
Grbavac, Mark	0.00	0-0	0	1,	/0	0	0	C	.1	1	0	0 0	0	.500	0	
Turpen, Daniel	0.87	1-0	0	4	4/1	0	0	10	.1	7	1	1 3	6	.206	0	
Nickerson, Jonah	1.23	4-0	0	5,	/5	0	Ο	36.	22	20	7	5 11	34	.155	З	
Paterson, Joe	1.69	0-1	0	5,	/0	0	Ο	5	.1	2	1	1 3	1	.111	0	
Gunderson, Kevin			5		/0	0	0	14		8	3	3 2	6	.160	1	
Stutes, Mike	4.80		0		/3	0	0	15.	-	19	8	8 4	10	.306	1	
Kunz, Eddie	4.91		0		/0	0	0		.1	6	4	4 3	З	.222	0	
Buck, Dallas	5.40		0		/4	0	0	26.				16 11	22	.290	2	
Totals	2.95	11-2	5	13/	13	0	0	116.	0 9	4 4	0 3	88 37	82	.219	7	
T-2:42 A-25417							J	une	22	• 01	nah	a, Neb.				
HR UM - Raben, D	ennis							reg					2			
							R	lice					0			
June 19 • Omal	na, Ne															
Dregon State		5						rego	n St	ate C) 1	001	00	00-	2	3
Georgia		3					R	ice		C) ()	0 0 0	0 0	00-	0	2
5) 1 0 nah (12	000 100 2-4)) 1 C) - 5) - 3			S	V-Gu	nde gerr	rson nan,	, Kev Eddi	ah (13-4) in (19) e (13-2))			
P-Westphal, Mick	key (7-3	3)					J	une	24	• 01	nah	a, Neb.				
												-				

June 20 • Omaha, Neb.

Miami 1 Oregon State 1 O 4 1 1 O O O 1 - 8 13 O Miami 0 0 0 0 0 0 1 0 0 - 1 5 1 WP-Stutes, Mike (8-2) LP-Gutierrez, Carlos (9-7) T-3:03 A-26241 HR OSU - McFeely, Shea HR UM - Raben, Dennis

8

Ο

5

June 21 • Omaha, Neb.

Rice 0 0 0 0 0 0 0 0 0 - 0 5 0 Oregon State 0 0 3 0 0 1 1 0 X - 5 7 0 WP-Turpen, Daniel (3-0) LP-Crow, Craig (8-3) T-2:54 A-30335 HR OSU - McFeely, Shea

North Carolina 4 Oregon State 0 0 1 0 0 2 0 0 0 - 3 9 0 North Carolina 2 0 0 0 0 1 0 1 X - 4 10 1 WP-Hovis, Jonathan (8-2) SV-Carnigan, Andrew (15) LP-Paterson, Joe (1-1) T-2:50 A-26808

3

June 25 • Omaha. Neb. North Carolina 7 **Oregon State** 11

Oregon State

North CarolinaO 1 3 1 0 0 2 0 0 - 7 13 0 Oregon State 0 0 0 7 0 4 0 0 X - 11 14 0 WP-Gunderson, Kevin (3-2) LP-Danford, Matt (7-2) T-3:07 A-25046 HR OSU - Rowe, Bill HR UNC - Federowicz, Tim

June 26 • Omaha, Neb. **North Carolina** 2 **Oregon State** 3

North Carolina 0 0 0 2 0 0 0 0 - 2 8 4 Oregon State 0 0 0 2 0 0 0 1 X - 3 6 1 WP-Buck, Dallas (13-3) SV-Gunderson, Kevin (20) LP-Bard, Daniel (9-4) T-3:09 A-18565

2005, 2006 PAC-10 CHAMPIONS • 2013, 2014, 2017 PAC-12 CHAMPIONS • 2006 & 2007 NATIONAL CHAMPIONS 5 College World Series Appearances: 1952, 2005, 2006, 2007, 2013 | 6 NCAA Super Regional Appearances: 2005, 2006, 2007, 2011 2013, 2017 17 NCAA Regional Appearances: 1952, 1962, 1963, 1983, 1985, 1986, 2005, 2006, 2007, 2009, 2010, 2011, 2012, 2013, 2014, 2015, 2017

LP-Buck, Dallas (12-3)



2005 CWS Participants Beavers Begin 3-Year Run

Oregon State began its magical three-year run to Omaha in 2005, a year that saw the club make many firsts. The Beavers went to the College World Series for the first time in more than 50 years, win the Pacific-10 Conference for the first time and advance to an NCAA Super Regional for the first time.

They did so with a cast of players with an overwhelming Pacific Northwest flavor, including Oregon born Dallas Buck, Kevin Gunderson, Jonah Nickerson, Jacoby Ellsbury and Darwin Barney, among others. Of the 29 players on the roster born in either Oregon or Washington, 13 ended their tenure at Oregon State being drafted by Major League clubs at least once.

The Beavers played their last game in Omaha on June 20, which, at the time, was the latest on the calendar an Oregon State season had ever extended.

• Oregon State went 0-2 in Omaha, but the World Series capped off a magnificient season for the Beavers. Oregon State won its first Pac-10 title by going 19-5 during the regular season. The 19 wins mark a conference record for the Beavers, who won seven of their eight Pac-10 series.

• The Beavers won 46 games, a new single-season school record. It surpassed the previous record of 39 set in 1986.

• The Beavers lost consecutive games only twice; once during the regular season, to Stanford and Arizona, and then in Omaha to Tulane and Baylor.

• Oregon State won five of its six games leading up to the College World Series. The Beavers outscored St. John's and Ohio State, 34-7, in three games at the Corvallis Regional.

• The Beavers advanced to a Super Regional at Goss Stadium, and took 2-of-3 from USC, whom OSU had ended the Pac-10 regular season with. The Beavers advanced to the NCAA College World Series after scoring two runs in the seventh in the third game of the Super Regional.

• Oregon State lost both of its games in Omaha, but the team's pitching staff was stellar. The Beavers allowed just seven runs over two games at Rosenblatt Stadium.

• The Beavers batted .321 as a team through the eight postseason games, and were led by Andy Jenkins' .459 batting average, which stands as the single-best postseason for any Oregon State player.

• The team's pitching staff was anchored by Jonah Nickerson, who went 1-1 with a 2.11 earned run average. Nickerson ended his career with five postseason victories, four a year later, which ties Mike Stutes for most in an OSU career.

• The trip to the postseason was the first in 19 years for Oregon State, which had last appeared in an NCAA Regional in Stillwater, Okla., in 1986. At the time, the eight postseason games played in 2005 was a single-year record for the Beavers.

• Head coach Pat Casey won his first career postseason game on June 3 as the Beavers scored a run in both the eighth and ninth innings for a 4-3 come-from-behind victory over Ohio State.

• Oregon State defeated St. John's, 19-3, in the final game of the Corvallis Regional. The 16-run win still stands as the team's single-largest postseason victory.

• Jacoby Ellsbury, who in 2007 became the first former OSU player to win a MLB World Series, played in all eight games in the 2005 postseason and batted .351 with two doubles, a triple and five stolen bases.

• Thirteen players who played in the 2005 postseason won a title in 2006 with OSU.

2005 Roster

No.	Pitchers	Yr.	B-T	Ht.	Wt.	Hometown
32	Reed Brown	Fr.	R-R	6-4	195	Edmonds, Wash.
2	Dallas Buck	So.	R-R	6-2	190	Newberg, Ore.
38	A.J. Davidson	Jr.	S-L	6-3	200	Florence, Ore.
18	Nate Fogle	Jr.	R-R	6-3	220	Gresham, Ore.
6	Kevin Gunders					Portland, Ore.
16	Kevin Joslyn	Sr.	L-L	6-1	185	Spokane, Wash.
	Josh Keller	Fr.	R-R	6-4	230	Portland, Ore.
36	Jon Koller	Jr.	R-R	6-6	235	Carlsbad, Calif.
44	Eddie Kunz	Fr.	R-R	6-4	250	Portland, Ore.
17	Anton Maxwell		L-L	5-9	175	Anchorage, Alas.
19	Jake McCormic			6-2	220	Marysville, Calif.
34	Jonah Nickerso	on Sa		R-R	6-1	190
-	on City, Ore.					
4	Kurt Steele	Jr.	R-R	6-2	180	Corvallis, Ore.
27	Rob Summers	Fr.	R-R	6-0	185	Beaverton, Ore.
28	Daniel Turpen	Fr.	R-R	6-4	195	McMinnville, Ore.
No.	Catchers	Yr.	B-T	Ht.	Wt.	Hometown
11	Mitch Canham		L-R	6-2	200	Lake Stevens, Wash.
35	Billy Munich	Jr.	S-R	6-1	225	El Macero, Calif.
20	Casey Prisema	n Fr.	R-R	6-1	180	Woodinville, Wash.
No.	Infielders	Yr.	B-T	Ht.	Wt.	Hometown
10	Darwin Barney	Fr.	R-R	5-10	170	Beaverton, Ore.
30	Travis Carver	Fr.	L-R	6-3	235	McMinnville, Ore.
	Cory Ellis	Fr.	R-R	5-7	160	Portland, Ore.
14	Ryan Gipson	Jr.	R-R	5-11	180	Central Point, Ore.
8	Andy Jenkins	Sr.	R-R	6-0	200	Salem, Ore.
З	Chris Kunda	Jr.	R-R	6-0	175	Philomath, Ore.
15	Lonnie Lechelt	Fr.	R-R	6-0	190	Kennewick, Wash.
25	Joey Ledesma	Jr.	L-R	6-0	190	Tucson, Ariz.
29	Shea McFeely	Jr.	R-R	6-2	215	Federal Way, Wash.
31	Scott Nelson	Jr.	R-R	6-3	215	Eugene, Ore.
1	Todd Shelton	Jr.	R-R	5-10	185	Bakersfield, Calif.
No.	Outfielders	Yr.	B-T	Ht.	Wt.	Hometown
22	Danny Anderso	ın Sr.	R-R	6-4	200	Modesto, Calif.
24	Chris Campos	Sr.	L-L	6-1	208	Modesto, Calif.
	Nic Chapin	Jr.	L-L	5-11	185	Oregon City, Ore.
23	Jacoby Ellsbur	y	Jr.	L-L	6-1	190
Madr	as, Ore.					
40	Joel Evans	Sr.	R-R	6-5	230	Redmond, Wash.
12	Rob Folsom	Fr.	R-R	5-9	180	Medford, Ore.
9	Cole Gillespie	So.	R-R	6-1	200	West Linn, Ore.
21	Tyler Graham	Jr.	R-R	6-0	180	Great Falls, Mont.
26	Mike Lissman	So.	R-L	6-0	195	Ontario, Ore.
37	Geoff Wagner	Jr.	L-L	6-2	215	Redmond, Ore.
Head	I Coach: Pat Cas	зеу				
Asso	ciate Head Coa	ch: [)an Sp	oence	r	
Assi	stant Coach: Ma	arty L	ees			
Volu	nteer Assistant	Coa	ch: Tr	oy Sc	hader	
	etic Trainer: Ma					
Assi	stant Athletic T	raine	ers: N	athan	Dufau	ılt, J.R. Tatum
	ager: Peter Hugl					
Adm	inistrative Assi	stan	t: Jen	ny Sie	ewell	
	l Groundskeepe					
	ts Information					
Radi	o Broadcaste	r: Mil	ke Pa	rker		



2005 TRIP TO OMAHA

T-3:44 A-3059 HR OSU - Jenkins, Andy

Co

Corvallis Regional		
June 3 • Corvallis, Ore.		20
Ohio State 3	Player AVG	G/GS
Oregon State 4	Jenkins, Andy .459	
	Canham, Mitch .353	,
Ohio State 000101100-340	Ellsbury, Jacoby .351	
Oregon State 0 2 0 0 0 0 0 1 1 - 4 9 2	Gipson, Ryan .333 Campos, Chris .333	,
WP-Gunderson, Kevin (6-2)	Kunda, Chris .333	,
LP-Meister, Rory (8-2)	Gillespie, Cole .321	
T-2:23 A-2612	Lissman, Mike .300	6/2
HR OSU - Canham, Mitch; McFeely, Shea	McFeely, Shea .290	
rin 866 - Barnani, Miteri, Mer Bery, Bried	Anderson, Danny .286	
June 4 • Corvallis, Ore.	Barney, Darwin .281 Graham, Tyler .206	,
Oregon State 11	Wagner, Geoff .000	
	Lechelt, Lonnie .000	,
St. John's 1	Priseman, Casey .000	
	Totals .321	8/8 8
Oregon State 0 1 0 0 4 1 0 5 0 - 11 14 0	Ditahan 50	
St. John's 00000001-174	Pitcher ER Joslyn, Kevin 0.0	
WP-Nickerson, Jonah (9-1)		.11 1-1
LP-Wladkya, Jim (7-3) T-2:54 A-2609	Gunderson, Kevin 2.6	51 1-2
1-2.34 A-2009	Buck, Dallas 2.8	
	Maxwell, Anton 4.0	
June 5 • Corvallis, Ore.	Kunz, Eddie 4.5 Fogle, Nate 16.8	
St. John's 3	Totals 3.3	
Oregon State 19		
St. John's 0 0 0 0 0 1 2 0 0 - 3 11 0	June 13 • Corvallis	
Oregon State O(13) O 4 2 0 0 0 X -19 22 4	USC	8
WP-Maxwell, Anton (11-1)	Oregon State	10
LP-Smith, Anthony (1-2) T-3:14 A-2532		
	USC 003	0040
HR OSU - Anderson, Danny 2	Oregon State 2 1 2	0212
	WP-Kunz, Eddie (2-0)	
Corvallis Super Regional	SV-Buck, Dallas (1)	
	LP-Schlack, Ryan (0-2)
June 11 • Corvallis, Ore.	T-4:00 A-2750	
USC 4	HR OSU - Jenkins, And	2
Oregon State 10	HR USC - Clement, Jef	t
USC 20200000-498	College V	Norld S
Oregon State 1 0 0 2 0 2 0 5 X -10 7 0		
WP-Buck, Dallas (12-1)	<u>June 18 • Omaha, N</u>	
SV-Gunderson, Kevin (14)	Oregon State	1
LP-Kennedy, Ian (12-3)	Tulane	3
T-3:44 A-3059		

June 12 • Corvallis, Ore. **Oregon State** 8 USC 9 10 Innings Oregon State 0 0 0 2 1 2 3 0 0 0 - 8 10 4 0000210231-916 1 USC WP-Koss, Paul (4-1) LP-Gunderson, Kevin (6-3) T-4:14 A-3068 HR OSU - Anderson, Danny; Canham, Mitch; Gipson, Ryan HR USC - Clement, Jeff

2005 Postseason Statistics

Player	AVG	G/GS	АВ	R	н	RBI	2B	3B	HR	BB	SO	SB·	ATT	SL	G O	BA	
Jenkins, Andy	.459	8/8	37	9	17	13	2	2	2	0	0		0-0	.78	4.4	75	
Canham, Mitch	.353	8/8	34	10	12	9	З	Ο	2	З	6		1-1	.61	8.4	121	
Ellsbury, Jacoby	.351	8/8	37	11	13	6	2	1	0	6	7		5-5	.45	9.4	42	
Gipson, Ryan	.333	8/8	24	4	8	7	2	Ο	1	2	4		2-2	.54	2.3	93	
Campos, Chris	.333	5/1	6	1	2	0	0	Ο	0	2	0		0-0	.33	з.5	00	
Kunda, Chris	.333	7/0	З	0	1	2	0	Ο	0	1	0		0-0	.33	з.5	00	
Gillespie, Cole	.321	8/8	28	5	9	4	1	Ο	0	4	З		1-1	.35	7.4	29	
Lissman, Mike	.300	6/2	10	0	З	0	0	0	0	2	1		0-1	.30	0.4	62	
McFeely, Shea	.290	8/8	31	8	9	8	З	0	1	4	9		1-1	.48	4.3	78	
Anderson, Danny	.286	6/3	14	5	4	6	0	0	З	2	4		0-0	.92	9.3	75	
Barney, Darwin	.281	8/8	32	6	9	4	1	0	0	6	5		1-2	.31	з.4	10	
Graham, Tyler	.206	8/8	34	5	7	4	0	0	0	З	8		2-3	.20		70	
Wagner, Geoff	.000	3/1	З	1	0	0	Ο	0	0	1	1		0-0	.00		50	
Lechelt, Lonnie	.000	2/0	0	1	0	0	0	0	0	0	0		0-0	.00		00	
Priseman, Casey	.000	1/0	0	0	0	0	0	0	0	0	0		0-0	.00	0.0	00	
Totals	.321	8/8	293	66	94	62	14	З	9	36	48	1	3-16	.48	.4	06	
Pitcher	ERA	W-L	sv	G/(GS	CG	SH		IP	н	R	ER	BB	so	AVG	HR	
Joslyn, Kevin	0.00	0-0	0		/0	0	0		.0	1	0	0	0	2	.250	0	
Nickerson, Jonah	2.11	1-1	Ο	З	/3	1	Ο	2	1.1	21	6	5	2	18	.250	0	
Gunderson, Kevin	2.61	1-2	1	5	/0	0	Ο	10	D.1	10	5	З	2	11	.270	1	
Buck, Dallas	2.86	1-0	1		/3	0	0	22	.0	18	10	7	13	9	.231	0	
Maxwell, Anton	4.09	1-0	0		/2	0	0	11	.0	11	6	5	7	З	.244	1	
Kunz, Eddie	4.50	1-0	0	4	/0	0	0	4	.0	4	2	2	З	6	.250	1	
Fogle, Nate	16.88	0-0	0	З	/0	0	0	2	.2	6	6	5	1	2	.462	Ο	
Totals	3.36	5-3	2	8	/8	1	0	72	2.1	71 :	35	27	28	51	.256	3	

8

4010-861 1 2 0 X -10 17 0

d Series

1 3

Oregon State 1 0 0 0 0 0 0 0 0 - 1 6 0 0 0 0 0 0 0 2 1 X - 3 8 0 Tulane WP-Owings, Micah (12-4) SV-Latham, Daniel (13) LP-Nickerson, Jonah (9-2) T-2:43 A-20345 HR TUL - Southard, Nathan

June 20 • Omaha, Neb. Baylor 4 **Oregon State** 3 10 Innings 0002100001-410 1 Baylor Oregon State 0 2 0 0 1 0 0 0 0 0 - 3 9 2 WP-Mandel, Jeff (4-0) LP-Gunderson, Kevin (6-4) T-3:50 A-13000



Above: Andy Jenkins. Below: Dallas Buck



2005, 2006 PAC-10 CHAMPIONS • 2013, 2014, 2017 PAC-12 CHAMPIONS • 2006 & 2007 NATIONAL CHAMPIONS 5 College World Series Appearances: 1952, 2005, 2006, 2007, 2013 | 6 NCAA Super Regional Appearances: 2005, 2006, 2007, 2011 2013, 2017 17 NCAA Regional Appearances: 1952, 1962, 1963, 1983, 1985, 1986, 2005, 2006, 2007, 2009, 2010, 2011, 2012, 2013, 2014, 2015, 2017

Twitter.com/BeaverBaseball Instagram.com/BeaverBaseball Facebook.com/OregonStateBaseball

2017 OREGON STATE BASEBALL 1952 TRIP TO OMAHA



1952 CWS Participants **OSU Makes First CWS Trip**

Oregon State made its first foray into an NCAA postseason in 1952, and the Beavers also advanced to the College World Series for the first time. Oregon State lost in two games in their inaugural trip to Omaha, but came away with a positive first experience at Omaha Stadium.

The Beavers opened the year by winning the Pacific Coast Conference title and then swept Fresno State in the Western Regional in Corvallis.

"The team of '52 was an exceptional collection of raw talent as I look back today," pitcher Alex Goedhard said years later. "I say raw talent because we had no specialty training. There were no coaches specializing in hitting, fielding, outfield or pitching. There were no physical training regimens for players targeting playing positions outside of daily routine practice. There was no or very little scouting of opposing teams and players."

• At the Western Regional, on June 7, the Beavers hosted Fresno State in front of a crowd of 4,600, the largest attendance figure to date at what is now Goss Stadium at Coleman Field.

• Oregon State began the season on a high note, winning its first seven games and nine of 10.

• The Beavers had just three losing streaks of two games, with the final one coming in Omaha. Oregon State did not lose consecutive games at home the entire season.

• The 27 victories posted by the Beavers in 1952 set a school single-season record. That record was not surpassed until the 1975 team won 28 games.

 Ralph Coleman was in the midst of his third stint with the team and had another 14 years before ending his illustrious career. Coleman's two victories in the postseason do not count toward his overall career record, but merely add to 561 victories, then a school record.

• Oregon State's appearance in Omaha was significant as it was only the sixth-ever College World Series held. The Beavers opened against Duke in just the second-ever meeting between the schools in any sport; the first was in the 1942 Rose Bowl.

• Oregon State used what is now an unusual mode of transportation to arrive in Omaha. The team traveled to Omaha by train on the Union Pacific streamliner City of Portland. The Beavers arrived just after 3 a.m. on a Wednesday.

• Oregon State was the fourth team of what is now known as the Pac-10 to advance to the College World Series. California, USC and Washington St. all advanced to Omaha before the Beavers' first trip in 1952.

• The games were played at what was then known as Omaha Stadium; it is now known as Rosenblatt Stadium. This marked the third year the CWS was held at Rosenblatt.

• Twenty-seven of the 34 players (79.4 percent) listed on the roster hailed from the state of Oregon.

• Oregon State won its first-ever Pacific Coast Conference Championship in 1952. The Beavers defeated USC in two games; winning game one, 12-10, and taking game two, 5-4, with both contests being played in Corvallis.

• Dwane Helbig became Oregon State's first All-American in 1952 when the American Baseball Coaches Association named him to the second team. He batted .418 with three home runs and 10 RBI in PCC Northern Division games.

 \cdot Bailey Brem and Jay Dean, who were both on the 1952 team, earned All-American honors in 1953 and 1954, respectively. Dean was an All-American in 1955 as well. He was OSU's first two-time All-American.

1952 Roster

No. 14	Pitchers Bud Berg	Yr. Sr.	B-T B-B	Ht. 6-2	Wt. 190	Hometown Portland. Ore.
1-7	Ralph Coleman Jr		L-L	6-0	155	Corvallis, Ore.
13	Bailev Brem	Jr.	R-R	6-3	185	Portland, Ore.
16	Alex Goedhard	Sr.	R-R	6-2	175	Pasadena, Calif.
2	Don Hopp	Fr.	R-R	6-2	175	Oregon City
	Jim Nierman	So.	R-L	6-0	175	Hillsboro, Ore.
20	Norb Wellman	So.	R-R	6-4	205	Mt. Angel, Ore.
9	Don White	Sr.	R-L	6-1	160	Portland, Ore.
No.	CATCHERS	Yr.	B-T	Ht.	Wt.	Hometown
	Jack Smith	So.	R-R	5-10	180	Ontario, Ore.
11	Jack Stephenson	Fr.	R-R	5-11	172	Tigard, Ore.
19	John Thomas	Sr.	R-R	6-3	215	Newark, N.J.
	Bill Turner	Jr.	R-R	5-9	175	Portland, Ore.
No.	Infielders	Yr.	B-T	Ht.	Wt.	Hometown
	Jack Bowen	Fr.	R-R	5-10	172	Nyssa, Ore.
3	Bobby Buob	Fr.	R-R	5-8	158	Union, N.J.
17	Jay Dean	Fr.	R-L	6-5	210	Nampa, Ida.
	Mel Ediger	So.	R-R	6-0	175	Dallas, Ore.
5	Chuck Fisk	Fr.	R-R	6-0	170	Portland, Ore.
	Connie Holzgang	So.	R-R	5-11	160	Medford, Ore.
10	Cub Houck	Sr.	R-R	6-0	185	Salem, Ore.
4	Danny Johnston	Jr.	R-R	5-11	175	Whittier, Calif.
	Johnny Rearden	Sr.	R-R	5-11	160	Corvallis, Ore.
15	Jim Ruggles	Fr.	L-R	6-0	170	Portland, Ore.
	Doug Wray	Fr.	R-R	5-9	150	The Dalles, Ore.
	Jim Walker	So.	L-L	5-10	155	L-Beach, Calif.
No.	Outfielders	Yr.	B-T	Ht.	Wt.	Hometown
8	Pete Goodbrod	Sr.	L-R	5-10	160	Salem, Ore.
7	Dwane Helbig	So.	R-R	6-0	195	Portland, Ore.
	Jim Jenks	Jr.	R-R	6-0	168	Albany, Ore.
10	Ralph Krafve	Sr.	L-R	6-2	185	Portland, Ore.
12	Ed Nelson Jack Pinion	Sr. So.	R-R R-R	5-10	165	Corvallis, Ore.
18	Bud Shirtcliff		R-R R-R	5-10	195	Reedsport, Ore.
18	Dick Wilson	Jr.		6-3 5-11	200	M-Creek, Ore.
	Jim Withrow	Fr. Fr.	L-L R-R		165 160	Nyssa, Ore.
	Bob Thoman	Fr. Jr.	R-R R-R	5-10 6-4	160 175	Van Nuys, Calif. Corvallis. Ore.
Here	d Coach: Ralph Col			0-4	1/0	uui vailis, ure.
пеас	а соасн. Карп со	enta				

Assistant Coach: Paul Valenti

Manager: Ken Boshears



POSTSEASON INFORMATION

2017 NCAA Postseason • OSU Championship History

The 2017 NCAA Postseason will feature, as always, the nation's top 64 teams. Sixteen four-team regionals will be held June 2-5, followed by eight Super Regionals, featuring the top 16 teams remaining who advanced past the regionals. The 2017 College World Series will be played June 17-28 at TD Ameritrade Park Omaha.

The Pac-12 Conference holds the record with 27 World Series titles, followed by the Big 12 Conference at 10 and the Big Ten at six. A Pac-12 team has finished as national champions or runner-up in eight of the last 14 years. At least one Pac-12 player has been named to the All-College World Series team in all but one year since 1997.

In 2006 and 2007, the then-Pac-10 had 11 players named to the All-CWS Team, and each one was an Oregon State Beaver. In 2006, Jonah Nickerson was named the Most Outstanding Player after the Beavers captured their first national title. In 2007, Jorge Reyes claimed the honor as OSU won its second straight title.

Oregon State is one of just six schools nationally to win back-to-back national titles, and one of three from the Pac-12. USC won five straight titles from 1970-74. Stanford won two straight from 1987-88, followed nearly 20 years later by the Beavers. Texas won consecutive titles from 1949-1950 and LSU became the fourth club to accomplish the feat, doing so in 1996 and 1997. South Carolina is the most recent, winning championships in 2010 and 2011.

2017 NCAA Postseason Schedule

June 2-5: NCAA Regionals (campus sites)

June 9-12: NCAA Super Regionals (campus sites)

June 17-28: NCAA College World series (TD Ameritrade Park Omaha)

Note: Campus sites for the NCAA Regionals will be announced the day prior to the NCAA selection process. Super Regional sites will be announced the day after the regionals' completion.

All-Time Record: 54-33 (.621) NCAA Regional Record: 33-21 (.611) NCAA Super Regional Record: 8-4 (.667) NCAA CWS Record: 13-8 (.619) NCAA Appearances (17): 1952, 1962, 1963, 1983, 1985, 1986, 2005, 2006, 2007, 2009, 2010, 2011, 2012, 2013, 2014 2015, 2017

Super Regional Appearances (5): 2005, 2006, 2007, 2011, 2013 College World Series Appearances (5):

1952, 2005, 2006, 2007, 2013

Head Coaches And The Postseason										
Coach (Overall	Reg.	Super	CWS						
Ralph Coleman	3-6	3-4	0-0	0-2						
Jack Riley	2-6	2-6	0-0	0-0						
Pat Casey	49-21	28-11	8-4	13-6						

Postseason Superlatives

Most Runs: 19, vs. St. John's (6/5/05) **Most Runs Allowed:** 17, vs. Stanford (5/24/85)

Fewest Runs: 0, vs. Stanford (5/27/83) Fewest Runs Allowed: 0, 7 times Win Streak: 10 games (6/4-6/24/07) Most Wins (Pitcher): 5; Stutes, Nickerson Largest Attendance (Reg.): 11,535 (6/2/12)

Largest Attendance (Super): 3,602 (6/9/13)

Largest Attendance (CWS): 30,335 (6/21/06)

Oregon State In The Postseason

All-Time Vers	us Opponents
---------------	--------------

Arizona State 1-0 0-0 0-0 1-0 Arkansas 1-1 1-1 0-0 0-0 Baylor 0-1 0-0 0-0 0-1 Baylor 0-1 0-0 0-0 0-0 0-0 0-0 Cal-State Fullerton 1-0 0-0 0-0 0-0 0-0 Creighton 1-0 1-0 0-0 0-0 0-0 Dallas Baptist 0-1 0-1 0-0 0-0 0-0 Duke 0-1 0-1 0-0 0-0 0-0 Florida Atlantic 1-1 1-1 0-0 0-0 0-0 Fresno State 2-0 1-0 0-0 0-0 1-0 Hawaii 1-0 1-0 0-0 0-0 1-0 1-0 Kansas 1-0 1-0 0-0 0-0 1-0 1-0 1-0 1-0 1-0 1-0 1-0 1-0 1-0 1-0 1-0 1-0 1-0 1-0 <th>Opponent</th> <th>Overall</th> <th>Reg.</th> <th>Super</th> <th>cws</th>	Opponent	Overall	Reg.	Super	cws
Baylor O-1 O-0 O-0 O-1 Belmont 1-0 1-0 0-0 0-0 Color Cal-State Fullerton 1-0 0-0 0-0 1-0 Creighton 1-0 1-0 0-0 0-0 Dallas Baptist 0-1 0-1 0-0 0-0 D-1 Delve 0-1 0-0 0-0 Delvida Dallas Dalta 0-1 0-0 0-0 Delvida Dalta D-1 0-0 0-0 Delvida Delvida Delvida Delvida Delvida Delvida Devida Devida	Arizona State	1-0	0-0	0-0	1-0
Belmont 1-0 1-0 0-0 0-0 Cal-State Fullerton 1-0 0-0 0-0 1-0 Creighton 1-0 1-0 0-0 0-0 Dallas Baptist 0-1 0-1 0-0 0-0 Duke 0-1 0-1 0-0 0-0 Florida 0-1 1-1 1-0 0-0 Florida Atlantic 1-1 1-1 0-0 0-0 Fresno State 2-0 2-0 0-0 0-0 Hawaii 1-0 1-0 0-0 0-0 Holy Cross 1-0 1-0 0-0 0-0 Indiana 1-0 0-0 0-0 1-0 Kansas State 2-1 0-0 0-0 1-0 Louisville 1-0 0-0 0-0 1-0 Louisville 1-0 0-0 0-0 1-0 Louisville 1-0 0-0 0-0 1-0 Michigan 2-0 0-0	Arkansas	1-1	1-1	0-0	0-0
Cal-State Fullerton 1-0 0-0 0-0 1-0 Creighton 1-0 1-0 0-0 0-0 Dallas Baptist 0-1 0-1 0-0 0-0 Duke 0-1 0-1 0-0 0-0 Florida 0-1 1-1 0-0 0-0 Florida Atlantic 1-1 1-1 0-0 0-0 Fresno State 2-0 2-0 0-0 0-0 Georgia 2-0 1-0 0-0 0-0 Hawaii 1-0 1-0 0-0 0-0 Holy Cross 1-0 1-0 0-0 0-0 Kansas 1-0 1-0 0-0 0-0 Kansas State 2-1 0-0 0-0 1-0 Louisiana-Monroe 1-0 1-0 0-0 0-0 Louisiana-Monroe 1-0 0-0 0-1 1-0 LSU 0-2 0-2 0-0 0-0 1-0 LSU 0-2	Baylor	0-1	0-0	0-0	0-1
Creighton 1-0 1-0 0-0 0-0 Dallas Baptist 0-1 0-1 0-0 0-0 Duke 0-1 0-0 0-0 0-1 Florida 0-1 1 0-0 0-0 Florida Atlantic 1-1 1-1 0-0 0-0 Fresno State 2-0 2-0 0-0 0-0 Georgia 2-0 1-0 0-0 0-0 Hawaii 1-0 1-0 0-0 0-0 Holy Cross 1-0 1-0 0-0 0-0 Indiana 1-0 0-0 0-0 1-0 Kansas 1-0 1-0 0-0 0-0 Kansas State 2-1 0-0 0-0 1-0 Louisiana-Monroe 1-0 1-0 0-0 0-0 LSU 0-2 0-2 0-0 0-0 1-0 LSU 0-2 0-0 0-0 0-1 1-1 Michigan 2-0	Belmont	1-0	1-0	0-0	0-0
Dallas Baptist O-1 O-0 O-0 Duke O-1 O-0 O-0 O-1 Florida O-1 O-1 O-0 O-0 Florida O-1 I-1 O-0 O-0 Florida Atlantic I-1 I-1 O-0 O-0 Fresno State 2-0 2-0 O-0 O-0 Georgia 2-0 I-0 O-0 I-0 Hawaii I-0 I-0 O-0 O-0 Indiana I-0 O-0 O-0 I-0 Kansas I-0 I-0 O-0 O-0 Kansas I-0 I-0 O-0 O-0 Kansas State 2-1 O-0 O-0 I-0 Louisiana-Monroe I-0 I-0 O-0 O-0 Louisiana-Monroe I-0 I-0 O-0 I-0 LSU O-2 O-2 O-0 I-0 I-0 LSU O-2 O-0 O-0 <td>Cal-State Fullerto</td> <td>on 1-0</td> <td>0-0</td> <td>0-0</td> <td>1-0</td>	Cal-State Fullerto	on 1-0	0-0	0-0	1-0
Duke O-1 O-0 O-0 O-1 Florida O-1 O-1 O-0 O-0 Florida Atlantic 1-1 1-1 O-0 O-0 Florida Atlantic 1-1 1-1 O-0 O-0 Fresno State 2-0 2-0 O-0 O-0 Fresno State 2-0 1-0 O-0 I-0 Hawaii 1-0 1-0 O-0 O-0 Hawaii 1-0 1-0 O-0 O-0 I-0 Hawaii 1-0 I-0 O-0 I-0 I	Creighton	1-0	1-0	0-0	0-0
Florida O-1 O-1 O-0 O-0 Florida Atlantic 1-1 1-1 0-0 0-0 Fresno State 2-0 2-0 0-0 0-0 Georgia 2-0 1-0 0-0 1-0 Hawaii 1-0 1-0 0-0 0-0 Holy Cross 1-0 1-0 0-0 0-0 Indiana 1-0 0-0 0-0 1-0 Kansas 1-0 1-0 0-0 0-0 Kansas State 2-1 0-0 2-1 0-0 Louisiana-Monroe 1-0 1-0 0-0 0-0 Louisville 1-0 0-0 0-0 1-1 Louissinan-Monroe 1-0 0-0 0-0 1-1 Louissiana-Monroe 1-0 0-0 0-0 1-1 Michigan 2-0 0-0 0-0 1-1 Michigan 2-0 0-0 0-0 2-0 North Dakota State 1-0	Dallas Baptist	0-1	0-1	0-0	0-0
Florida Atlantic 1-1 1-1 0-0 0-0 Fresno State 2-0 2-0 0-0 0-0 Georgia 2-0 1-0 0-0 1-0 Hawaii 1-0 1-0 0-0 0-0 Hawaii 1-0 1-0 0-0 0-0 Holy Cross 1-0 1-0 0-0 0-0 Indiana 1-0 0-0 0-0 1-0 Kansas 1-0 1-0 0-0 0-0 Kansas State 2-1 0-0 2-1 0-0 Louisiana-Monroe 1-0 1-0 0-0 0-0 Louisville 1-0 0-0 0-0 1-0 Louissinan-Monroe 1-0 0-0 0-0 1-0 Louissiana-Monroe 1-0 0-0 0-0 1-1 Michigan 2-0 0-2 0-0 0-2 Mississippi State 0-2 0-0 0-0 0-0 North Dakota State 1-0 </td <td>Duke</td> <td>0-1</td> <td>0-0</td> <td>0-0</td> <td>0-1</td>	Duke	0-1	0-0	0-0	0-1
Fresno State 2-0 2-0 0-0 0-0 Georgia 2-0 1-0 0-0 1-0 Hawaii 1-0 1-0 0-0 0-0 Halwaii 1-0 1-0 0-0 0-0 Holy Cross 1-0 1-0 0-0 0-0 Indiana 1-0 0-0 0-0 1-0 Kansas 1-0 1-0 0-0 0-0 Kansas State 2-1 0-0 2-1 0-0 Louisiana-Monroe 1-0 1-0 0-0 0-0 Louisville 1-0 0-0 0-0 1-1 Louisville 1-0 0-0 0-0 1-1 Michigan 2-0 0-0 0-2 0-0 Mississippi State 0-2 0-0 0-0 0-0 Morth Carolina 4-1 0-0 0-0 0-0 North Dakota State 1-0 1-0 0-0 0-0 Rice 2-0 0-0 </td <td>Florida</td> <td>0-1</td> <td>0-1</td> <td>0-0</td> <td>0-0</td>	Florida	0-1	0-1	0-0	0-0
$\begin{array}{c c c c c c c c c c c c c c c c c c c $	Florida Atlantic	1-1	1-1	0-0	0-0
Hawaii1-01-00-00-0Holy Cross1-01-00-00-0Indiana1-00-00-01-0Kansas1-01-00-00-0Kansas State2-10-02-10-0Louisiana-Monroe1-01-00-00-0Louisiana-Monroe1-00-00-01-0Louisville1-00-00-01-0LSU0-20-20-00-0Miami (Fla.)1-10-00-01-1Michigan2-00-02-00-0Mississippi State0-20-00-0North Carolina4-10-00-0Ohio State1-01-00-0Pepperdine0-10-10-0Rice2-00-00-0Ritgers2-02-00-0Santa Clara0-20-20-0St. John's2-02-00-0Texas1-11-00-0Tulane0-10-00-1	Fresno State	2-0	2-0	0-0	0-0
Holy Cross1-01-00-00-0Indiana1-00-00-01-0Kansas1-01-00-00-0Kansas State2-10-02-10-0Louisiana-Monroe1-01-00-00-0Louisiana-Monroe1-00-00-01-0Louisville1-00-00-01-0LSU0-20-20-00-0Miami (Fla.)1-10-00-01-1Michigan2-00-02-00-0Mississippi State0-20-00-0North Carolina4-10-00-0Anth Dakota State1-01-00-0O-00-10-10-00-0Rice2-00-00-0Richmond1-01-00-0Santa Clara0-20-20-0St. John's2-02-00-0Texas1-11-00-0Texas A&M3-03-00-0Tulane0-10-00-0	Georgia	2-0	1-0	0-0	1-0
Indiana 1-0 0-0 0-0 1-0 Kansas 1-0 1-0 0-0 0-0 Ion Kansas 1-0 1-0 0-0 0-0 Ion Kansas Ion Ion 0-0 0-0 Ion Kansas Ion Ion Ion 0-0 Ion Louisville Ion	Hawaii	1-0	1-0	0-0	0-0
Kansas 1-0 1-0 0-0 0-0 Kansas 1-0 1-0 0-0 0-0 Louisiana-Monroe 1-0 1-0 0-0 0-0 Louisville 1-0 0-0 0-0 1-0 Louisville 1-0 0-0 0-0 1-0 LSU 0-2 0-2 0-0 0-0 Miami (Fla.) 1-1 0-0 0-0 1-1 Michigan 2-0 0-0 2-0 0-0 Mississippi State 0-2 0-0 0-0 0-2 North Carolina 4-1 0-0 0-0 0-0 Ohio State 1-0 1-0 0-0 0-0 Rice 2-0 0-0 0-0 0-0 Rice 2-0 0-0 0-0 0-0 Rutgers 2-0 2-0 0-0 0-0 Stanford 2-3 0-3 2-0 0-0 St. John's 2-0 2-0 0-0	Holy Cross	1-0	1-0	0-0	0-0
Kansas State 2-1 0-0 2-1 0-0 Louisiana-Monroe 1-0 1-0 0-0 0-0 Louisville 1-0 0-0 0-0 1-0 LSU 0-2 0-2 0-0 0-0 Miami (Fla.) 1-1 0-0 0-0 1-1 Michigan 2-0 0-0 2-0 0-0 Mississippi State 0-2 0-0 0-0 2-1 North Carolina 4-1 0-0 0-0 4-1 North Dakota State 1-0 1-0 0-0 0-0 Chio State 1-0 1-0 0-0 0-0 Rice 2-0 0-0 0-0 0-0 Rice 2-0 0-0 0-0 0-0 Rutgers 2-0 2-0 0-0 0-0 Stanford 2-3 0-3 2-0 0-0 St. John's 2-0 2-0 0-0 0-0 Tcu 0-2 0-2	Indiana	1-0	0-0	0-0	1-0
Louisiana-Monroe 1-0 1-0 0-0 0-0 Louisville 1-0 0-0 0-0 1-0 LSU 0-2 0-2 0-0 0-0 Miami (Fla.) 1-1 0-0 0-0 1-1 Michigan 2-0 0-0 2-0 0-0 Mississippi State 0-2 0-0 0-2 1-1 North Carolina 4-1 0-0 0-0 4-1 North Dakota State 1-0 1-0 0-0 0-0 Ohio State 1-0 1-0 0-0 0-0 Rice 2-0 0-0 0-0 2-0 Richmond 1-0 1-0 0-0 0-0 Ritgers 2-0 2-0 0-0 0-0 Stanford 2-3 0-3 2-0 0-0 St. John's 2-0 2-0 0-0 0-0 TcU 0-2 0-2 0-0 0-0 1 Texas 1-1 <	Kansas	1-0	1-0	0-0	0-0
Louisville 1-0 0-0 0-0 1-0 LSU 0-2 0-2 0-0 0-0 Miami (Fla.) 1-1 0-0 0-0 1-1 Michigan 2-0 0-0 0-0 1-1 Michigan 2-0 0-0 0-0 0-2 Mississippi State 0-2 0-0 0-0 0-2 North Carolina 4-1 0-0 0-0 4-1 North Dakota State 1-0 1-0 0-0 0-0 Ohio State 1-0 1-0 0-0 0-0 Rice 2-0 0-0 0-0 2-0 Richmond 1-0 1-0 0-0 0-0 Rutgers 2-0 2-0 0-0 0-0 Stanford 2-3 0-3 2-0 0-0 St. John's 2-0 2-0 0-0 0-0 Texas 1-1 1-0 0-0 0-1 Texas A&M 3-0 3-0 <	Kansas State	2-1	0-0	2-1	0-0
LSU 0-2 0-2 0-0 0-0 Miami (Fla.) 1-1 0-0 0-0 1-1 Michigan 2-0 0-0 2-0 0-0 Mississippi State 0-2 0-0 0-0 0-2 North Carolina 4-1 0-0 0-0 4-1 North Dakota State 1-0 1-0 0-0 0-0 Dhio State 1-0 1-0 0-0 0-0 Rice 2-0 0-0 0-0 2-0 Richmond 1-0 1-0 0-0 0-0 Rutgers 2-0 2-0 0-0 0-0 Santa Clara 0-2 0-2 0-0 0-0 St. John's 2-0 2-0 0-0 0-0 Texas 1-1 1-0 0-0 0-0 Texas 3-0 3-0 0-0 0-1	Louisiana-Monro	e 1-0	1-0	0-0	0-0
Miami (Fla.) 1-1 0-0 0-0 1-1 Michigan 2-0 0-0 2-0 0-0 Mississippi State 0-2 0-0 0-0 0-2 North Carolina 4-1 0-0 0-0 4-1 North Dakota State 1-0 1-0 0-0 0-0 Dhio State 1-0 1-0 0-0 0-0 Rice 2-0 0-0 0-0 2-0 Richmond 1-0 1-0 0-0 0-0 Rutgers 2-0 2-0 0-0 0-0 Santa Clara 0-2 0-2 0-0 0-0 St. John's 2-0 2-0 0-0 0-0 Texas 1-1 1-0 0-0 0-1 Texas A&M 3-0 3-0 0-0 0-1	Louisville	1-0	0-0	0-0	1-0
Michigan 2-0 0-0 2-0 0-0 Mississippi State 0-2 0-0 0-0 0-2 North Carolina 4-1 0-0 0-0 4-1 North Dakota State 1-0 1-0 0-0 0-0 Ohio State 1-0 1-0 0-0 0-0 Pepperdine 0-1 0-1 0-0 0-0 Rice 2-0 0-0 0-0 2-0 Richmond 1-0 1-0 0-0 0-0 Rutgers 2-0 2-0 0-0 0-0 Santa Clara 0-2 0-2 0-0 0-0 Stanford 2-3 0-3 2-0 0-0 TCU 0-2 0-2 0-0 0-0 Texas 1-1 1-0 0-0 0-1 Texas A&M 3-0 3-0 0-0 0-1		0-2	0-2	0-0	0-0
Mississippi State 0-2 0-0 0-0 0-2 North Carolina 4-1 0-0 0-0 4-1 North Dakota State 1-0 1-0 0-0 0-0 Ohio State 1-0 1-0 0-0 0-0 Pepperdine 0-1 0-1 0-0 0-0 Rice 2-0 0-0 0-0 2-0 Richmond 1-0 1-0 0-0 0-0 Rutgers 2-0 2-0 0-0 0-0 Santa Clara 0-2 0-2 0-0 0-0 St. John's 2-0 2-0 0-0 0-0 TCU 0-2 0-2 0-0 0-0 Texas 1-1 1-0 0-0 0-1	Miami (Fla.)	1-1	0-0	0-0	1-1
North Carolina 4-1 0-0 0-0 4-1 North Dakota State 1-0 1-0 0-0 0-0 Dhio State 1-0 1-0 0-0 0-0 Pepperdine 0-1 0-1 0-0 0-0 Rice 2-0 0-0 0-0 2-0 Richmond 1-0 1-0 0-0 0-0 Rutgers 2-0 2-0 0-0 0-0 Santa Clara 0-2 0-2 0-0 0-0 St. John's 2-0 2-0 0-0 0-0 TCU 0-2 0-2 0-0 0-0 Texas 1-1 1-0 0-0 0-1	Michigan	2-0	0-0	2-0	
North Dakota State 1-0 1-0 0-0 0-0 Ohio State 1-0 1-0 0-0 0-0 Pepperdine 0-1 0-1 0-0 0-0 Rice 2-0 0-0 0-0 2-0 Richmond 1-0 1-0 0-0 0-0 Rutgers 2-0 2-0 0-0 0-0 Stanford 2-3 0-2 0-0 0-0 St. John's 2-0 2-0 0-0 0-0 TcU 0-2 0-2 0-0 0-0 Texas 1-1 1-0 0-0 0-1 Texas A&M 3-0 3-0 0-0 0-1	Mississippi State	0-2	0-0	0-0	0-2
Ohio State 1-0 1-0 0-0 0-0 Pepperdine 0-1 0-1 0-0 0-0 Rice 2-0 0-0 0-0 2-0 Richmond 1-0 1-0 0-0 0-0 Rutgers 2-0 2-0 0-0 0-0 Stanford 2-3 0-2 0-0 0-0 St. John's 2-0 2-0 0-0 0-0 TCU 0-2 0-2 0-0 0-0 Texas 1-1 1-0 0-0 0-1 Texas A&M 3-0 3-0 0-0 0-1	North Carolina	4-1	0-0	0-0	4-1
Pepperdine 0-1 0-1 0-0 0-0 Rice 2-0 0-0 0-0 2-0 Richmond 1-0 1-0 0-0 0-0 Rutgers 2-0 2-0 0-0 0-0 Stanford 2-3 0-3 2-0 0-0 St. John's 2-0 2-0 0-0 0-0 TCU 0-2 0-2 0-0 0-0 Texas 1-1 1-0 0-0 0-1 Tulane 0-1 0-0 0-0 0-1		te 1-0	1-0	0-0	0-0
Rice 2-0 0-0 0-0 2-0 Richmond 1-0 1-0 0-0 0-0 Rutgers 2-0 2-0 0-0 0-0 Santa Clara 0-2 0-2 0-0 0-0 Stanford 2-3 0-3 2-0 0-0 St. John's 2-0 2-0 0-0 0-0 TCU 0-2 0-2 0-0 0-0 Texas 1-1 1-0 0-0 0-1 Texas A&M 3-0 3-0 0-0 0-1	<u>Ohio State</u>	1-0	1-0	0-0	0-0
Richmond 1-0 1-0 0-0 0-0 Rutgers 2-0 2-0 0-0 0-0 Santa Clara 0-2 0-2 0-0 0-0 Stanford 2-3 0-3 2-0 0-0 St. John's 2-0 2-0 0-0 0-0 TCU 0-2 0-2 0-0 0-0 Texas 1-1 1-0 0-0 0-1 Texas A&M 3-0 3-0 0-0 0-0	Pepperdine	0-1	0-1	0-0	0-0
Rutgers 2-0 2-0 0-0 0-0 Santa Clara 0-2 0-2 0-0 0-0 Stanford 2-3 0-3 2-0 0-0 St. John's 2-0 2-0 0-0 0-0 TCU 0-2 0-2 0-0 0-0 Texas 1-1 1-0 0-0 0-1 Texas A&M 3-0 3-0 0-0 0-0	Rice	2-0	0-0	0-0	2-0
Santa Clara O-2 O-2 O-0 O-0 Stanford 2-3 O-3 2-0 O-0 St. John's 2-0 2-0 O-0 O-0 TCU O-2 O-2 O-0 O-0 Texas 1-1 1-0 O-0 O-1 Texas A&M 3-0 3-0 O-0 O-0 Tulane O-1 O-0 O-1 O-0 O-1	Richmond	1-0	1-0	0-0	0-0
Stanford 2-3 0-3 2-0 0-0 St. John's 2-0 2-0 0-0 0-0 TCU 0-2 0-2 0-0 0-0 Texas 1-1 1-0 0-0 0-1 Texas A&M 3-0 3-0 0-0 0-0 Tulane 0-1 0-0 0-0 0-1	Rutgers	2-0	2-0	0-0	0-0
St. John's 2-0 2-0 0-0 0-0 TCU 0-2 0-2 0-0 0-0 Texas 1-1 1-0 0-0 0-1 Texas A&M 3-0 3-0 0-0 0-0 Tulane 0-1 0-0 0-0 0-1	Santa Clara	0-2	0-2	0-0	0-0
TCU 0-2 0-2 0-0 0-0 Texas 1-1 1-0 0-0 0-1 Texas A&M 3-0 3-0 0-0 0-0 Tulane 0-1 0-0 0-0 0-1	<u>Stanford</u>	2-3	0-3	2-0	0-0
Texas 1-1 1-0 0-0 0-1 Texas A&M 3-0 3-0 0-0 0-0 Tulane 0-1 0-0 0-0 0-1	<u>St. John's</u>	2-0	2-0	0-0	0-0
Texas A&M 3-0 3-0 0-0 0-0 Tulane 0-1 0-0 0-0 0-1	TCU	0-2	0-2	0-0	0-0
Tulane 0-1 0-0 0-0 0-1	Texas		1-0	0-0	
	Texas A&M	3-0	3-0	0-0	0-0
<u>UALR 1-0 1-0 0-0 0-0</u>	Tulane	0-1	0-0	0-0	0-1
	UALR	1-0	1-0	0-0	0-0



Darwin Barney

Opponent	Overall	Reg.	Super	CWS
UC-Irvine	2-2	1-2	0-0	1-0
UC Santa Barbara	a 1-1	1-1	0-0	0-0
UNLV	1-0	1-0	0-0	0-0
USC	3-3	1-2	2-1	0-0
UTSA	1-0	1-0	0-0	0-0
Vanderbilt	0-2	0-0	0-2	0-0
VCU	0-1	0-1	0-0	0-0
Virginia	2-1	2-1	0-0	0-0
Yale	2-0	2-0	0-0	0-0
Wright State	1-0	1-0	0-0	0-0



Andy Peterson

Twitter.com/BeaverBaseball Instagram.com/BeaverBaseball Facebook.com/OregonStateBaseball

	1952									
Western Regional • Corvallis, Ore.										
Date	Result	Opponent	WP	LP	Att.					
6/6/52	W, 2-1	Fresno State	White	Bolger	3,200					
6/7/52	W, 8-4	Fresno State	Wellman	Bishop	4,600					
College	World S	eries • Omah	a. Neb.							
		Opponent		LP	Att.					
6/12/52		Duke	Lewis	Goedhard						
6/13/52		Texas	Robertson	Wellman						
		1962	2							
Wester	n Region	al • Santa Cl	- ara. Calif							
		Opponent			Att.					
	L, 1-8	Santa Clara								
	L, 5-7	Santa Clara								
1963										
		al • Corvallis								
Date	Result		WP	LP	Att.					
	L, 5-6	USC								
	W, 8-6	USC								
	L, 5-7	USC								
		10.07	- -							
	_ .	1983								
		al • Stanford								
<u>Date</u> 5/27/83		Opponent Stanford	Myers	LP	<u>Att.</u> 2,350					
5/2//03	L, U-14	UC-Santa Barba	IVIYEIS	Reece Anderson	2,330					
450	L, U /			Anderson						
100		1985	5							
Wester	n Dogion	al • Stanford								
		Opponent		LP	Att.					
5/24/85		Stanford	Ballard	Sipple	2,600					
5/25/85		Pepperdine		Brundage	300					
0/20/00	L, I U	1 opportanto	Dubui	Diditidage	000					
		1986	3							
Midwor	t Dogion	al • Stillwate								
Date				LP	Att.					
5/22/86		Arkansas	Peters	Brundage	1,400					
5/23/86	_, _, _, . W. 7-1	Richmond	Sipple	Richardson						
5/24/86	W, 1-0	Arkansas	Hulstrom		1,307					
5/24/86	,	Stanford	Wassenaar		1,516					
)avid Brundage, C								
		200	5							
Corvalli	is Regior	nal • Corvallis	s, Ore.							
Date	Result	Opponent	WP	LP	Att.					
6/3/05	W, 4-3	Ohio State	Gunderson	Meister	2,612					
6/4/05	W, 11-1	St. John's	Nickerson	Wladyka	2,609					
6/5/05	W, 19-3	St. John's	Maxwell	Smith	2,532					
All-Regional Team: Mitch Canham (Most Outstanding Player), C; Jonah										
Nickerson, RHP; Andy Jenkins, 1B; Shea McFeely, 3B; Tyler Graham, OF;										
Jacoby Eli	sbury, OF; C	Cole Gillespie, OF								
Corvall	is Super	Regional • Co	orvallis, C	re.						
Date	Result	Opponent	WP	LP	Att.					
6/11/05	W, 10-4	USC	Buck	Kennedy	3,059					
6/12/05	L, 8-9	USC	Koss	Gunderson	3,068					
6/13/05	W, 10-8	USC	Kunz	Schlack	2,752					

College World Series • Omaha, Neb.

Date	Result	Opponent	WP	LP	Att.
6/18/05	L, 1-3	Tulane	Owings	Nickerson 2	20,345
6/20/05	L, 3-4	Baylor	Mandel	Gunderson [*]	13,000

2017 OREGON STATE BASEBALL

POSTSEASON RESULTS

20	0	6	

Corvallis Regional • Corvallis, Ore.						
Date	Result	Opponent	WP	LP	Att.	
6/2/06	W, 5-3	Wright State	Kunz	Smith	2,587	
6/3/06	W, 11-3	Kansas	Nickerson	Land	2,957	
6/4/06	W, 12-3	Hawaii	Stutes	Daly	2,783	
All-Regional Team: Chris Kunda (Most Outstanding Player), 2B; Jonah						
Nickerson, RHP; Darwin Barney, SS; Cole Gillespie, OF; Tyler Graham, OF						

Corvallis Super Regional • Corvallis, Ore.

Date	Result	Opponent	WP	LP	Att.
6/10/06	W, 4-3	Stanford	Buck	Reynolds	3,173
6/11/06	W, 15-0	Stanford	Nickerson	Gallagher	3,194

College World Series • Omaha, Neb.

Date	Result	Opponent	WP	LP	Att.	
6/17/06	L, 1-11	Miami	Maine	Buck	25,417	
6/19/06	W, 5-3	Georgia	Nickerson	Westphal	17,135	
6/20/06	W, 8-1	Miami	Stutes	Gutierrez	26,241	
6/21/06	W, 5-0	Rice	Turpen	Crow	30,335	
6/22/06	W, 2-0	Rice	Nickerson	Degerman	19,161	
6/24/06	L, 3-4	North Carolina	Hovis	Paterson	26,808	
6/25/06	W, 11-7	North Carolina	Gunderson	Danford	25,046	
6/26/06	W, 3-2	North Carolina	Buck	Bard	18,565	
All-CWS Team: Jonah Nickerson (Most Outstanding Player), RHP; Bill						
Rowe, 1B; S	Shea McFee	ly, 3B; Cole Gilles	pie, OF; Keviı	n Gundersor	ı, LHP	

	2007				
Charlottesville Regional • Charlottesville, Va.					
Date	Result	Opponent	WP	LP	

Date	Result	Opponent	WP	LP	Att.	
6/1/07	W, 5-1	Rutgers	Paterson	Healing	2,097	
6/2/07	L, 4-7	Virginia	Lambert	Kunz	3,212	
6/4/07	W, 5-2	Rutgers	Reyes	Giannini	1,984	
6/4/07	W, 5-3	Virginia	Paterson	Schwimer	3,212	
6/5/07	W, 7-3	Virginia	Kunz	Lambert	2,389	
All-Regional Team: Joe Paterson (Most Outstanding Player), LHP;						

Jordan Lennerton, 1B; Joey Wong, 2B; Darwin Barney, SS; Lonnie Lechelt, 3B; Chris Hopkins, OF

Corvallis Super Regional • Corvallis, Ore.

Date	Result	Opponent	WP	LP	Att.
6/10/07	W, 1-0	Michigan	Paterson	Putnam	3,284
6/11/07	W, 8-2	Michigan	Stutes	Wilson	3,178

College World Series • Omaha, Neb.

Date	Result	Opponent	WP	LP	Att.
6/16/07	W, 3-2	CS-Fullerton	Reyes	Roemer	26,559
6/18/07	W, 12-6	Arizona State	Stutes	Flores	21,692
6/20/07	W, 7-1	UC-Irvine	Turpen	Bergman	29,921
6/23/07	W, 11-4	North Carolina	Reyes	White	26,887
6/24/07	W, 9-3	North Carolina	Stutes	Putkonen	25,012
	Toom lorge	Dovog (Most Ou	totonding DI	avor) DUDI	Dorwin

All-CWS Team: Jorge Reyes (Most Outstanding Player), RHP; Darwin Barney, SS; Mitch Canham, C; Mike Lissman, DH; Scott Santschi, OF; Joey Wong, 2B

2009 Fort Worth Regional • Fort Worth, Texas Date Result Opponent WP LP

Date	Result	Opponent	WP	LP	Att.
5/29/09	W, 9-8	Texas A&M	Gaviglio	Raley	2,822
5/30/09	L, 1-13	TCU	Winkler	Waldron	3,269
5/31/09	W, 13-5	Texas A&M	Reyes	Ehlert	2,496
5/31/09	L, 4-5	TCU	Marshall	Rhoderick	3,191
All-Regional Team: Koa Kahalehoe, OF: Rvan Ortiz, C: Jorge Reves, RHP:					

All-Regional Team: Koa Kahalehoe, OF; Ryan Ortiz, C; Jorge Reyes, RHP; John Tommasini, 2B

POSTSEASON RESULTS

Gainesville Regional • Gainesville, Fla.						
Date	Result	Opponent	WP	LP	Att.	
6/4/10	W, 6-4	Florida Atlantic	Peavey	Gipson	1,117	
6/5/10	L, 2-10	Florida	Panteliod	is Gaviglio	2,991	
6/6/10	L, 7-11	Florida Atlantic	Adams	Waldron	1,340	
All-Regional Team: Adalberto Santos, OF						

2011

Corvallis Regional • Corvallis, Ore.

Date	Result	Opponent	WP	LP	Att.
6/3/11	W, 7-4	UALR	Schultz	Graziano	2,858
6/4/11	W, 5-1	Creighton	Gaviglio	Blach	3,103
6/5/11	W, 6-4	Georgia	Duke	Swegman	3,032
All-Regional Team: Sam Gaviglio (Most Outstanding Player) RHP					

All-Regional Team: Sam Gaviglio (Most Outstanding Player), RHP; Andrew Susac, C; Parker Berberet, 1B; Carter Bell, 3B; Ryan Barnes, OF; Brian Stamps, OF; Garrett Nash, OF

Nashville Super Regional • Nashville, Tenn.

Date	Result	Opponent	WP	LP	Att.
6/10/11	L, 1-11	Vanderbilt	Gray	Gaviglio	3,349
6/11/11	L, 3-9	Vanderbilt	Clinard	Schultz	3,387

2012 Baton Rouge Regional • Baton Rouge, La.

Date	Result	Opponent	WP	ĹP	Att.
6/1/12	W, 2-1	Belmont	Bryant	Brookshire	10,041
6/2/12	L, 1-7	LSU	Gausman	Child	11,535
6/3/12	W, 11-2	LaMonroe	Wetzler	Aulds	10,369
6/3/12	L, 5-6	LSU	Cotton	Davis	11,036
All-Regional Team: John Tommasini, 2B; Michael Conforto, OF; Ryan					

Barnes, OF; Joey Matthews, OF; Danny Hayes, DH

2013

Corvallis	Regional		Corvallis, Ore.
-----------	----------	--	-----------------

Date	Result	Opponent	WP	LP	Att.
5/31/13	W, 5-4	UTSA	Engelbrekt	Sims	3,222
6/1/13	W, 3-2	UC Santa Barbara	Moore	Mahle	3,535
6/2/13	W, 6-1	Texas A&M	Wetzler	Jester	3,362
All-Regional Team: Dylan Davis (Most Outstanding Player), OF; Jake					

Rodriguez, C; Andy Peterson, 2B; Ryan Barnes, DH; Andrew Moore, RHP; Ben Wetzler, LHP

Corvallis Super Regional • Corvallis, Ore.

Date	Result	Opponent	WP	LP	Att.
6/8/13	L, 2-6	Kansas State	Matthys	Fry	3,574
6/9/13	W, 12-4	Kansas State	Moore	McFadden	3,602
6/10/13	W, 4-3	Kansas State	Wetzler	Matthys	3,564

College World Series • Omaha, Neb.

Date	Result	Opponent	WP	LP	Att.
6/15/13	L, 4-5	Mississippi St.	Mitchell	Boyd	24,473
6/17/13	W, 11-4	Louisville	Wetzler	Thompson	18,980
6/19/13	W, 1-0	Indiana	Boyd	Slegers	26,035
6/21/13	L, 1-4	Mississippi St.	Graveman	Moore	18,868
All Olive Teams Michael Carteria OF					

All-CWS Team: Michael Conforto, OF

2014

2011					
Corvallis Regional • Corvallis, Ore.					
Date	Result	Opponent	WP	LP	Att.
5/30/14	W, 2-1	N. Dakota St.	Moore	Ernst	3,408
5/31/14	L, 2-14	UC Irvine	Surrey	Fry	3,422
6/1/14	W, 6-1	UNLV	Wetzler	Oakley	3,372
6/1/14	W, 4-0	UC Irvine	Schultz	Brock	3,386
6/2/14	L, 2-4	UC Irvine	Manarino	Thompson	3,435
All-Regional Team: Logan Ice, C; Jeff Hendrix, OF; Kavin Keyes, 1B; Scott					
Schultz, RHP					

Twitter.com/BeaverBaseball Instagram.com/BeaverBaseball Facebook.com/OregonStateBaseball

2015

Dallas Regional • Dallas, Texas

Date	Result	Opponent	WP	LP	Att.
5/29/15	W, 5-4	Texas	Church	Bellows	2,643
5/31/15	L, 1-5	VCU	Dwyer	Rasmussen	1,779
5/31/15	L, 1-7	Dallas Baptist	Stutzman	Eckert	2,297
All-Regional Team: Kyle Nobach, OF					

2017

Corvallis Regional • Corvallis, Ore.

Date	Result	Opponent	WP	LP	Att.
6/2/17	W, 8-2	Holy Cross	Thompson	King	3,508
6/3/17	W, 11-0	Yale	Heimlich	Brodkowitz	3,474
6/4/17	W, 8-1	Yale	Eisert	Espig	3,456
All-Regional Team: Steven Kwan (Most Outstanding Player) OF; Cadyn					

Grenier, SS; Michael Gretler, 3B; KJ Harrison, 1B; Luke Heimlich, LHP; Trevor Larnach, DH; Adley Rutschman, C

All-Time Oregon State Postseason Honors

All-Regional Team (49)

-	jional Team (49)	_	
Year	Player	Pos.	Location
1986	Dave Brundage	OF	Stillwater, Okla.
2005	Mitch Canham	С	Corvallis
2005	Jacoby Ellsbury	OF	Corvallis
2005	Cole Gillespie	OF	Corvallis
2005	Tyler Graham	OF	Corvallis
2005	Andy Jenkins	1B	Corvallis
2005	Shea McFeely	3B	Corvallis
2005	Jonah Nickerson	RHP	Corvallis
2006	Darwin Barney	SS	Corvallis
2006	Cole Gillespie	OF	Corvallis
2006	Tyler Graham	OF	Corvallis
2006	Chis Kunda	2B	Corvallis
2006	Jonah Nickerson	RHP	Corvallis
2007	Darwin Barney	SS	Charlottesville, Va.
2007	Chris Hopkins	OF	Charlottesville, Va.
2007	Lonnie Lechelt	3B	Charlottesville, Va.
2007	Jordan Lennerton	1B	Charlottesville, Va.
2007	Joe Paterson	LHP	Charlottesville, Va.
2007	Joey Wong	2B	Charlottesville, Va.
2009	Koa Kahalehoe	OF	Fort Worth, Texas
2009	Ryan Ortiz	С	Fort Worth, Texas
2009	Jorge Reyes	RHP	Fort Worth, Texas
2009	John Tommasini	2B	Fort Worth, Texas
2010	Adalberto Santos	OF	Gainesville, Fla.
2011	Ryan Barnes	OF	Corvallis
2011	Carter Bell	3B	Corvallis
2011	Parker Berberet	1B	Corvallis
2011	Sam Gaviglio	RHP	Corvallis
2011	Garrett Nash	OF	Corvallis
2011	Brian Stamps	OF	Corvallis
2011	Andrew Susac	С	Corvallis
2012	John Tommasini	2B	Baton Rouge
2012	Michael Conforto	OF	Baton Rouge
2012	Ryan Barnes	OF	Baton Rouge
2012	Joey Matthews	OF	Baton Rouge
2012	Danny Hayes	DH	Baton Rouge
2013	Jake Rodriguez	С	Corvallis
2013	Andy Peterson	2B	Corvallis
2013	Dylan Davis	OF	Corvallis
2013	Ryan Barnes	DH	Corvallis
2013	Andrew Moore	RHP	Corvallis
2013	Ben Wetzler	LHP	Corvallis
2014	Logan Ice	С	Corvallis
2014	Kavin Keyes	1B	Corvallis
2014	Jeff Hendrix	OF	Corvallis
2014	Scott Schultz	RHP	Corvallis
2015	Kyle Nobach	OF	Dallas
2017	Cadyn Grenier	SS	Corvallis
2017	Michael Gretler	3B	Corvallis
2017	KJ Harrison	1B	Corvallis
2017	Luke Heimlich	LHP	Corvallis
2017	Steven Kwan	OF	Corvallis
2017	Trevor Larnach	DH	Corvallis
2017	Adley Rutschman	С	Corvallis

2017 OREGON STATE BASEBALL POSTSEASON HONORS

All-College World Series Team (12)				
Year	Player	Pos.	Location (Omaha)	
2006	Cole Gillespie	OF	Rosenblatt	
2006	Kevin Gunderson	LHP	Rosenblatt	
2006	Shea McFeely	3B	Rosenblatt	
2006	Jonah Nickerson	RHP	Rosenblatt	
2006	Bill Rowe	1B	Rosenblatt	
2007	Darwin Barney	SS	Rosenblatt	
2007	Mitch Canham	С	Rosenblatt	
2007	Mike Lissman	OF	Rosenblatt	
2007	Jorge Reyes	RHP	Rosenblatt	
2007	Scott Santschi	OF	Rosenblatt	
2007	Joey Wong	2B	Rosenblatt	
2013	Michael Conforto	OF	TD Ameritrade Park	

Most Outstanding Players (8)

Player	Pos.	Location		
Mitch Canham	С	Corvallis Regional		
Chris Kunda	2B	Corvallis Regional		
Jonah Nickerson	RHP	Omaha CWS		
Joe Paterson	LHP	Charlottesville Regional		
Jorge Reyes	RHP	Omaha CWS		
Sam Gaviglio	RHP	Corvallis Regional		
Dylan Davis	OF	Corvallis Regional		
Steven Kwan	OF	Corvallis Regional		
	Mitch Canham Chris Kunda Jonah Nickerson Joe Paterson Jorge Reyes Sam Gaviglio Dylan Davis	Mitch CanhamCChris Kunda2BJonah NickersonRHPJoe PatersonLHPJorge ReyesRHPSam GaviglioRHPDylan DavisOF		

POSTSEASON SUPERLATIVES

Career Leaders

Minimum 25 at bats,	10 Innings Pitched
---------------------	--------------------

Offense	· _
Batting Average	.459, Andy Jenkins (2005)
Games Played	33, Darwin Barney (2005-07)
	33, Mitch Canham (2005-07)
Games Started	33, Darwin Barney (2005-07)
At Bats	135, Darwin Barney (2005-07)
Runs Scored	33, Darwin Barney (2005-07)
Hits	40, Darwin Barney (2005-07)
Runs Batted In	26, Mitch Canham (2005-07)
Doubles	9, Michael Conforto (2012-14)
Triples	2, Andy Jenkins (2005)
	2, John Wallace (2005-06)
	2, Cole Gillespie (2005-06)
Home Runs	4, Jordan Lennerton (2007)
Walks	19, Darwin Barney (2005-07)
Strikeouts	28, Mitch Canham (2005-07)
Stolen Bases	8, Tyler Graham (2005-06)
Pitching	
Earned Run Average	1.21, Joe Paterson (2006-07)
Wins	5, Jonah Nickerson (2005-06)
	5, Mike Stutes (2006-07)
	5, Ben Wetzler (2011-14)
Winning Percentage	1.000, Mike Stutes (2006-07)
	1.000, Ben Wetzler (2011-14)
Saves	6, Kevin Gunderson (2005-06)
Games Pitched	16, Eddie Kunz (2006-07)
Games Started	8, Jonah Nickerson (2005-06)
	8, Mike Stutes (2006-07)
Innings Pitched	58.0, Jonah Nickerson (2005-06)
Hits Allowed	49, Dallas Buck (2005-06)
Runs Allowed	26, Dallas Buck (2005-06)
Earned Runs Allowed	23, Dallas Buck (2005-06)
	23, Mike Stutes (2006-07)
Walks Allowed	24, Dallas Buck (2005-06)
Strikeouts	52, Jonah Nickerson (2005-06)

Individual Postseason Leaders

Minimum 15 at bats, 5 Innings Pitched

10111111	iann io at sate, o nningo i nonoa
Offense	
Batting Average	.529 (9-17), Koa Kahalehoe (2009)
	.529 (9-17), Kavin Keyes (2014)
Games Played	13, seven players (2006)
Games Started	13, seven players (2006)
At Bats	54, Darwin Barney (2006)
Runs Scored	15, Bill Rowe (2006)
Hits	20, Tyler Graham (2006)
Runs Batted In	18, Bill Rowe (2006)
Doubles	6, Michael Conforto (2013)
Triples	2, three times (2005, 2006, 2007)
Home Runs	4, Jordan Lennerton (2007)
Walks	10, Mike Lissman (2007)
Strikeouts	17, Lonnie Lechelt (2007)
Stolen Bases	6, Tyler Graham (2006)
Pitching	
Earned Run Averag	e 0.00, 4 times
Wins	4, Jonah Nickerson (2006)
Saves	5, Kevin Gunderson (2006)
Games Pitched	9, Joe Paterson (2007)
Games Started	5, Mike Stutes (2007), Jonah Nickerson (2006)
Innings Pitched	36.2, Jonah Nickerson (2006)
Hits Allowed	31, Dallas Buck (2006)
Runs Allowed	16, Dallas Buck (2006)
Earned Runs Allowe	ed 16, Dallas Buck (2006)
Walks Allowed	17, Mike Stutes (2007)
Strikeouts	34, Jonah Nickerson (2006)

Team Game Superlatives

46, vs. Virginia (6/2/07)
19, vs. St. John's (6/5/05)
22, vs. St. John's (6/5/05)
19, vs. St. John's (6/5/05)
5, vs. Kansas (6/3/06)
2, vs. Miami (6/17/06)
3, vs. USC (6/12/05)
33, vs. St. John's (6/5/05)
10, vs. Michigan (6/11/07)
14, vs. LSU (6/3/12)
4, two times, last vs. Michigan (6/11/07)
13.0, vs. Virginia (6/2/07)
17, vs. Stanford (5/24/85)
17, vs. Stanford (5/24/85)
9, two times, last vs. Miami (6/17/06)
15, vs. North Dakota State (5/30/14)
18, vs. Stanford (5/24/85)
39, vs. Virginia (6/2/07)
19, two times, last vs. TCU (5/30/09)
4, six times, last vs. LSU (6/3/12)
2, four times, last vs. Virginia (6/2/07)
3, vs. TCU (5/30/09)

Individual Game Superlatives

off----

Offense		
At Bats	6, 13 times	s, last by Ryan Ortiz vs. Texas A&M (5/31/09)
Runs Scored		4, Bill Rowe vs. Stanford (6/11/06)
Hits 5, three	e times, last	t vs. Koa Kahalehoe vs. Texas A&M (5/31/09)
Runs Batted	In	6, Bill Rowe vs. Hawai'i (6/4/06)
Doubles	3, two time	es, last by Cole Gillespie vs. Kansas (6/3/06)
Triples		1, 18 times
<u>Home Runs</u>	2, three tin	nes, last by Chris Kunda vs. Kansas (6/3/06)
Total Bases		11, Andy Jenkins vs. USC (6/13/05)
Walks		2, 44 times
Strikeouts		3, 12 times
<u>Stolen Bases</u>	3 2, 2 times	s, last by A. Santos vs. Texas A&M (5/29/09)
Pitching		
Innings Pitch	ied	9.0, 11 times
		last by Scott Schultz vs. UC Irvine (6/1/14)
Runs Allowed	1	10, Sam Gaviglio vs. Vanderbilt (6/10/11)
Earned Runs	Allowed	10, Sam Gaviglio vs. Vanderbilt (6/10/11)
Walks Allowe	d	7, two times
	las	st by Dave Brundage vs. Arkansas (5/22/86)
Strikeouts	14, And	rew Moore vs. North Dakota State (5/30/14)
Hits Allowed		10, two times,
	<u> </u>	ast by Jorge Reyes vs. Texas A&M (5/31/09)

Complete Games By Oregon State Pitchers

00111010	
6/1/14	Scott Schultz vs. UC Irvine (Win)
6/1/14	Ben Wetzler vs. UNLV (Win)
6/19/13	Matt Boyd vs. Indiana (Win)
6/2/13	Ben Wetzler vs. Texas A&M (win)
6/4/11	Sam Gaviglio vs. Creighton (win)
5/31/09	Jorge Reyes vs. Texas A&M (win)
6/4/05	Jonah Nickerson vs. St. John's (win)
5/24/86	Bryce Hulstrom vs. Arkansas (win)
5/22/86	Dave Brundage vs. Arkansas (loss)
5/25/85	Dave Brundage vs. Pepperdine (loss)
5/28/83	Scott Anderson vs. UC Santa Barbara (loss)

* Statistical records date back to 1983 postseason